

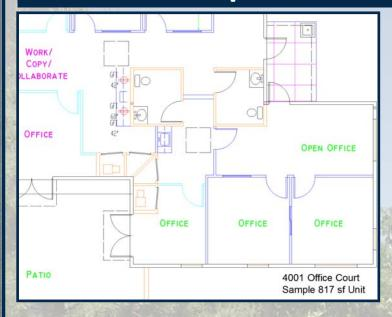
1st Class Office Condominiums for Sale

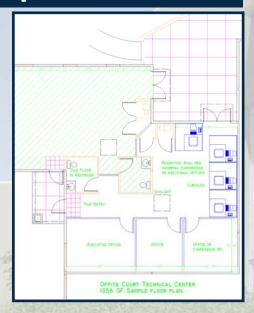
817 to 7,500 square feet Starting at \$150 psf
Office · Medical · R & D · Light Industrial
Santa Fe's Growing South Side

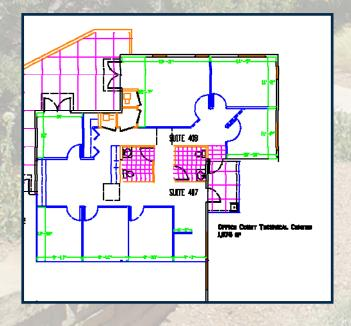


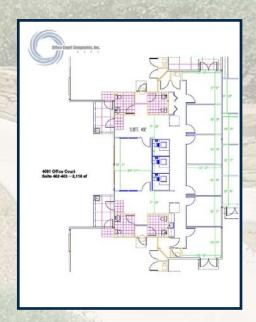


Multiple Floor Plan Options



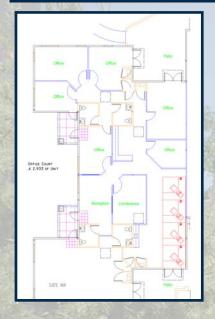


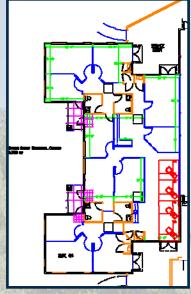







Multiple Floor Plan Options







- Highly Flexible Space Planning
- Outdoor Patios
- Multiple Connectivity Options Including Fiber
- Huge Operable Windows, 10' Ceilings, Skylights
- Lush Landscaping
- Great Parking
- Close to Great Restaurants, Hotels, Public
 Transportation, I-25 & The Santa Fe Bypass
- Close to Proposed Presbyterian Hospital



OFFICE COURT









