

SPECTRA SPECTRA

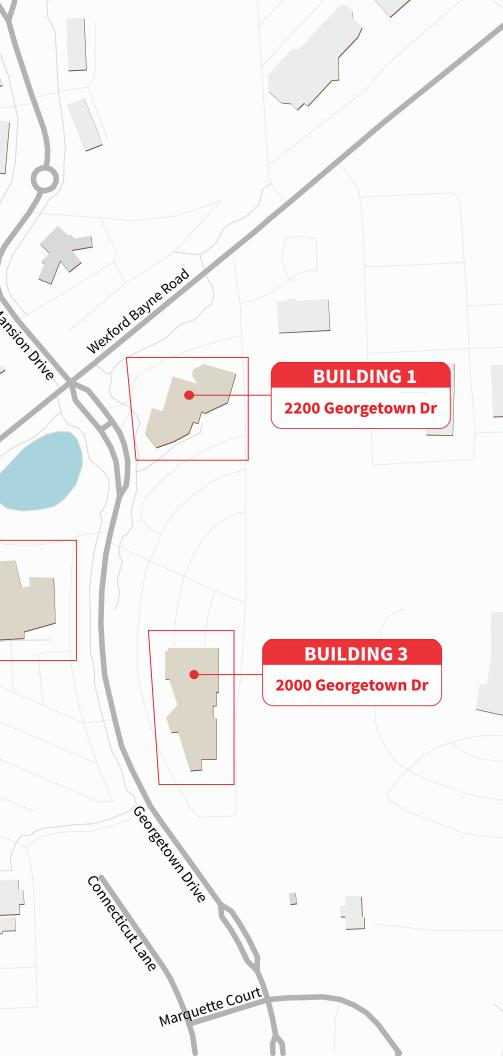


### Waterfront Corporate Park

Now Leasing | 3-Building Campus

## **Property Highlights** 1,944-16,500 SF available $\uparrow$ 285 free surface spaces are available; Ratio of 3.44/1,000 SF Building offers outdoor balconies 2 Daycare facility located inside office park Experienced on-site management Professionally landscaped, park-like setting including a lake and putting green Located conveniently at the intersection of I-79 and (0) Route 910

# BUILDING 2 2100 Georgetown Dr











## Building 1 | 2200 Georgetown Dr



17,282 SF Total SF

























Jason Stewart Jason.stewart@am.jll.com +1 412-208-1402 Jeff Adams Jeff.adams@am.jll.com +1 412-208-1404

Lic. Real Estate Broker © 2020 Jones Lang LaSalle IP, Inc. All rights reserved. All information contained herein is from sources deemed reliable; however, no representation or warranty is made to the accuracy thereof.