





BETHLEHEM, PA





BETHLEHEM, PA

JOIN THESE TENTANTS

18.029sf FREESTANDING BUILDING AVAILABLE FOR SUBLEASE

CONTACT

SCOTT WEISS sweiss@MSCretail.com 215.883.7396

JASON BOCK jbock@MSCretail.com 215.883.7403

MICHAEL SALOVE msalove@MSCretail.com 310.321.4123





PROPERTY DETAILS

- Well positioned along Stefko Blvd next to a recently constructed Wawa with gas
- Opportunity to lease a freestanding building in north Bethlehem just across the river from the Sands Bethlehem Casino (302 Hotel Rooms, 139,000 SF Game Space)
- Close proximity to Moravian College (1,645 Students), Lehigh University (7,119 Students), and Liberty High School (2,749 Students)
- Population over 157,000 with Household incomes over \$73,000 and over 87,000 employees all within 5 miles

DEMOGRAPHICS

- -**EST. POPULATION** 1 mi 18,643 | 3 mi 95,706 | 5 mi 157,608
- ☆ **EST. TOTAL EMPLOYEES** 1 mi 7,894 | 3 mi 51,137 | 5 mi 87,853
- **EST. AVG HH INCOME** 1 mi \$53,725 | 3 mi \$66,211 | 5 mi \$73,470



The information contained herein has been obtained from sources deemed reliable. MSC Retail cannot verify it and makes no guarantee, warranty or representation about its accuracy Any projections, opinions, assumptions or estimates provided by MSC Retail are for discussion purposes only and do not represent the current or future performance of a property, location or market

BETHLEHEM, PA

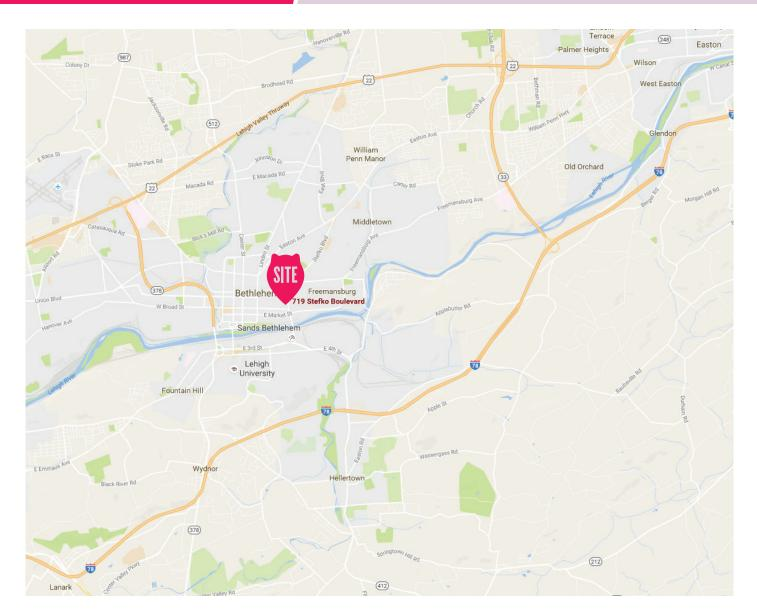
18,029sf FREESTANDING BUILDING AVAILABLE FOR SUBLEASE

CONTACT

SCOTT WEISS sweiss@MSCretail.com 215.883.7396

JASON BOCK

jbock@MSCretail.com 215.883.7403 MICHAEL SALOVE msalove@MSCretail.com 310.321.4123





The information contained herein has been obtained from sources deemed reliable. MSC Retail cannot verify it and makes no guarantee, warranty or representation about its accuracy. Any projections, opinions, assumptions or estimates provided by MSC Retail are for discussion purposes only and do not represent the current or future performance of a property, location or market.

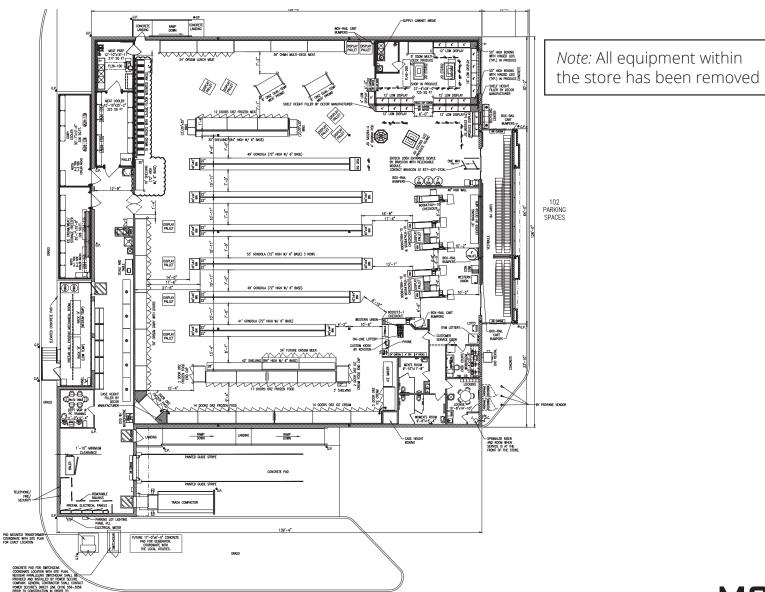
BETHLEHEM, PA

FLOOR PLAN

CONTACT

SCOTT WEISS

sweiss@MSCretail.com 215.883.7396 JASON BOCK jbock@MSCretail.com 215.883.7403 MICHAEL SALOVE msalove@MSCretail.com 310.321.4123





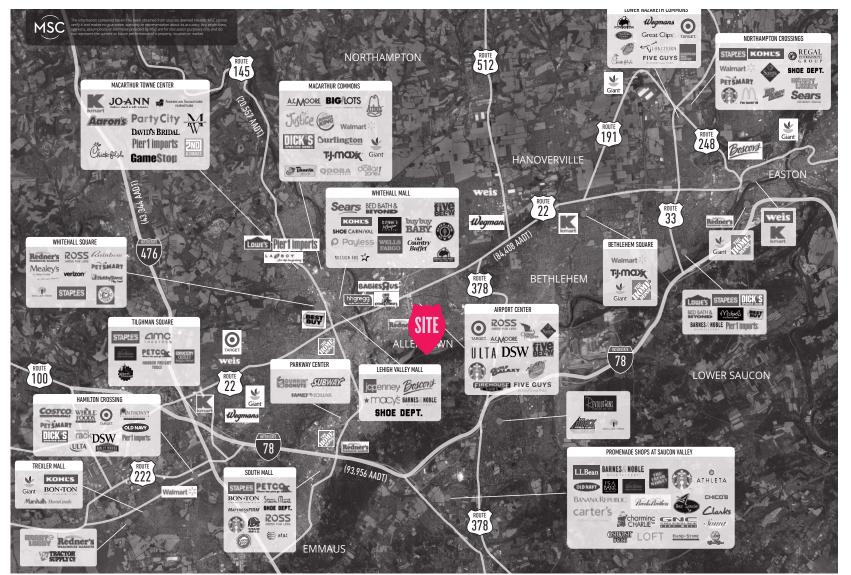
The information contained herein has been obtained from sources deemed reliable. MSC Retail cannot verify it and makes no guarantee, warranty or representation about its accuracy. Any projections, opinions, assumptions or estimates provided by MSC Retail are for discussion purposes only and do not represent the current or future performance of a property, location or market.

BETHLEHEM, PA

AERIAL

CONTACT

SCOTT WEISS sweiss@MSCretail.com 215.883.7396 JASON BOCK jbock@MSCretail.com 215.883.7403 MICHAEL SALOVE msalove@MSCretail.com 310.321.4123





The information contained herein has been obtained from sources deemed reliable. MSC Retail cannot verify it and makes no guarantee, warranty or representation about its accuracy. Any projections, opinions, assumptions or estimates provided by MSC Retail are for discussion purposes only and do not represent the current or future performance of a property, location or market.