Baby Steps Family Child Care

9642 Dewey Dr, Garden Grove CA 92841

OFFERING MEMORANDUM



Baby Steps Family Child Care

CONTENTS

01 Business Summary Investment Highlights Locator Map Regional Map Aerial Map Property Images

02 Demographics Demographics

Exclusively Marketed by:


Ramon Cardenas

Senior Vice President (562) 746-6674 ramon@cardenasgp.com Lic: 01756954 Chris Arias Realtor (562) 966-2400 csozap@icloud.com





We obtained the following information above from sources we believe to be reliable. However, we have not verified its accuracy and make no guarantee, warranty or representation about it. It is submitted subject to the possibility of errors, omissions, change of price, rental or other conditions, prior sale, lease or financing, or withdrawal without notice. We include projections, opinions, assumptions or estimates for example only, and they may not represent the current or future performance of the property. You and your tax and legal advisors should conduct your own investigation of the property and transaction.



01

Business Summary

Investment Highlights Locator Map Regional Map Aerial Map Property Images

Investment Highlights

BUSINESS NAME	Baby Steps Family Child Care
OFFERING PRICE	\$1,600,000
Year Built	1957
Real Estate Included	Yes
Number of Employees	4
Web Site	http://babystepsfamilychildcare.com/
HOURS OF OPERATION	24/7
BUILDING SIZE	2,632 sf
LOT SIZE	7,310 sf
ZONING	SFR

Baby Steps Family Child Care

Business + Real Estate Opportunity

• Unique opportunity to purchase an established turn-key child care facility with over 20 years of amazing reputation in the community and real estate property in a very desirable area of Orange County. The business is usually fully enrolled and has a waiting list, and with close proximity to Disneyland convention center, there's opportunity to add more revenue sources. Owner is willing to help with the transition.

Business Mission

 Our mission is to support families by enriching children's lives while in our care.

Services

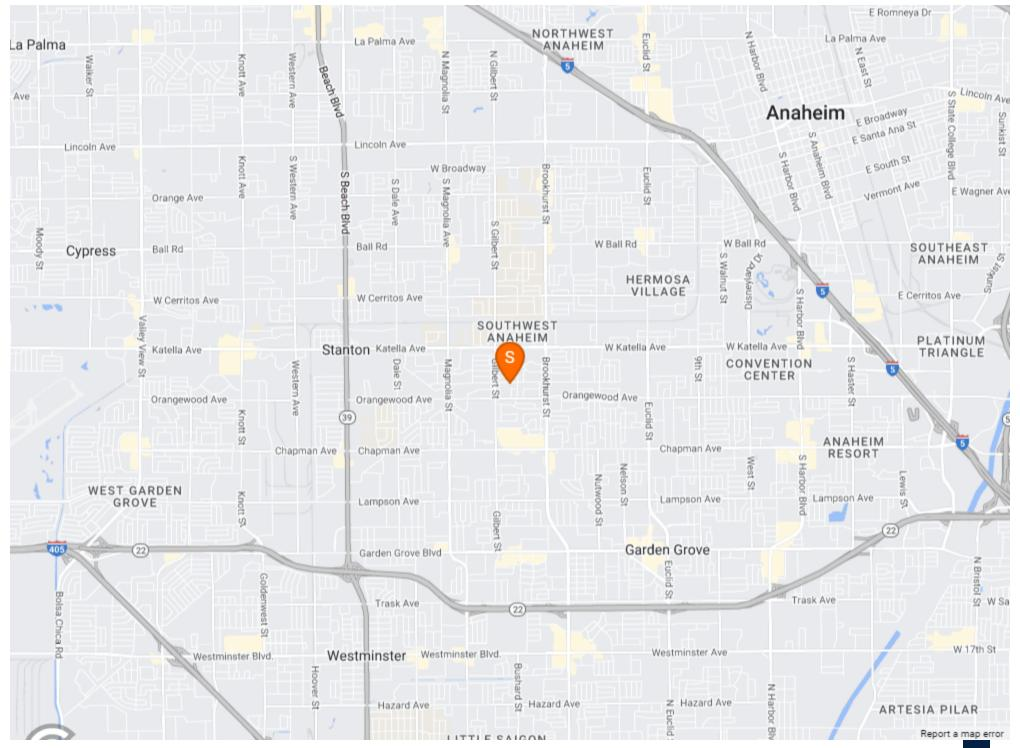
• The facility provides care for infants, toddlers, preschoolers, and school aged children.

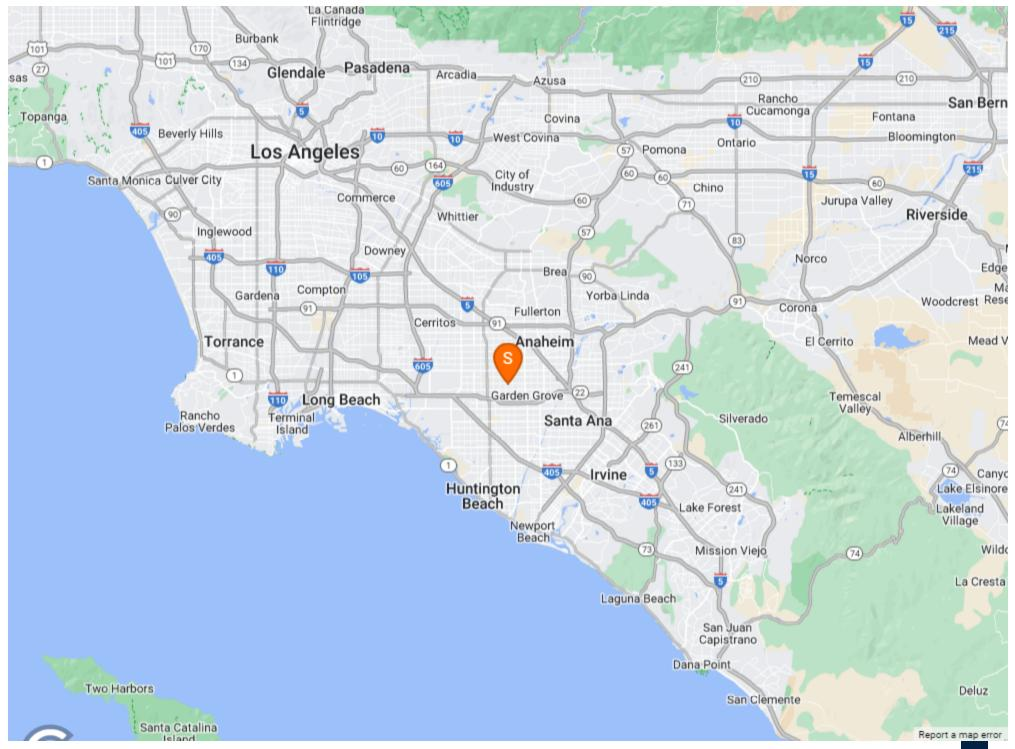
Hours of Operation

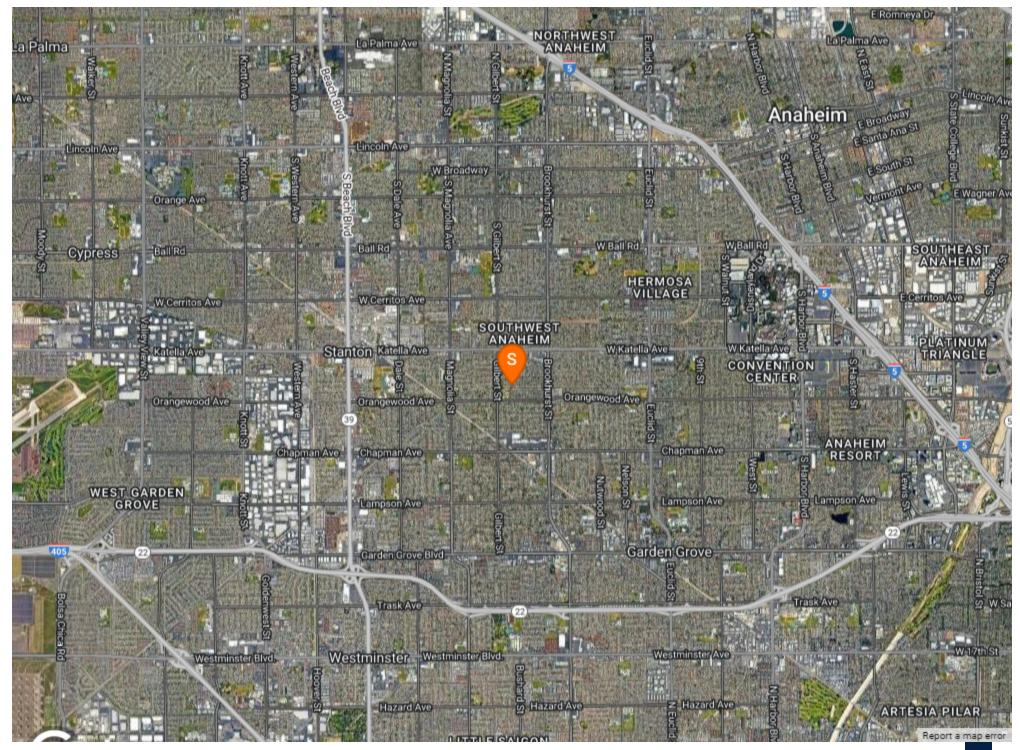
 The business is currently fully staffed by exceptional and caring employees providing care 24 hours a day, 7 days a week, which only a few child care facilities can offer in the area.

Real Estate

• The house features 4 bedrooms, 3 bathrooms, a large Living room, large garage, basement, and separate entrance.

























GARDEN-GROVE, C/ EST. 1956

ð

02

Demographics

Demographics

POPULATION	1 MILE	3 MILE	5 MILE
2000 Population	28,348	268,714	735,946
2010 Population	29,947	279,611	754,166
2021 Population	30,801	287,999	787,093
2026 Population	31,085	291,002	801,214
2021 African American	476	6,982	17,989
2021 American Indian	227	1,953	5,599
2021 Asian	9,819	99,920	242,402
2021 Hispanic	13,543	120,658	360,319
2021 Other Race	6,510	58,279	168,774
2021 White	12,268	106,856	313,436
2021 Multiracial	1,287	12,136	34,652
2021-2026: Population: Growth Rate	0.90 %	1.05 %	1.80 %
2021 HOUSEHOLD INCOME	1 MILE	3 MILE	5 MILE
less than \$15,000	669	6,957	18,548
\$15,000-\$24,999	493	6,003	15,590
\$25,000-\$34,999	553	6,242	16,545
\$35,000-\$49,999	867	9,163	24,384
\$50,000-\$74,999	1,416	13,449	37,241
\$75,000-\$99,999	874	10,579	28,239
\$100,000-\$149,999	1,528	14,769	40,756
		0.444	18,077
\$150,000-\$199,999	734	6,411	10,011
\$150,000-\$199,999 \$200,000 or greater	734 583	5,016	15,777
\$200,000 or greater	583	5,016	15,777

HOUSEHOLDS	1 MILE	3 MILE	5 MILE
2000 Total Housing	7,959	79,837	212,064
2010 Total Households	7,747	78,142	208,936
2021 Total Households	7,718	78,592	215,162
2026 Total Households	7,733	78,990	218,501
2021 Average Household Size	3.93	3.61	3.60
2000 Owner Occupied Housing	5,310	40,779	109,652
2000 Renter Occupied Housing	2,518	37,302	97,622
2021 Owner Occupied Housing	4,839	37,950	103,678
2021 Renter Occupied Housing	2,879	40,643	111,485
2021 Vacant Housing	373	4,387	12,028
2021 Total Housing	8,091	82,979	227,190
2026 Owner Occupied Housing	4,880	38,440	105,169
2026 Renter Occupied Housing	2,853	40,550	113,333
2026 Vacant Housing	405	4,612	12,147
2026 Total Housing	8,138	83,602	230,648
2021-2026: Households: Growth Rate	0.20 %	0.50 %	1.55 %



1 MILE	3 MILE	5 MILE	2026 POPULATION BY AGE	1 MILE	3 MILE	5 MILE
2,361	22,292	62,663	2026 Population Age 30-34	2,336	21,895	62,790
2,214	20,647	56,549	2026 Population Age 35-39	2,403	22,606	62,859
1,834	18,053	48,761	2026 Population Age 40-44	2,217	20,299	55,787
1,939	18,420	49,134	2026 Population Age 45-49	1,830	17,516	47,587
2,051	17,943	48,211	2026 Population Age 50-54	1,901	17,702	47,278
1,929	16,951	45,739	2026 Population Age 55-59	1,988	17,215	46,238
1,773	15,481	41,788	2026 Population Age 60-64	1,786	15,498	42,246
1,393	12,682	33,373	2026 Population Age 65-69	1,567	13,937	37,744
1,043	10,026	26,619	2026 Population Age 70-74	1,213	11,088	29,579
749	7,127	19,000	2026 Population Age 75-79	879	8,600	22,971
473	4,618	12,433	2026 Population Age 80-84	574	5,476	14,647
512	4,948	12,670	2026 Population Age 85+	542	5,317	13,944
23,564	219,304	599,404	2026 Population Age 18+	24,076	224,273	617,844
36	36	35	2026 Median Age	38	37	37
1 MILE	3 MILE	5 MILE	2026 INCOME BY AGE	1 MILE	3 MILE	5 MILE
\$64,683	\$71,073	\$73,661	Median Household Income 25-34	\$71,441	\$80,421	\$81,999
\$85,501	\$86,395	\$88,886	Average Household Income 25-34	\$94,638	\$97,487	\$100,589
\$90,007	\$82,322	\$83,228	Median Household Income 35-44	\$104,536	\$96,904	\$97,803
\$105,587	\$98,507	\$100,977	Average Household Income 35-44	\$122,300	\$114,214	\$117,182
\$100,797	\$87,204	\$88,712	Median Household Income 45-54	\$112,183	\$98,766	\$100,272
\$112,136	\$103,235	\$107,024	Average Household Income 45-54	\$130,120	\$117,503	\$121,185
\$78,954	\$76,701	\$78,498	Median Household Income 55-64	\$91,963	\$86,635	\$88,749
\$96,738	\$92,379	\$97,680	Average Household Income 55-64	\$111,337	\$106,414	\$111,647
\$57,039	\$53,717	\$56,596	Median Household Income 65-74	\$64,051	\$61,033	\$65,071
		* ***		* ~~~~	\$00.000	¢04.000
\$83,849	\$75,777	\$80,565	Average Household Income 65-74	\$98,917	\$89,629	\$94,932
	2,361 2,214 1,834 1,939 2,051 1,929 1,773 1,393 1,043 1,043 749 473 512 23,564 36 23,564 36 36 1 MILE \$64,683 \$85,501 \$90,007 \$105,587 \$100,797 \$112,136 \$78,954 \$96,738	2,36122,2922,21420,6471,83418,0531,93918,4202,05117,9431,92916,9511,77315,4811,39312,6821,04310,0267497,1274734,6185124,94823,564219,3043636B1 MILE3 MILE\$64,683\$71,073\$85,501\$86,395\$90,007\$82,322\$105,587\$98,507\$100,797\$87,204\$112,136\$103,235\$78,954\$76,701\$96,738\$92,379	2,36122,29262,6632,21420,64756,5491,83418,05348,7611,93918,42049,1342,05117,94348,2111,92916,95145,7391,77315,48141,7881,39312,68233,3731,04310,02626,6197497,12719,0004734,61812,4335124,94812,67023,564219,304599,4043636351 MILE3 MILE5 MILE\$64,683\$71,073\$73,661\$85,501\$86,395\$88,886\$90,007\$82,322\$83,228\$105,587\$98,507\$100,977\$100,797\$87,204\$88,712\$112,136\$103,235\$107,024\$78,954\$76,701\$78,498\$96,738\$92,379\$97,680	2,361 22,292 62,663 2026 Population Age 30-34 2,214 20,647 56,549 2026 Population Age 35-39 1,834 18,053 48,761 2026 Population Age 40-44 1,939 18,420 49,134 2026 Population Age 50-54 2,051 17,943 48,211 2026 Population Age 50-54 1,929 16,951 45,739 2026 Population Age 60-64 1,393 12,682 33,373 2026 Population Age 60-64 1,393 12,682 33,373 2026 Population Age 60-64 1,393 12,682 33,373 2026 Population Age 60-64 1,433 10,026 26,619 2026 Population Age 70-74 749 7,127 19,000 2026 Population Age 80-84 212 4,948 12,670 2026 Population Age 85+ 23,564 219,304 599,404 2026 Population Age 85+ 23,564 219,304 599,404 2026 Population Age 85+ 2026 INCOME BY AGE Median Household Income 25-34 Average Household Income 25-34 \$85,501 \$86,395 \$88,886 Average Household Income 35-44	2,361 22,292 62,663 2026 Population Age 30-34 2,336 2,214 20,647 56,549 2026 Population Age 35-39 2,403 1,834 18,053 48,761 2026 Population Age 40-44 2,217 1,939 18,420 49,134 2026 Population Age 50-54 1,901 1,929 16,951 45,739 2026 Population Age 60-64 1,786 1,333 12,682 33,373 2026 Population Age 60-64 1,786 1,043 10,026 26,619 2026 Population Age 87-79 879 2473 4,618 12,433 2026 Population Age 85+ 542 23,564 219,304 599,404 2026 Population Age 18+ 24,076 36 36 36 36 36 36 590,007	2,361 22,292 62,663 2026 Population Age 30-34 2,336 21,895 2,214 20,647 56,549 2026 Population Age 35-39 2,403 22,606 1,834 18,053 48,761 2026 Population Age 40-44 2,217 20,299 1,939 18,420 49,134 2026 Population Age 45-49 1,830 17,516 2,051 17,943 48,211 2026 Population Age 55-59 1,988 17,215 1,773 15,481 41,788 2026 Population Age 60-64 1,786 15,498 1,393 12,682 33,373 2026 Population Age 65-69 1,567 13,937 1,043 10,026 26,619 2026 Population Age 75-79 879 8,600 473 4,618 12,433 2026 Population Age 85+ 542 5,317 23,564 219,304 599,404 2026 Population Age 85+ 542 5,317 23,564 219,304 599,404 2026 Median Age 38 37 1MILE 3 MILE 5 MILE <td< th=""></td<>

Baby Steps Family Child Care

CONFIDENTIALITY and DISCLAIMER

The information contained in the following offering memorandum is proprietary and strictly confidential. It is intended to be reviewed only by the party receiving it from KW Commercial and it should not be made available to any other person or entity without the written consent of KW Commercial.

By taking possession of and reviewing the information contained herein the recipient agrees to hold and treat all such information in the strictest confidence. The recipient further agrees that recipient will not photocopy or duplicate any part of the offering memorandum. If you have no interest in the subject property, please promptly return this offering memorandum to KW Commercial. This offering memorandum has been prepared to provide summary, unverified financial and physical information to prospective purchasers, and to establish only a preliminary level of interest in the subject property.

The information contained herein is not a substitute for a thorough due diligence investigation. KW Commercial has not made any investigation, and makes no warranty or representation with respect to the income or expenses for the subject property, the future projected financial performance of the property, the size and square footage of the property and improvements, the presence or absence of contaminating substances, PCBs or asbestos, the compliance with local, state and federal regulations, the physical condition of the improvements thereon, or financial condition or business prospects of any tenant, or any tenant's plans or intentions to continue its occupancy of the subject property.

The information contained in this offering memorandum has been obtained from sources we believe reliable; however, KW Commercial has not verified, and will not verify, any of the information contained herein, nor has KW Commercial conducted any investigation regarding these matters and makes no warranty or representation whatsoever regarding the accuracy or completeness of the information provided. All potential buyers must take appropriate measures to verify all of the information set forth herein. Prospective buyers shall be responsible for their costs and expenses of investigating the subject property.

Exclusively Marketed by:

Ramon Cardenas

Senior Vice President (562) 746-6674 ramon@cardenasgp.com Lic: 01756954 Chris Arias Realtor (562) 966-2400 csozap@icloud.com



