

For Lease



## **Leasing Details**







\$2.15 - \$2.30 PSF NNN

\$0.68 PSF

±1,200 SF

Lease Rate

**CAM Charges** 

Space Available

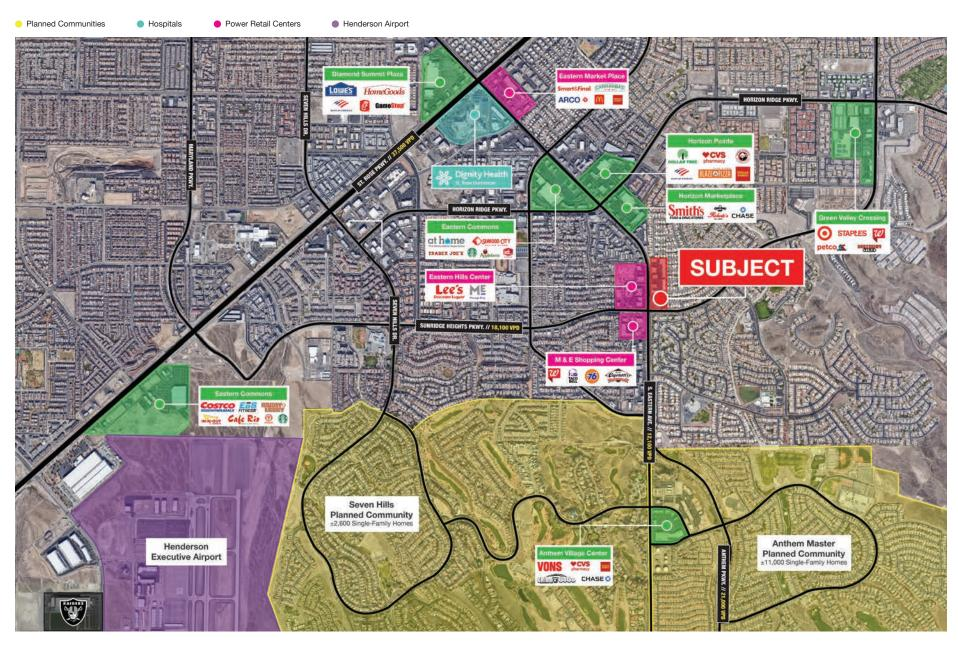
## Demographics

| Population                    | 1 mile    | 3 miles   | 5 miles   |
|-------------------------------|-----------|-----------|-----------|
| 2023 Population               | 20,256    | 122,091   | 307,442   |
|                               |           |           |           |
| Average Household Income      | 1 mile    | 3 miles   | 5 miles   |
| 2023 Average Household Income | \$134,352 | \$125,657 | \$119,828 |

## **Property Highlights**

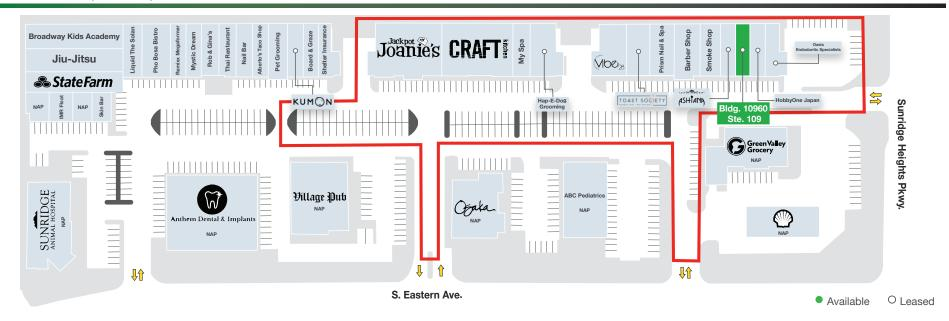
- Restaurant-Ready Suite: Equipped with essential sinks, ready for custom kitchen build-out
- Co-Tenants Include: Jackpot Joanie's, Craft Kitchen, Toast Society, Vibe 28
   Vibration Fitness, Oasis Endodontic Specialists, and Hap-E-Dog Grooming
- High Traffic Retail Center: Prominent business spot along Eastern Avenue (22,100 ADT)
- Situated in the heart of Henderson: Amidst Anthem, Seven Hills, and MacDonald Highlands
- Zoning: CN (Neighborhood Commercial), City of Henderson
- Growth-Oriented Retail Area: Designed for expansion in one of the nation's safest cities











| Suite #     | Tenant                       | SF    | Lease Rate          |
|-------------|------------------------------|-------|---------------------|
| 940-101     | Jackpot Joanies              | 4,000 |                     |
| 940-103-106 | Craft Kitchen Cafe & Bakery  | 5,600 |                     |
| 940-109     | My Spa Massage               | 1,200 |                     |
| 940-110     | Hap-E-Dog Grooming & Bakery  | 3,600 |                     |
| 960-101     | Vibe 28 Vibration Fitness    | 1,800 |                     |
| 960-103     | Toast Society Cafe           | 1,800 |                     |
| 960-104     | Prizm Nail & Spa             | 1,200 |                     |
| 960-105     | Eastern Ave Barber           | 1,200 |                     |
| 960-106     | Valley Smoke Shop            | 1,200 |                     |
| 960-107     | Shiana North India Cuisine   | 2,400 |                     |
| 960-109     | Available                    | 1,200 | \$2.15 - \$2.30 PSF |
| 960-110     | Hobby One Japan              | 1,200 |                     |
| 960-112     | Oasis Endodontic Specialists | 2,400 |                     |
|             |                              |       |                     |





## Suite 109





\$2.15 - \$2.30 PSF NNN

±1,200 SF

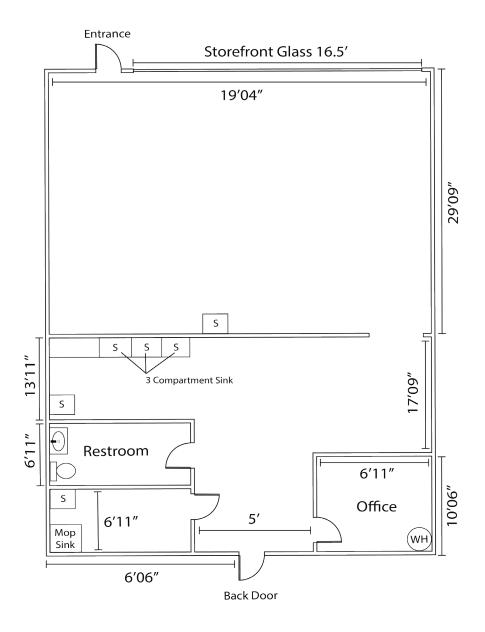
Monthly Lease Rate

Square Footage

Drawings and plans are not to scale. Any measurements are approximate and are for illustrative purposes only. There is no guarantee, warranty or representation as to the accuracy or completeness of any plans or designs.





















# Clark County Nevada

#### **Synopsis**

As of the 2010 census, the population was 1,951,269, with an estimated population of 2,265,461 in 2022. Most of the county population resides in the Las Vegas Census County Divisions across 435 square miles. It is by far the most populous county in Nevada, and the 11th most populous county in the United States. It covers 7% of the state's land area but holds 73% of the state's population, making Nevada one of the most centralized states in the United States.

With jurisdiction over the world-famous Las Vegas Strip and covering an area the size of New Jersey, Clark County is the nation's 11th-largest county. The County is a mix of urban and rural locales that offers the convenience of city living with access to some of the nation's best outdoor recreational areas just a short drive away.

Clark County employs more than 10,000 people over 38 departments. The County has an annual budget of \$8.1 billion, which surpasses that of the state government.

**Quick Facts** 



Size (Sq. Mi.)



**Population** 



Pop. Density (Per Sq. Mi.)

**Source:** www.clarkcountynv.gov, www.wikipedia.com

5960 South Jones Boulevard Las Vegas, Nevada 89118 T 702.388.1800 | F 702.388.1010 www.mdlgroup.com

#### **Market Overview**



### **Synopsis**

The City of Henderson is nestled among three of the most renowned man-made attractions – the neon of Vegas, the engineering marvel of the Hoover Dam and the tranquil beauty of Lake Mead. As a vibrant and inviting residential and business community, Henderson offers an abundance of cultural events, special attractions, miles of trails and open spaces, and outstanding recreational facilities, as well as renowned resorts, restaurants and shopping.

Discover a wealth of advantages in Henderson, beginning with a culture of opportunity fueling your succes with faster access. Lower cost. Higher skills. Greater quality.

Henderson is one of the fastest growing cities in Nevada, offering a nationally acclaimed quality of life, Henderson continually attracts young energetic talent to the region, while a robust training ecosystem develops and delivers workforce skills aligned to industry needs.

**Quick Facts** 







Source: www.wikipedia.com
Source: www.hendersonnow.com







Market Overview 9

## **Professional Sports**













#### **Synopsis**

The Las Vegas metropolitan area is home to many sports, most of which take place in the unincorporated communities around Las Vegas rather than in the city itself.

The Las Vegas Valley has three major league professional teams: the Vegas Golden Knights of the NHL, which began play in 2017 as the region's first major pro team, the Las Vegas Raiders of the NFL which began play in 2020, and the Las Vegas Aces of the WNBA, which began play in 2018.

Las Vegas is home to three minor league sports teams: the Las Vegas Aviators of Minor League Baseball, The Las Vegas Lights FC of the USL Championship, the league at the second of US men soccer league system, The Henderson Silver Knights of the American Hockey league of the NHL. The Las Vegas Lights are currently the only team playing in the city of Las Vegas, at the city-owned Cashman Field.

Source: www.wikipedia.com



Service you deserve. People you trust.

5960 South Jones Boulevard Las Vegas, Nevada 89118

T 702.388.1800 | F 702.388.1010 www.mdlgroup.com

## Nevada Tax Advantages

#### **Synopsis**

Nevada has always been a popular state for businesses. One of the main reasons for that are low-cost startup, regulatory, licensing and annual fees, taxes and tax structure, privacy of business owners, and competitive utility rates for commercial operations.

The Tax Climate Index comparison to neighboring states is significant: California ranks 48th, Arizona 19th, Idaho 15th, Oregon 24th and Utah 8th.

#### **Nevada Tax System:**

Nevada ranks as the 7th best state in the Tax Foundation's 2020 State Business Tax Climate Index, an independent ranking of states in five areas of taxation: corporate taxes; individual income taxes, sales taxes, unemployment insurance taxes, and taxes on property, including residential and commercial property.

Nevada takes it seriously with attracting new businesses because of taxes. There are plenty of taxes you must pay in other states, but not in Nevada. **Here are the main tax advantages:** 

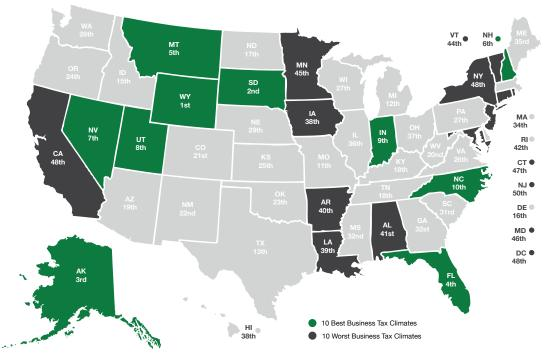
- No income tax
- No tax on pensions
- No tax on social security
- No tax on estate or inheritance
- Low property taxes
- No gross receipts tax
- No franchise tax
- No inventory tax
- No tax on issuance of corporate shares
- No tax on sale or transfer of shares

**Source:** Nevada Governor's Office of Economic Development; www.TaxFoundation.org





#### 2022 State Business Tax Climate Index





#### **Road Transportation**

Las Vegas and surrounding towns are less than one day's drive over arterial interstate highways to nearly 60 million consumers, as well as to the major U.S. deep water seaports serving the Pacific Rim.



#### **Rail Transportation**

Major Union Pacific and Southern Pacific rail connections in Las Vegas and Reno also, play an essential role in carrying the world's freight from the Pacific Coast to America's Heartland and beyond.



#### **Air Transportation**

Globally, Harry Reid International Airport in Las Vegas has been a Top 20 airport for more than five years, annually serving more than 40 million residents and handling more than 189 million pounds of cargo. Market Overview 11

## Southern Nevada Growth

200,000+

Number of jobs added between 2011 and 2019.

7,500+

Number of new businesses added between 2011 and 2019.

**85**%

Milestone graduation rate for Clark County school district in 2019.



#### **Education & Workforce Development**

Southern Nevada's post-secondary education and training institutions have significantly increased their offerings.

Notably, the **University of Nevada, Las Vegas (UNLV)** doubled its research and development (R&D) performance over the last decade and reached R1 status in 2018, the highest classification for research universities. Additionally, the newly formed UNLV School of Medicine started class in 2017.

**Nevada State College (NSC)** more than double its degree awards since 2011, with especially strong growth in awards to racial and ethnic minorities, and in health professions that support a key regional target industry.

**The College of Southern Nevada (CSN)** was named as a Leader College of Distinction by national non-profit network Achieving the Dream in 2019 for its work on improving student outcomes and reducing student achievement gaps.

#### **Innovation Ecosystem**

In 2016, Las Vegas established an Innovation District to spur smart-city technology infrastructure and launched the International Innovation Center @ Vegas (IIC@V) incubator to support development of high priority emerging technologies.

The Las Vegas-based Nevada Institute for Autonomous Systems was designated in 2013 as one of six official unmanned aircraft systems (UAS) test sites in the United States, and the UNLV Tech Park has quickly emerged as a hub for regional innovation.

In July 2019, Google broke ground on a \$600 million data center, and in October 2019 Switch announced a partnership with UNLV to support sports science R&D. Switch also expanded its footprint in Southern Nevada to 4.6M SF of data center space.

The Las Vegas Convention and Visitors Authority (LVCVA) partnered with the Boring Company to build a high-speed electric autonomous people mover for the Las Vegas Convention Center.

Source: Las Vegas Global Economic Alliance (LVGEA)





Transit from Las Vegas

| Destination        | <b>Est. Travel Time</b> | Distance (Mi) |
|--------------------|-------------------------|---------------|
| Los Angeles, CA    | 3 hrs, 55 min           | 265           |
| Phoenix, AZ        | 4 hrs, 40 min           | 300           |
| San Diego, CA      | 4 hrs, 45 min           | 327           |
| Salt Lake City, UT | 5 hrs, 50 min           | 424           |
| Reno, NV           | 6 hrs, 55 min           | 452           |
| San Francisco, CA  | 8 hrs, 15 min           | 565           |
| Boise, ID          | 9 hrs, 30 min           | 634           |
| Santa Fe, NM       | 9 hrs, 10 min           | 634           |
| Denver, CO         | 10 hrs, 45 min          | 752           |
| Cheyenne, WY       | 11 hrs, 50 min          | 837           |
| Helena, MT         | 12 hrs, 55 min          | 907           |
| Portland, OR       | 15 hrs, 45 min          | 982           |
| Seattle, WA        | 16 hrs, 50 min          | 1,129         |

### **Shipping and Mailing Services**



18 Mi





| Freight Service Center 3 Mi  | Freight Center<br>3 Mi | Customer Service Center<br>5 Mi |
|------------------------------|------------------------|---------------------------------|
| Distribution Center<br>10 Mi | Ship Center<br>8 Mi    | Cargo Center<br>3 Mi            |
| UPS Air Cargo                | Air Cargo              |                                 |

20 Mi





Seattle

Portland

Reno

NEVADA

LAS VEGAS

Phoenix

Tucson

Eureka

O San Jose

Los Angeles

San Diego

San Francisco

Spokane

Boise

Idaho Falls

Salt Lake City

Missoula

Billings

Casper

Albuquerque

NEW MEXICO

Cheyenne

Denver

Pueblo

Amarillo

Sante Fe

Rapid City

KANSAS