

## FOR SALE/LEASE | 193,449 SF 315 - 325 KETTERING RD | HIGH POINT, NC

KURT JENSEN 262-308-0008 | KURT@PHOENIXINVESTORS.COM



This document has been prepared by Phoenix Investors for advertising and general information only. Phoenix Investors makes no guarantees, representations, or warranties of any kind, expressed or implied, regarding the information including, but not limited to, warranties of content, accuracy, and reliability.

## **PROPERTY DETAILS**

315 - 325 KETTERING RD | HIGH POINT, NC

| AVAILABLE SPACE   | 193,449 SF   |
|---|--|
| WAREHOUSE SPACE   | 181,045 SF   |
| OFFICE SPACE  | 6,271 SF   |
| MINIMUM DIVISIBLE   | 40,817 SF  |
| BUILDINGS   | 6  |
| DOCKS/LEVELERS  | 7  |
| DOCK-HIGH DOORS   | 15   |
| OH GRADE-LEVEL DOORS  | 3  |
| CRANES  | (2) 10-Ton   |
| CLEAR HEIGHT  | 13' - 30'  |
| ROOF  | BUR/Metal/Membrane   |
| KOOF  | bok/wetai/wembrane   |
| FLOORS  | 6" - 8"  |
|   |  |
| FLOORS  | 6" - 8"  |
| FLOORS<br>YEAR BUILT  | 6" - 8"<br>1967  |
| FLOORS YEAR BUILT YEAR RENOVATED  | 6" - 8"<br>1967<br>1986  |
| FLOORS YEAR BUILT YEAR RENOVATED FIRE SUPPRESSION                               | 6" - 8"<br>1967<br>1986<br>Wet   |
| FLOORS YEAR BUILT YEAR RENOVATED FIRE SUPPRESSION AIR COMPRESSORS               | 6" - 8"<br>1967<br>1986<br>Wet<br>(2) 300 HP   |
| FLOORS YEAR BUILT YEAR RENOVATED FIRE SUPPRESSION AIR COMPRESSORS POWER         | 6" - 8"<br>1967<br>1986<br>Wet<br>(2) 300 HP<br>2,000 Amps, 480 V, 3-Phase                             |
| FLOORS YEAR BUILT YEAR RENOVATED FIRE SUPPRESSION AIR COMPRESSORS POWER PARKING | 6" - 8"<br>1967<br>1986<br>Wet<br>(2) 300 HP<br>2,000 Amps, 480 V, 3-Phase<br>40 Standard   37 Trailer |


## **PROPERTY HIGHLIGHTS**



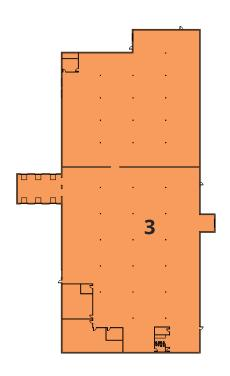
**FULLY AIR CONDITIONED** 

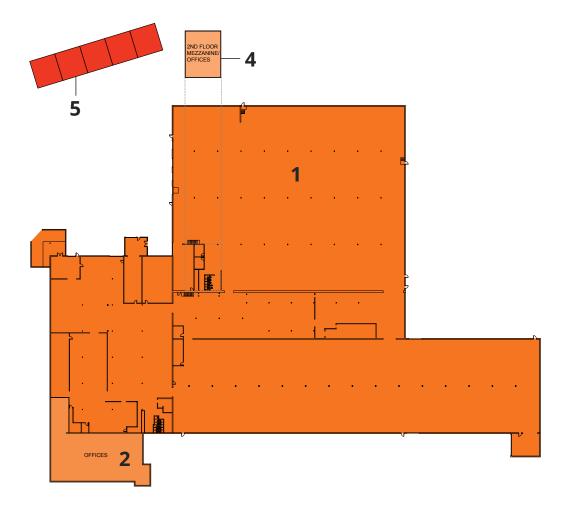


4,200-SF OUTSIDE/COVERED STORAGE



## FLOOR PLAN 315 - 325 KETTERING RD | HIGH POINT, NC





| NUMBER | SPACE<br>DESIGNATION    | CLEAR HEIGHT | RESTROOMS | OVERHEAD DOORS            | SQUARE FEET |
|--------|-------------------------|--------------|-----------|---------------------------|-------------|
| 1      | AVAILABLE WAREHOUSE     | 13' - 30'    | 15        | 10 OH<br>1 LEVELING DOCK  | 129,318 SF  |
| 2      | AVAILABLE OFFICES       | DROP CEILING | N/A       | N/A                       | 6,271 SF    |
| 3      | AVAILABLE WAREHOUSE     | 13′          | 6         | 5 OH<br>6 LEVELING DOCKS  | 51,727      |
| 4      | SECOND STORY MEZZANINE  | 10′          | N/A       | N/A                       | 1,933 SF    |
| TOTAL  |                         |              | 21        | 15 OH<br>7 LEVELING DOCKS | 189,249 SF  |
| 5      | OUTSIDE/COVERED STORAGE | 13' - 16'    | N/A       | N/A                       | 4,200 SF    |



