GENERATIONAL ASSET | TROPHY LOCATION

Single Tenant NNN Investment Opportunity



Resort Corridor | Single Tenant Long-term NNN Lease | Strong Traffic Counts (64,500 VPD) | Close proximity to Las Vegas Strip and UNLV Campus



EXCLUSIVELY MARKETED BY



CHUCK KLEIN

EVP & Principal National Net Lease

chuck.klein@srsre.com D: 619.223.3017


NV License No. S.0174447





TABLE OF CONTENTS















OFFERING SUMMARY





OFFERING

Price	\$5,309,000
Net Operating Income	\$292.032
Cap Rate	5.5%

ENTIRE SHOPPING CENTER IS AVAILABLE OR CAN PURCHASE INDIVIDUALLY (CONTACT BROKER)

Harmon Square	\$49,000,000
7-Eleven, White Castle, Sbarro's Pizza	\$16,400,000
Dunkin Donuts, Subway, Roberto's Taco Shop	\$8,587,000
Bojangles, Tropical Smoothie, Teriyaki Madness	\$13,575,000
MINT	\$7,090,000

CLICK HERE TO VIEW ALL INDIVIDUAL OFFERING MEMORANDUMS: Harmon Square Offering Memorandums

PROPERTY SPECIFICATIONS

Property Address	4503 Paradise Road Las Vegas, Nevada 89169
Rentable Area	5,408 SF
Occupancy	100%
Year Built / Remodeled	1987 / 2015
Parcel Number	162-22-312-001



INVESTMENT SUMMARY



Investment Highlights

- Generational Asset the property is located 1.2 miles from the World-Famous Las Vegas Strip
- UNLV Campus closest full-service Liquor Store to the West entrance, which includes Thomas & Mack Center, Track, Softball, Baseball, Soccer, Tennis & Intramural Fields
- Iconic Location ideally positioned at the hard corner of Paradise & E Harmon (64,500 VPD)
- Historical Occupancy tenant recently agreed to extend their Lease by 15 years as evidence of their success at this location
- Dense Resort Corridor 2,500+ hotel rooms located within .3 miles of the subject property
- Built in Customer Base 124,133 population within a 3-mile radius of the property, and 392,211 in a 5-mile radius

Areas of Interest

- 1.2 miles from the Las Vegas Strip, one of the largest Tourist attractions in the world
- Located across the street from the Virgin Hotels Las Vegas, with 3 hotel towers & 1,500 rooms and includes a 60,000 sf Casino, a 5-acre desert pool oasis and a live music theater with 4,500 capacity
- 1.8 miles from Harry Reid International Airport, which serves 57.7 million annual visitors
- 1 block from the 332-acre campus of University of Nevada, Las Vegas with an enrollment of 32.000+ students.
- 1 block east of the Las Vegas Grand Prix circuit, a Formula One race held annually in November that attracts 300,000+ spectators.





PROPERTY OVERVIEW



LOCATION



Las Vegas, Nevada Clark County Las Vegas-Henderson-Paradise MSA

ACCESS



Paradise Road: 2 Access Points E. Harmon Avenue: 1 Access Points

TRAFFIC COUNTS



Paradise Road: 31,000 VPD E. Harmon Avenue: 33,500 VPD Las Vegas Freeway/Interstate 15: 325,000 VPD

IMPROVEMENTS



There is approximately 5,408 SF of existing building area

PARKING



There are approximately 190 parking spaces in the entire shopping center.

PARCEL



Parcel Number: 162-22-312-001 Lot Size- TBD

CONSTRUCTION

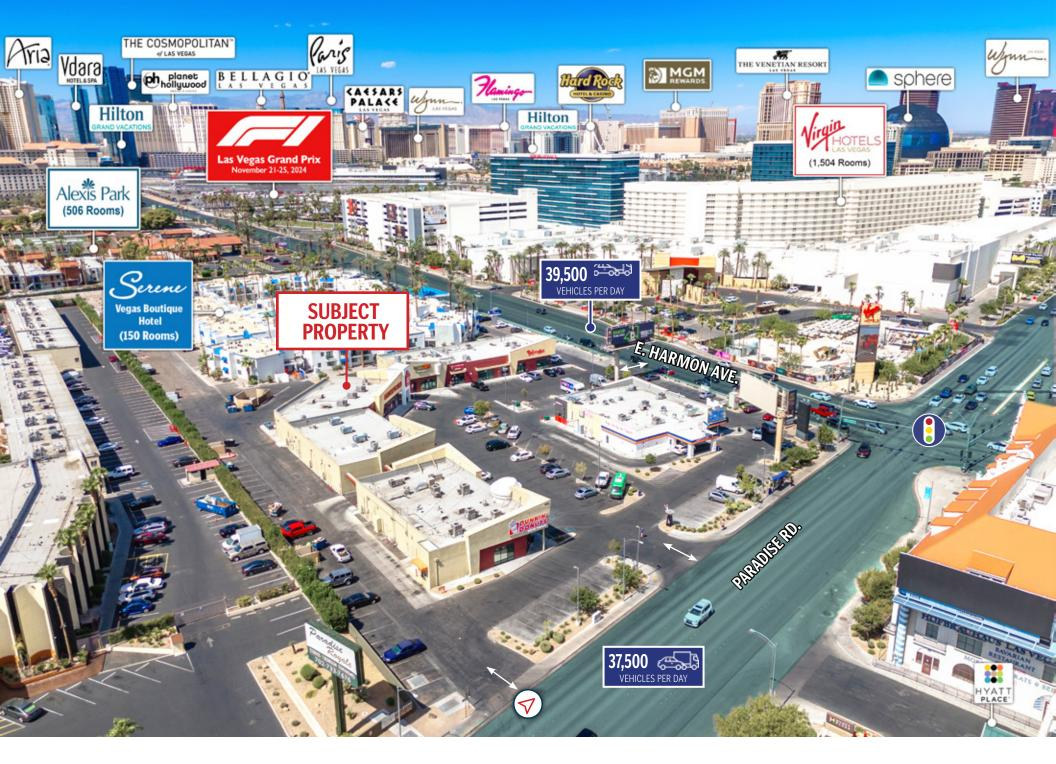


Year Built: 1987 Year Renovated: 2015


ZONING



H-1



























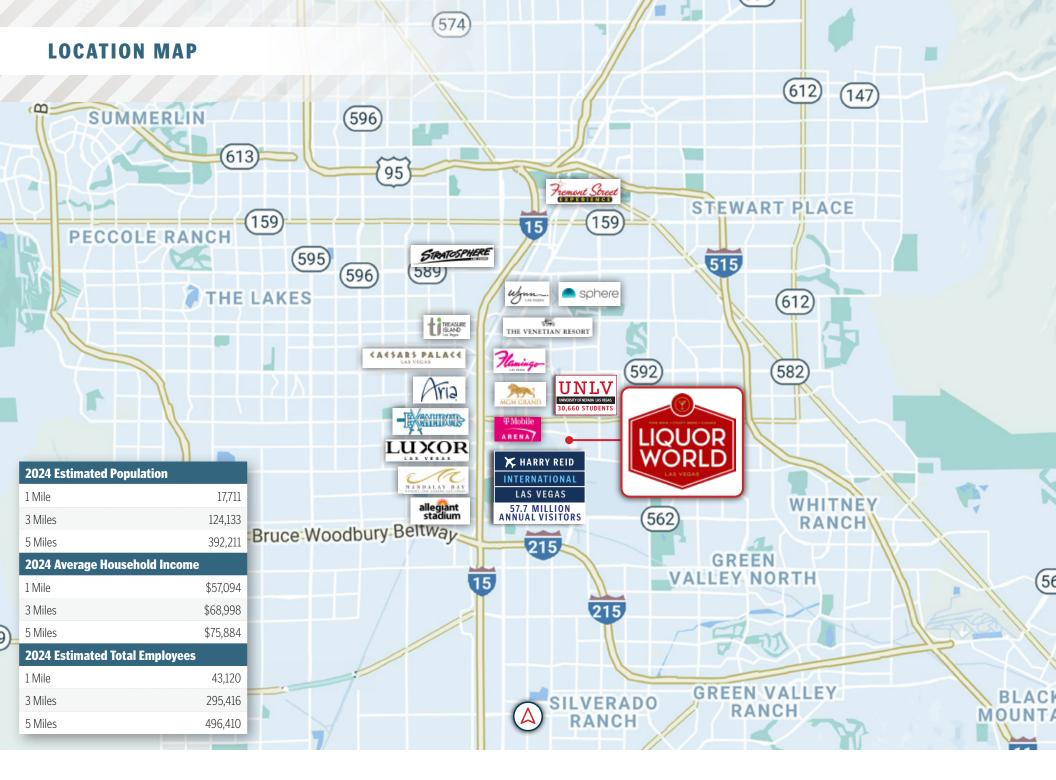


Suite	Tenant	SQ FT
4503		
250	Liquor World	5,408

Clear Channel Outdoor - NAP Las Vegas Billboards LLC - Digital Panels - NAP Las Vegas Billboards LLC - Digital Panels - NAP Aura Outdoor LLC - NAP










AREA OVERVIEW







LAS VEGAS, NEVADA

Las Vegas, NV founded in 1905 and incorporated in 1911, is located in the southern part of the state. The city currently occupies a land area of 133.2 square miles and. The City of Las Vegas is the largest city in Nevada with a population of 663,618 as of July 1, 2024.

Las Vegas' pioneering spirit, enterprising nature and can-do attitude are helping pave the road to economic recovery in Southern Nevada. Currently, gaming, tourism and educational instruction remain the leading areas of employment for Southern Nevadans. Las Vegas offers a market area of more than 51 million people within one day's drive. It is a convenient Western U.S. location near other key high-tech markets such as Denver, Los Angeles, Phoenix, Salt Lake City, San Diego and San Francisco.


It is home to Switch, the world's largest and most powerful data center and technology ecosystem. Switch clients include Cisco, Dell, and eBay, Fox, MGM, Pixar and Sony. Switch recently unveiled plans to invest \$2 billion in new infrastructure that will bolster the state's growing tech industry, bridging Southern and Northern Nevada. The primary drivers of the Las Vegas economy are tourism, gaming and conventions, which in turn feed the retail and restaurant industries.

Las Vegas has 68 parks. The city owns the land for, but does not operate, four golf courses: Angel Park Golf Club, Desert Pines Golf Club, Durango Hills Golf Club and the Las Vegas Municipal Golf Course. It is also responsible for 123 playgrounds, 23 softball fields, 10 football fields, 44 soccer fields, 10 dog parks, six community centers, four senior centers, 109 skates parks, six swimming pools and more.

The University of Nevada, Las Vegas (UNLV), is a public research university with over 30,000 students. It offers a diverse range of programs through various colleges, including the Howard R. Hughes College of Engineering, and the Lee Business Schools. UNLV is recognized for its research initiatives in hospitality, health sciences, and sustainability, often collaborating with the community. The campus is vibrant and inclusive, with numerous student organizations and events. UNLV emphasizes community engagement and civic responsibility, providing students with unique opportunities in hospitality and entrepreneurship thanks to its Las Vegas location.













LAS VEGAS BOULEVARD

The Las Vegas Strip is a stretch of Las Vegas Boulevard known for its concentration of resort hotels and casinos, refers only to the stretch of Las Vegas Boulevard between Sahara Avenue and the "Welcome to Fabulous Las Vegas" sign. Many of the largest hotel, casino, and resort properties in the world are on the Strip, known for its contemporary architecture, lights, and wide variety of attractions. Its hotels, casinos, restaurants, entertainment, and skyline have established the Strip as one of the most popular and iconic tourist destinations in the world.
















AVERAGE HOUSEHOLD INCOME \$73,784



MEDIAN RENTAL COST \$1,289





THE LAS VEGAS CONVENTION CENTER

Currently undergoing a \$600 million renovation and is a vital part of Las Vegas's tourism infrastructure and hosts some of the country's biggest tradeshows. In 2023, the LVCC hosted 48 conventions, attracting around 1.2 million attendees and generating over \$15 billion for the local economy. LVCC is a 4.6 million square foot facility and is one of the busiest facilities in the world. The center features approximately 2.5 million square feet of exhibit space, 225 meeting rooms with seating capacities ranging from 20 to 2,500 individuals, two grand lobbies, and numerous additional on-site amenities."









AREA OVERVIEW






















AREA DEMOGRAPHICS



	1 Mile	3 Miles	5 Miles
Population			
2024 Estimated Population	17,711	124,133	392,211
2029 Projected Population	19,429	128,328	403,946
2010 Census Population	15,210	115,692	375,168
Projected Annual Growth 2024 to 2029	1.87%	0.67%	0.59%
Historical Annual Growth 2010 to 2020	0.63%	0.49%	0.33%
Households & Growth			
2024 Estimated Households	9,123	58,011	165,269
2029 Projected Households	10,115	60,788	172,223
2010 Census Households	6,810	50,948	150,542
Projected Annual Growth 2024 to 2029	2.09%	0.94%	0.83%
Historical Annual Growth 2010 to 2020	1.94%	0.94%	0.69%
Trends: 2024-2029 Annual Rate			
Population	1.87%	0.67%	0.59%
Households	2.09%	0.94%	0.83%
Families	2.28%	0.79%	0.69%
Owner Households	2.97%	1.64%	1.29%
Median Household Income	2.06%	2.66%	2.60%
Income			
2024 Estimated Average Household Income	\$57,094	\$68,998	\$75,884
2024 Estimated Median Household Income	\$40,009	\$46,200	\$52,687
2024 Estimated Per Capita Income	\$30,147	\$32,177	\$32,024
Businesses & Employees			
2024 Estimated Total Businesses	1,490	13,736	29,301
2024 Estimated Total Employees	43,120	295,416	496,410







RENT ROLL



			Pro		Total				Rental	Increases			Lease	Lease	
Unit	Tenant Name	Size	Rata	Rent	Rent	Rent	Increase		Rent	Rent	Rent	Rent	Start	End	Options
#		SF	(SF)	Monthly	Annual	\$/SF/Yr	Date	Inc.	Monthly	\$/SF/Mo	Annual	\$/SF/Yr	Date	Date	Remaining
					4	i503 BUILDI	NG (SUITE 2	(50)							
4503-250	Liquor World	5,408	100%	\$24,336	\$292,032	\$54.00	Oct-29	15.00%	\$27,986	\$5.18	\$335,837	\$62	Feb-16	Oct-39	None
							Oct-34	15.00%	\$32,184	\$5.95	\$386,212	\$71	Es	st.	15% Every 5 Yrs.
									15%	Every 5 Yrs.					
	s right to relocate to another space of s se store, and may lease the suite in que									•	•). Tenant ha	s a Right of First Refus
	Total Occupied	5,408	100%	\$24,336	\$292,032	\$54.00									
	Total Vacant	0	0%	\$0	\$ 0										
	Total / Wtd. Avg:	5,408	100%	\$24,336	\$292,032	\$54.00									



2025 PROFORMA P&L




Operating Cash Flow	In-Place
Total Projected Rent	\$292,032
Estimated Reimbursements	\$110,979
Total Gross Revenue	\$403,001
Less Expenses	\$110,979
Estimated Net Operating Income	\$292,032

Pricing Summary	
Asking Price	\$5,309,00
Net Operating Income	\$292,032
Cap Rate	5.5%

FOR FINANCING OPTIONS AND LOAN QUOTES:

Please contact our SRS Debt & Equity team at debtequity-npb@srsre.com





BRAND PROFILE

LIQUOR WORLD

liquorworldlv.com Tenant – LQHSQ, LLC Guarantor – Personal



Liquor World Las Vegas, Established in 2002, began with a single location and since have grown into one of the leading adult beverage retailers in the Las Vegas Valley. In 2012, they opened a second location, they continued to expand from 2014 to 2021, opening nine additional stores. This growth has enabled us to cater to the needs of both the local community and visitors to the city. At Liquor World Las Vegas, their mission is to provide the ultimate convenience as the go-to destination for all customer adult beverage needs in the Southwest.



Source: liquorworldlv.com





This document has been prepared by SRS Real Estate Partners, LLC (SRS) and has been approved for distribution by all necessary parties. Although effort has been made to provide accurate information, SRS and those represented by SRS make no guarantees, warranties, or representations as to the completeness of the materials presented herein or in any other written or oral communications transmitted or made available. Documents may have been referred to in summary form and these summaries do not purport to represent or constitute a legal analysis of the contents of the applicable documents. Neither SRS or those represented by SRS represent that this document is all inclusive or contains all of the information you may require. Any financial projections and/or conclusions presented herein are provided strictly for reference and have been developed based upon assumptions and conditions in effect at the time the evaluations were undertaken. They do not purport to reflect changes in economic performance, local market conditions, economic and demographic statistics, or further business activities since the date of preparation of this document. Recipients of this document are urged to undertake their own independent evaluation of the subject and/or asset(s) being shared in this document.