

**2424 E. RD Mize Road Independence, MO 64057** 3500 SF Flex Building For Lease

# FOR LEASE



For more information, please contact: Mike Rivera Associate Broker 913.827.1712 mrivera@amg-cr.com

AMG Commercial Realty 6320 Lamar Ave – Ste 107 Overland Park, KS 66202 <u>www.assetmgmtgrp.com</u>

### Rent: \$7.95/SF + NNN \$2.28/SF

Insurance = \$0.29/SF Taxes = \$0.18/SF CAM = \$ 1.81/SF

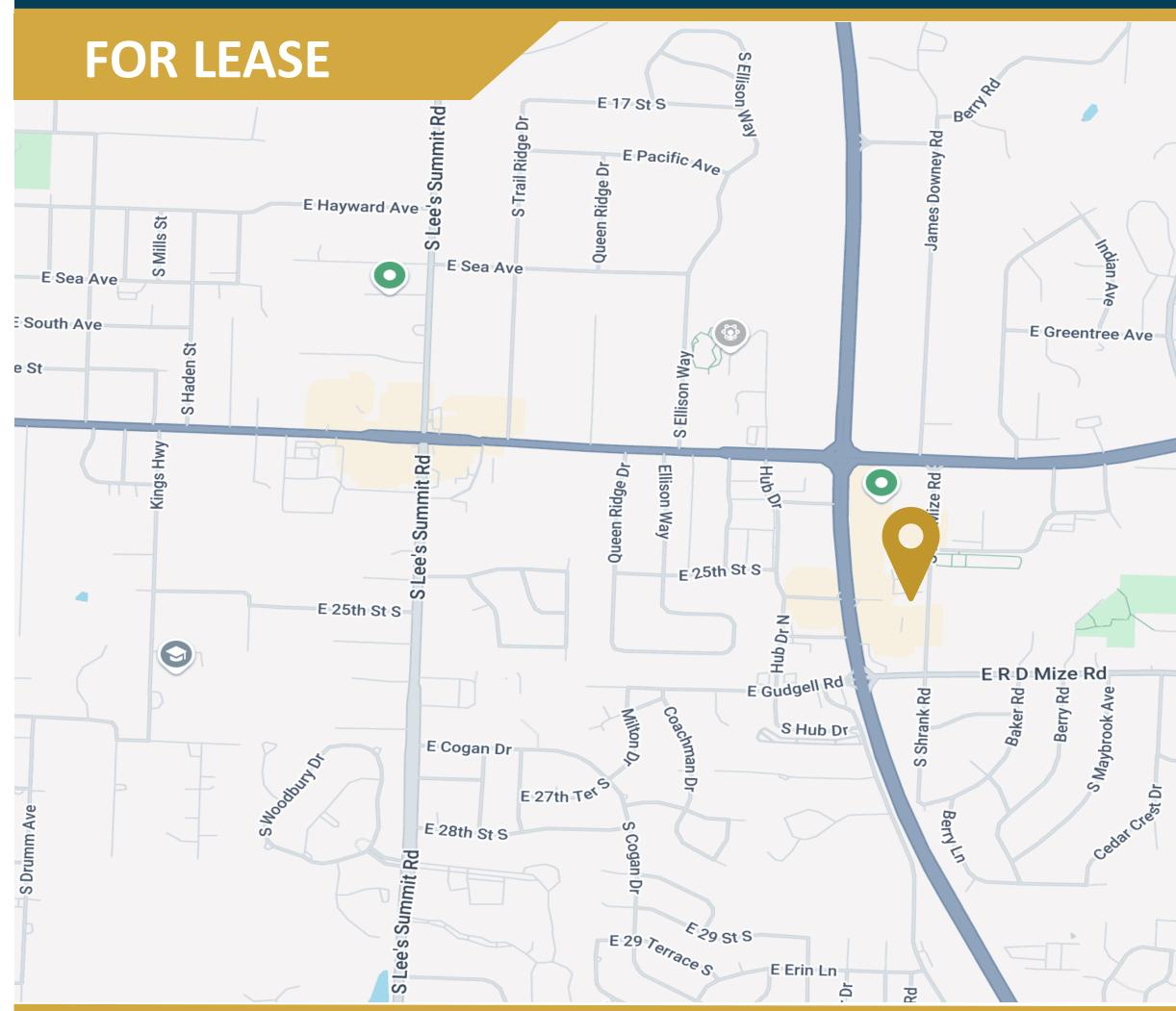
Property Features:	
Address	2424 E. RD Mize Road
City, State, Zip	Independence, MO 64057
Submarket	East Jackson County Submarket
Asset Type	Office & Warehouse
Total AC	± 0.82 ACRES
Zoned	C2

### Highlights:

- Combined 3500 SF of Warehouse & Office space
- Three 12' Drive-in Garage Doors with Direct Warehouse access
- ± 16' Ceilings
- Multiple bathrooms, Reception Area, Private Office
- Climate Controlled Warehouse



**2424 E. RD Mize Road Independence, MO 64057** 3500 SF Flex Building For Lease




For more information, please contact: Mike Rivera Associate Broker 913.827.1712 mrivera@amg-cr.com

AMG Commercial Realty 6320 Lamar Ave – Ste 107 Overland Park, KS 66202 <u>www.assetmgmtgrp.com</u>

#### S Whitney Dr S Swope Dr with Terrace S E 19 Terrace S Speck Rd 0 E Holke Rd E Holke Rd Viking Dr Ave S Seminole Dr ad Bridger Dt Arrowhe E 24th Terrace S S Ringo Rd East 25th Terrace S à Viking ican Ave ECastle E 27 St S E 27 St S Ave Trenchard Dr 28th St Stor Mohi Sweet Brie S E Hanthorn Dr S Pepee Ave D Ser S Ann Ave S Ponca D Ringo Rd Na Dr noleDr



2424 E. RD Mize Road Independence, MO 64057 3500 SF Flex Building For Lease



For more information, please contact: Mike Rivera Associate Broker 913.827.1712 mrivera@amg-cr.com

AMG Commercial Realty 6320 Lamar Ave – Ste 107 Overland Park, KS 66202 www.assetmgmtgrp.com

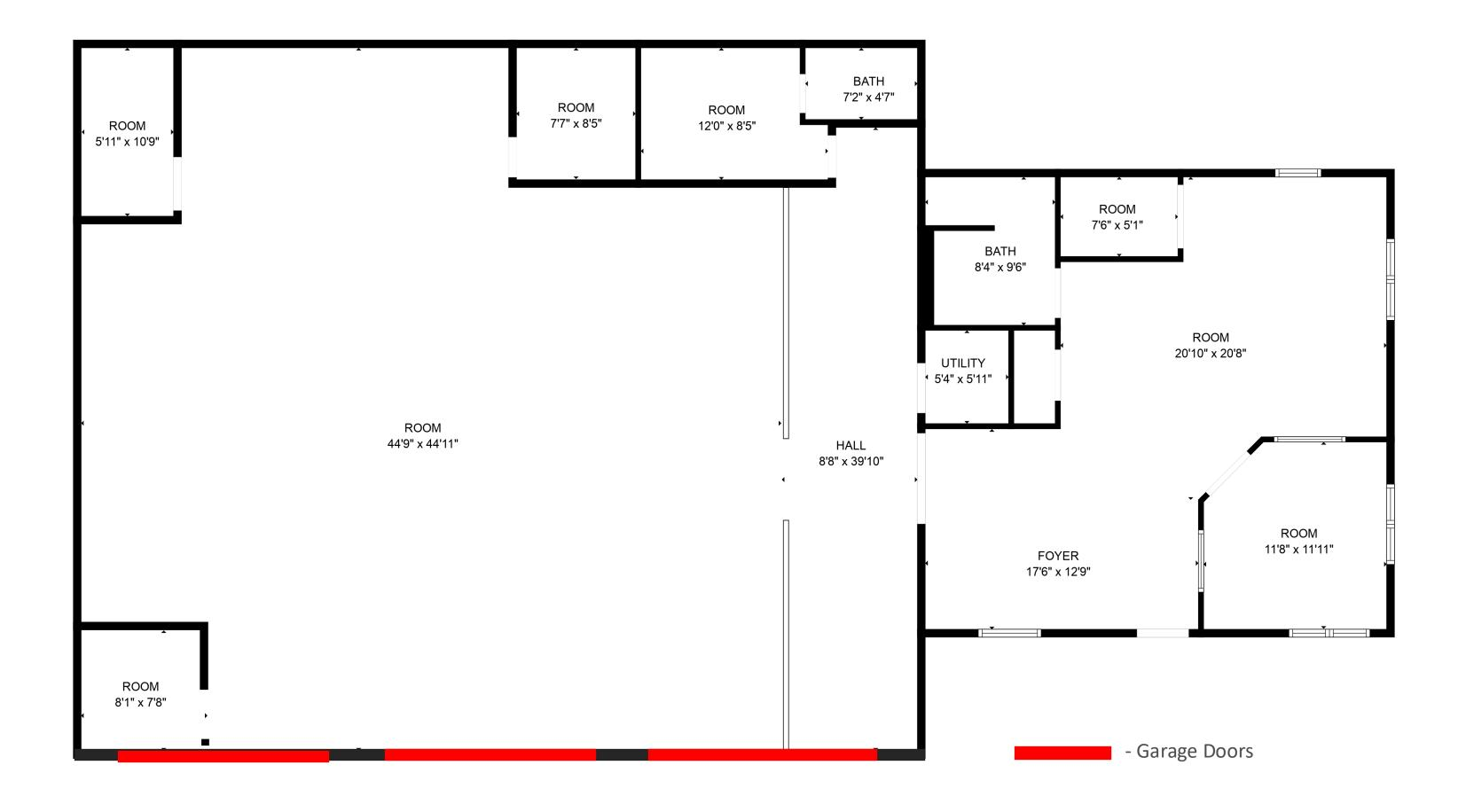
#### Warehouse Includes:

- 16' Ceilings
- 14' Overhead Garage Doors
- 2 Center Drains
- (1) Bathroom
- Heating & Cooling

#### **Office Includes:**

- (1) Private Office
- **Built-In Cabinets**
- Break Space •
- **Reception Area**
- (1) Bathroom •

## **Interior Layout**



\*All dimensions, measurements, and square footages are approximate and provided for general reference only. Actual sizes may vary due to construction variances, measurement techniques, and/or intended use of space. Prospective buyers and tenants are encouraged to verify all dimensions and conduct their own measurements prior to making any decision or commitment based on this floorplan. No guarantee, warranty, or representation is made as to the accuracy or completeness of the information provided





# Warehouse Photos











# Office Photos



