#### LAND FOR SALE

### LOT 2 FITZGERALD INDUSTRIAL DRIVE

Bowling Green, KY 42101






Rare land opportunity in long established industrial area. .70 Acres platted gravel lot zoned Heavy Industrial. HI zoning provides flexibility and scope for a range of industrial endeavors with potential to transition to commercial. One lot off of Dishman Lane near US31W redevelopment and growth areas, and just north of South Central Kentucky Industrial Park and I-165 (William Natcher Parkway).

#### **PROPERTY HIGHLIGHTS**

- 200' Frontage on Fitzgerald Industrial Dr.
- Platted Gravel Lot
- Zoned Heavy Industrial
- Near Areas of Redevelopment/Growth



#### **OFFERING SUMMARY**

Sale Price:			\$400,000
Lot Size:			0.7 Acres
DEMOGRAPHICS	0.3 MILES	0.5 MILES	1 MILE
Total Households	319	678	3,313
Total Population	747	1,579	7,818
Average HH Income	\$55,412	\$55,455	\$63,443

**Debby Peeples** 

Office: 270.781.8000 x4 Cell: 270.996.2872 debby@ntrcommercial.com



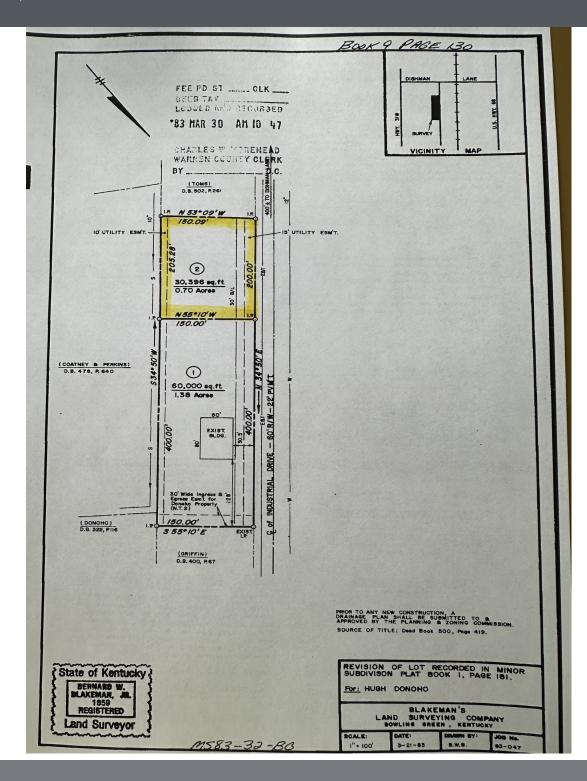




#### LAND FOR SALE

## LOT 2 FITZGERALD INDUSTRIAL DRIVE

Bowling Green, KY 42101



### **Debby Peeples**

Office: 270.781.8000 x4 Cell: 270.996.2872 debby@ntrcommercial.com



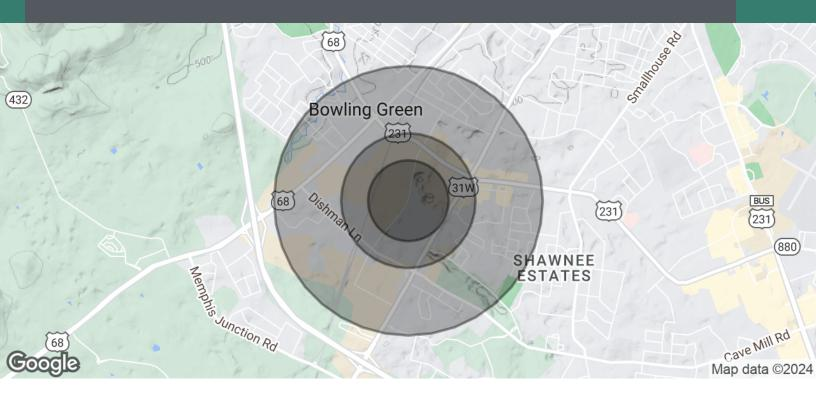
ntrcommercial.com



### LAND FOR SALE

# LOT 2 FITZGERALD INDUSTRIAL DRIVE

Bowling Green, KY 42101



POPULATION	0.3 MILES	0.5 MILES	1 MILE
Total Population	747	1,579	7,818
Average Age	31	31	33
Average Age (Male)	31	31	32
Average Age (Female)	32	32	34
HOUSEHOLDS & INCOME	0.3 MILES	0.5 MILES	1 MILE
Total Households	319	678	3,313

2.3

\$55,412

\$183,883

Average House Value

Demographics data derived from AlphaMap

**Debby Peeples** 

# of Persons per HH

Average HH Income

Office: 270.781.8000 x4 Cell: 270.996.2872 debby@ntrcommercial.com



2.3

\$55,455

\$203,183





2.4

\$63,443

\$255,254