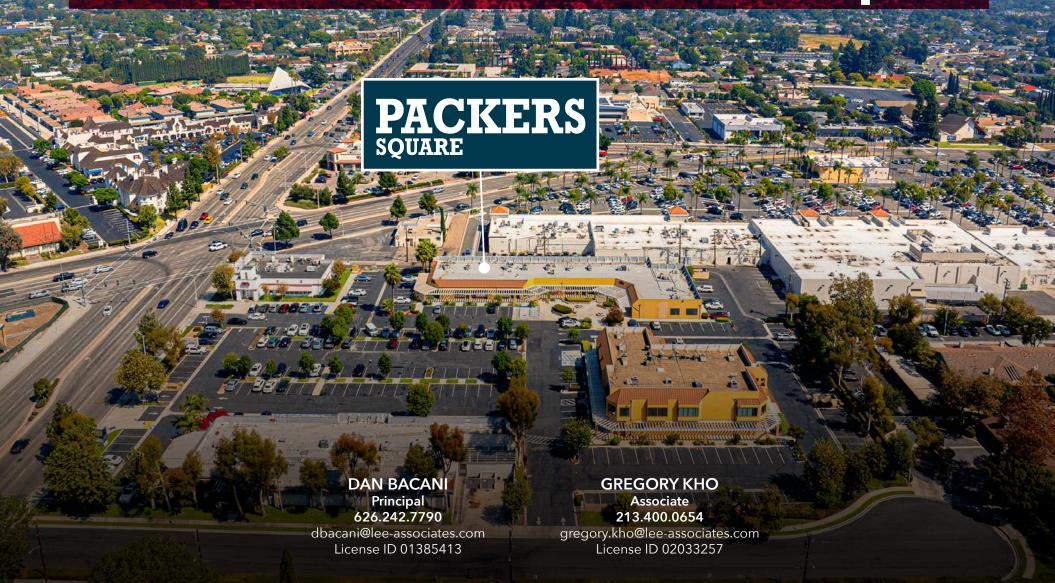


Prime Medical Office and Retail Space



01 EXECUTIVE SUMMARY







AVAILABLE SUITES:

Suite 132-100:	7,600 SF Medical Office
Suite 132-230:	1,759 SF Medical Office
Suite 13152-C:	3,640 SF Medical Office / General Retail
Suite E:	1,225 SF General Retail
Suite G:	1,210 SF General Retail

PROPERTY DETAILS:

Asking Rate: \$2.25 General Retail, NNN

\$3.00 Medical Office, NNN

Terms: 5 years

Total Building SF: ±49,931 SF

Lot Size: ±198,198 SF

Zoning: PC Com

Year Built: 1979/2005

APN: 500-111-10, 03, 11, 04

Parking: 172 Parking Spaces

PROPERTY HIGHLIGHTS:

- Proximity to Retail Commercial Centers: Located near the bustling Tustin Market Place, Tustin Ranch Golf Club, and Tustin Plaza, Packers Square is located on the active corner of Newport Ave and Irvine Blvd, drawing consistent local and visitor vehicle traffic of over 35,000 per day.
- Diverse Tenant Mix: A varied range of tenants creates synergy and draws a broad customer base, benefiting all businesses with increased exposure and foot traffic. Packers Square is suitable for a wide range of businesses, from specialty retail to personal care services and medical offices.
- Ample Parking: With abundant parking options, Packers Square ensures convenient access for customers, perfect for high-traffic retail and medical uses alike.
- Easy Access for Medical and Health Services: Packers Square's convenient location
 and ample parking make it an attractive spot for medical and wellness providers,
 catering to the area's demand for accessible healthcare options.
- Strong Demographics: Situated in a high-income area with an average household income exceeding \$100,000, Packers Square sees consistent daytime foot traffic, especially from nearby commercial and residential areas.





























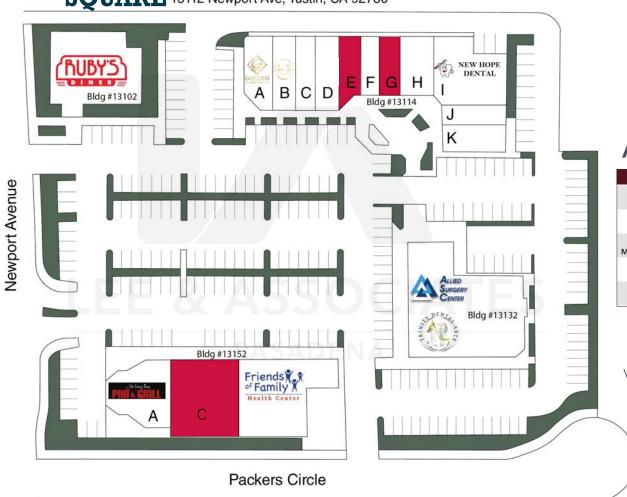








PACKERS SQUARE 13112 Newport Ave, Tustin, CA 92780



AVAILABLE SPACES

SUITE	STATUS	SIZE (SF)	LEASE RATE	LEASE TYPE	DESCRIPTION
Suite 132-100 Med Office	AVAILABLE	7,600	\$2.50 SF/mth	Est \$0.75 NNN	Former Doctor's Office
Suite 132-230 Med Office	AVAILABLE	1,759	\$3.00 SF/mth	Est \$0.75 NNN	Former Dentist Office
Suite 13152-C Med Office/Gen Retail	AVAILABLE	3,640	\$2.50 SF/mth	Est \$0.75 NNN	Medical Office / General Retail Use
Suite E Gen Retail	AVAILABLE	1,225	\$2.25 SF/mth	Est \$0.75 NNN	Former Tanning Salon
Suite G Gen Retail	AVAILABLE	1,210	\$2.25 SF/mth	Est \$0.75 NNN	Former Clothing Store

VACANCY LEGEND:

DRAWING NOT TO SCALE



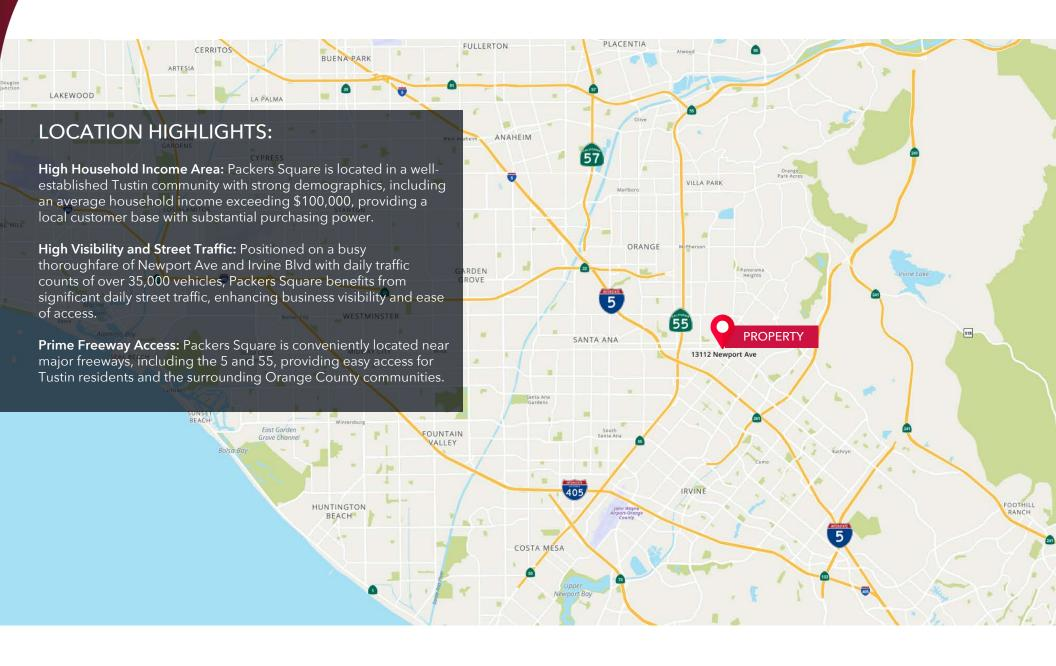




03 LOCATION OVERVIEW











TUSTIN OVERVIEW

Population Median Age 1 Mile 18,541 40.6 3 Mile 201,623 37.7 5 Mile 548,516 36.8



