### FOR LEASE

## 4210 W Irving Park Rd., Chicago, IL



## FOR SALE

#### DANIEL WINKOWSKI

Senior Broker / Team Leader (847) 445-7325 danwinkowski@kw.com

#### ROBB SATTEN

Broker (847) 875-8201 rsatten@kw.com 475.101369



#### PROPERTY DESCRIPTION

Newly gut rehabbed office space consisting of 5 offices, large open area, fire place, refinished hard wood floors & new kitchen. Basement area for storage with separate back entrance. Space comes with 3 parking spaces. Highly sought after location with walking distance to metra train and bus stop. Easy access off 94. Lots of window frontage.

#### LOCATION DESCRIPTION

Retail location directly off Irving Park Rd. 2 blocks West Pulaski within minutes of interstate 90/94. SUMMARY Available SF: 3000 sqft. Building SF: 3,000 sqft. Cross Streets: N Keeler Ave. Lease Rate: \$3,950.00 Lease Term: Monthly Lot Size: 12,870 SF Occupancy: Vacant Parking: Outside Parking

Signage: Yes

Year Built: 1925

### FOR LEASE



#### 4210 WEST IRVING PARK ROAD



#### **OFFERING SUMMARY**

LEASE PRICE:	\$ 3,950
BUILDING SF:	3,000
PRICE / SF:	\$ 15.80
LOT SIZE:	12,870 SF
OCCUPANCY:	VACANT
PARKING:	Outside Parking
YEAR BUILT:	1925

#### **PROPERTY OVERVIEW**

Newly gut rehabbed office space consisting of 5 offices, large open area, fire place, refinished hard wood floors & new kitchen. Basement area for storage with separate back entrance. Space comes with 3 parking spaces. Highly sought after location with walking distance to metra train and bus stop. Easy access off 94. Lots of window frontage.


## PROPERTY PHOTOS






# PROPERTY PHOTOS






## PARKING PHOTO





BUILDING PHOTO





### PLAT MAP





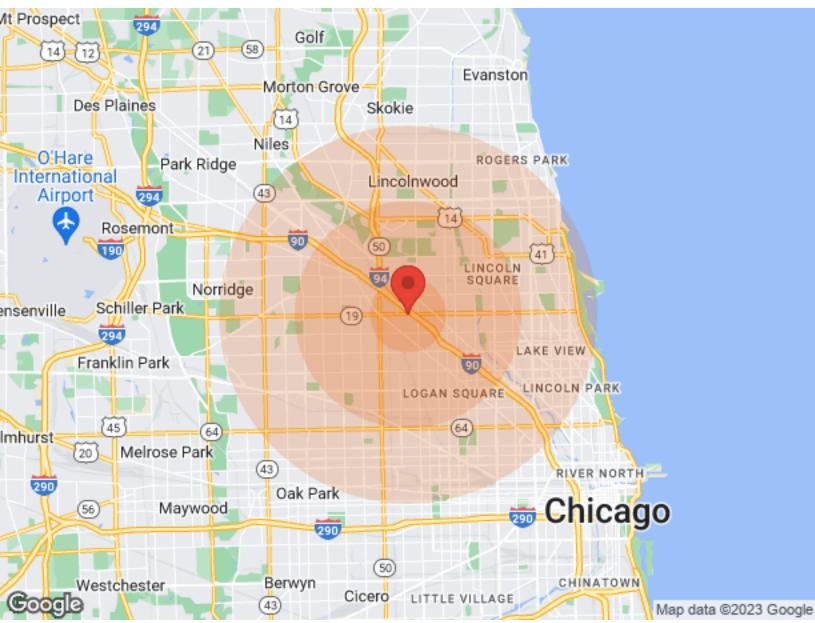
### BUSINESS MAP





### DEMOGRAPHICS 4210 WEST IRVING PARK ROAD





Population	1 Mile	3 Miles	5 Miles
Male	27,134	248,551	615,494
Female	26,592	244,041	619,075
Total Population	53,726	492,592	1,234,569
Age	1 Mile	3 Miles	5 Miles
Ages 0-14	11,104	103,560	232,056
Ages 15-24	6,498	60,324	137,213
Ages 55-64	6,369	54,805	141,843
Ages 65+	5,883	54,367	150,071
Race	1 Mile	3 Miles	5 Miles
White	34,769	309,264	782,326
Black	1,174	10,852	142,285
Am In/AK Nat	113	792	1,516
Hawaiian	6	23	42
Hispanic	28,114	264,827	422,844
Multi-Racial	29,612	293,460	470,868

Income	1 Mile	3 Miles	5 Miles
Median	\$50,985	\$51,317	\$53,506
< \$15,000	2,135	20,039	67,410
\$15,000-\$24,999	1,922	20,899	53,503
\$25,000-\$34,999	2,180	18,520	46,669
\$35,000-\$49,999	3,201	25,602	65,706
\$50,000-\$74,999	4,078	33,501	86,871
\$75,000-\$99,999	2,306	21,479	58,331
\$10,0000-\$149,999	2,519	21,383	62,565
\$150,000-\$199,999	774	6,607	22,911
> \$200,000	704	5,700	25,720
Housing	1 Mile	3 Miles	5 Miles
Total Units	23,031	198,386	562,292
Occupied	20,789	180,369	509,347
Owner Occupied	9,277	82,897	232,233
Renter Occupied	11,512	97,472	277,114
Vacant	2,242	18,017	52,945