
9001 TORRESDALE AVENUE

65,934 SF Industrial Warehouse Full Building Renovation and Roof Replacement Complete





9001 Torresdale SPECIFICATIONS

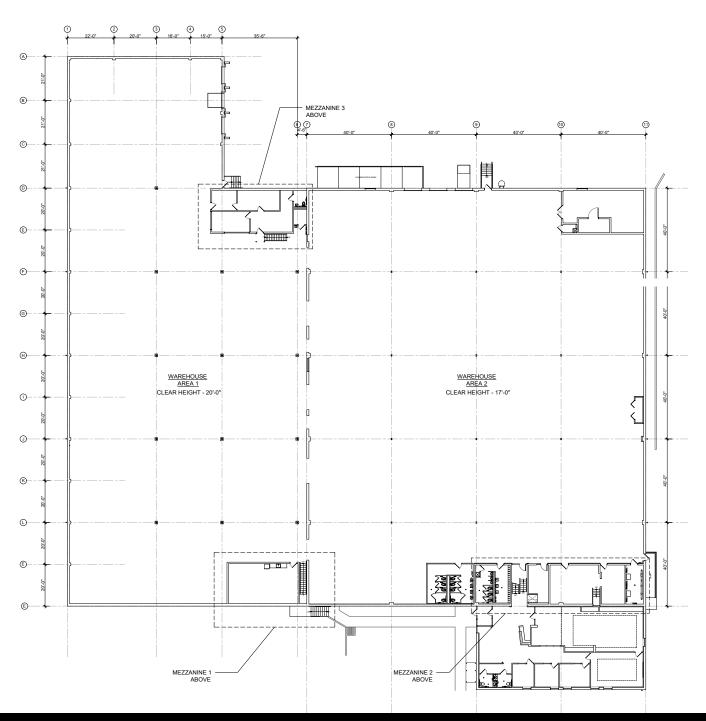


65,934 SF Industrial Warehouse

- Strategically located in the Northeast section of Philadelphia
- Easy access to major highways including I-95 and Roosevelt Boulevard (Route 1)
- Proximity to public transportation options, enhancing accessibility
- Situated in a vibrant neighborhood with a mix of residential, commercial, and industrial properties
- · High demand area

Building Size	Total Rentable Area: 65,934 SF Building Footprint: 62,441 SF
Clear Height	17' - 20' ft
Loading Docks	6 Dock Doors (One Dock Door with Ramp Access)
Office Build-Out	3,240 SF
HVAC	Fully Climate Controlled
Roof	Roof Replacement Complete
Column Spacing	Warehouse 1: Refer to floor plan Warehouse 2: 40' x 40'
Fire Suppression	Wet Sprinkler System
Car Parking	97 Spaces – 93 regular and 4 handicap
Security	Fully fenced with Electronic Gate
Power	2,000-amp, 277/480-volt

9001 Torresdale FLOOR PLAN



9001 Torresdale

BUILDING AERIALS









9001 Torresdale Avenue

INTERIOR IMAGES





9001 Torresdale Avenue

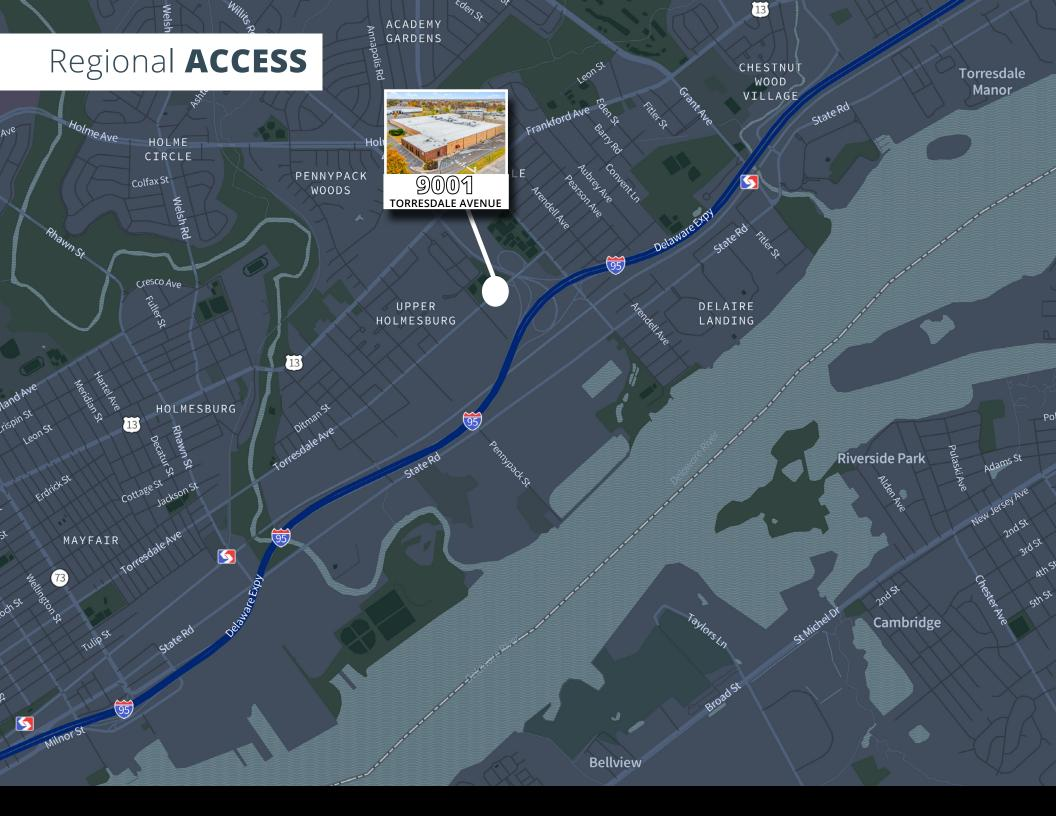
INTERIOR IMAGES

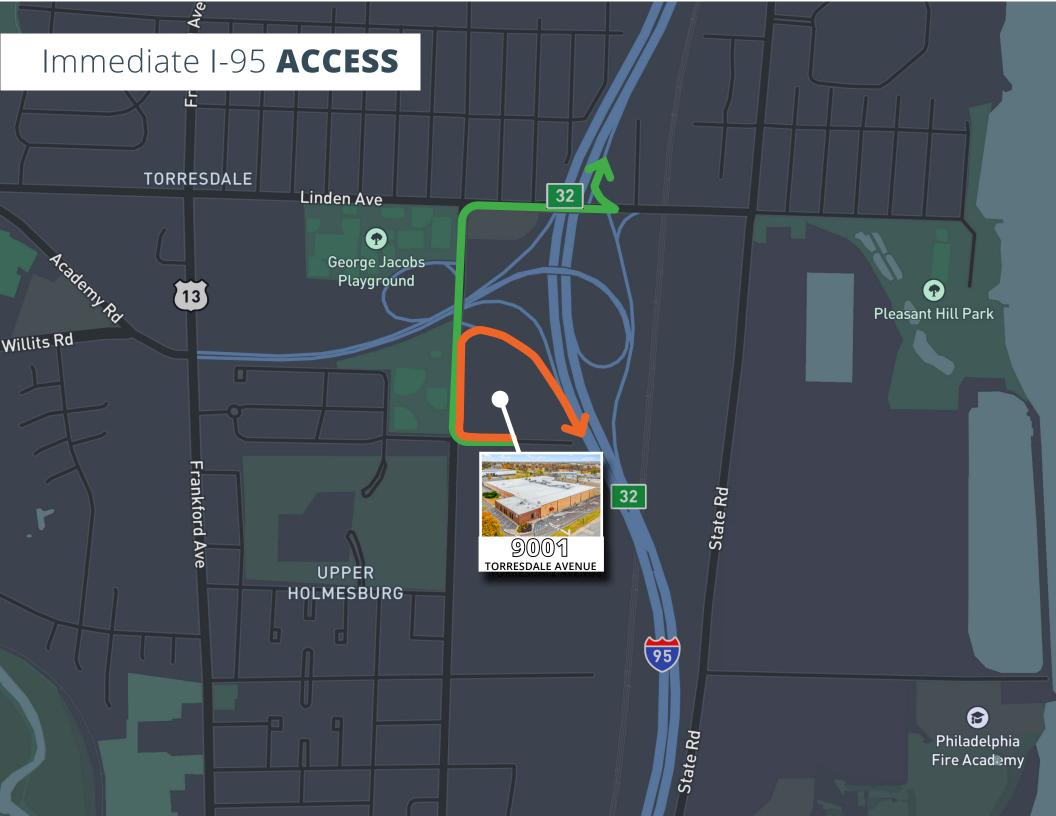




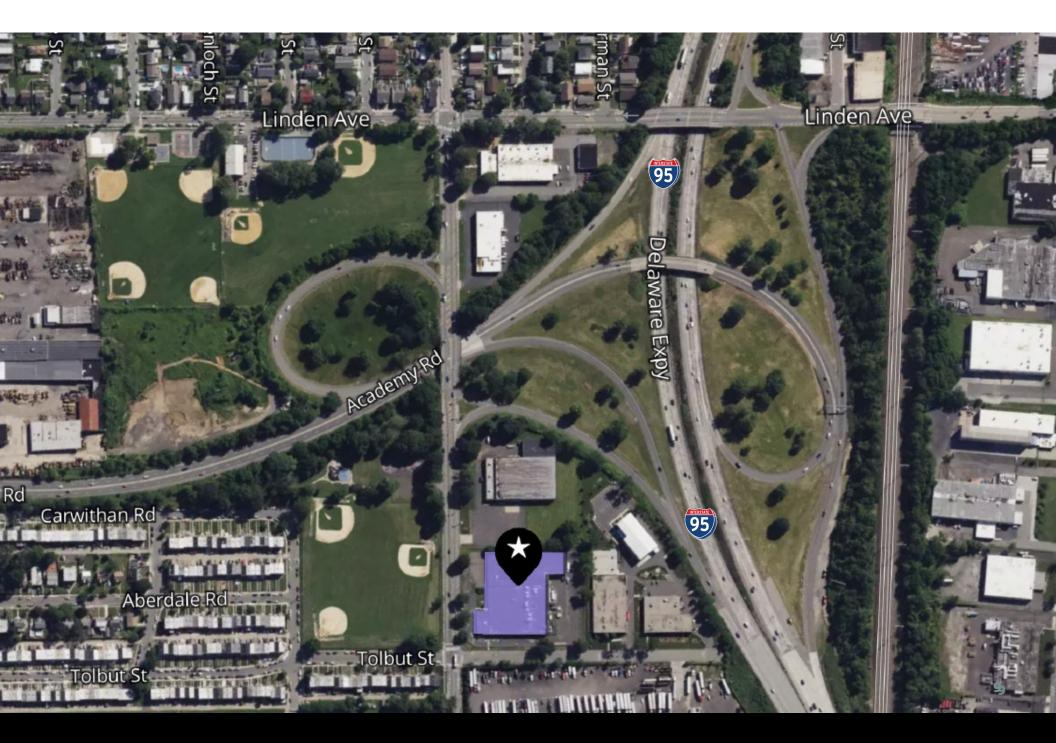








Immediate I-95 ACCESS



9)(0)(0)4] TORRESDALE AVENUE

FOR MORE INFORMATION, PLEASE CONTACT:

BRENDAN KELLEY

+1 215.820.3828 brendan.kelley@avisonyoung.com

JIM SCOTT

+1 215 932 1157 jim.scott@avisonyoung.com

CHRIS WINNICK

+1 610.715.8085 chris.winnick@avisonyoung.com

© 2025 Avison Young - Philadelphia, LLC. All rights reserved. E. & O.E.: The information contained herein was obtained from sources which we deem reliable and, while thought to be correct, is not guaranteed by Avison Young.



SEYON