EXECUTIVE SUMMARY

Home Depot Plaza • 2887-2907 W New Haven Ave West Melbourne, FL 32904



OFFERING SUMMARY

Available SF: 1,400 - 1,750 SF

Lease Rate: \$16.00 SF/yr (Gross)

Lot Size: 2.26 Acres

Year Built: 1988

Building Size: 16,440 SF

Zoning: C-NH

PROPERTY OVERVIEW

Spaces available in this highly desirable plaza anchored by Home Depot Surrounded by national and regional retailers.

LOCATION OVERVIEW

Retail opportunity on US 192 in West Melbourne Highly visible and high traffic counts - 35,330 (17) US 192 is the "Retail Artery" of South Brevard!

ADDITIONAL PHOTOS

Home Depot Plaza • 2887-2907 W New Haven Ave West Melbourne, FL 32904










JEFFERY T. ROBISON, CCIM

Principal | Broker 321.722.0707 X13 jeff@teamlbr.com

RETAIL MAP

Home Depot Plaza • 2887-2907 W New Haven Ave West Melbourne, FL 32904



Principal | Broker 321.722.0707 X13 jeff@teamlbr.com

AVAILABLE SPACES


Home Depot Plaza • 2887-2907 W New Haven Ave West Melbourne, FL 32904

LEASE TYPE | Gross

TOTAL SPACE | 1,400 - 1,750 SF

LEASE TERM | Negotiable

LEASE RATE | \$16.00 SF/yr



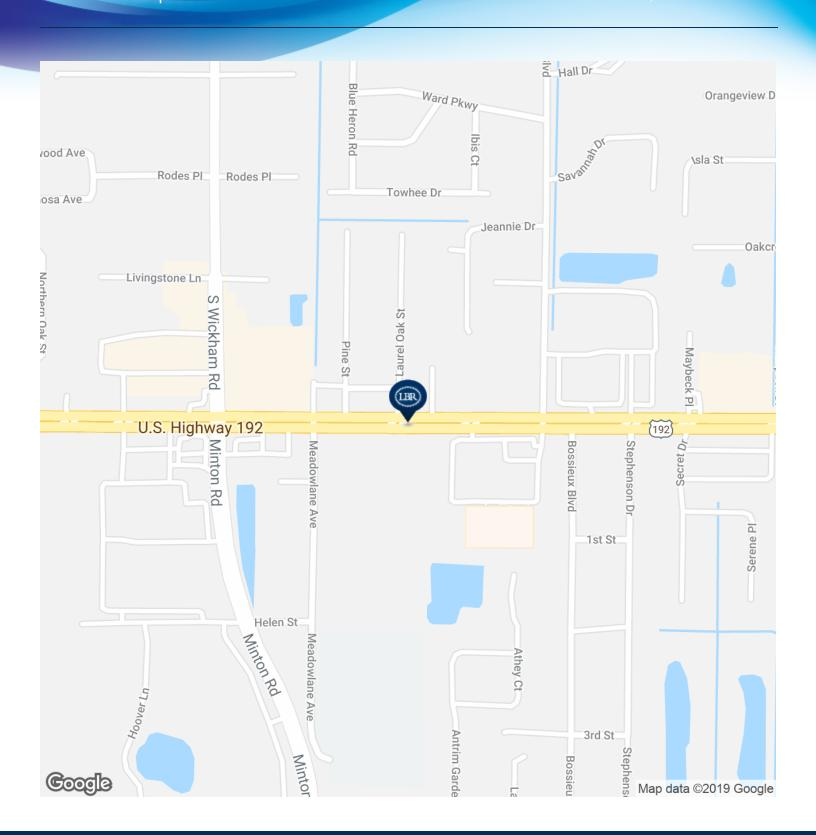
		ι	JNAVAILABLE	AVAILABLE
SUITE	TENANT	SIZE	RATE	_
#2893	Available	1,400 SF	\$16.00 SF/yr	
#2899	Available	1,400 SF	\$16.00 SF/yr	
#2901	Available	1,750 SF	\$16.00 SF/yr	

JEFFERY T. ROBISON, CCIM

Principal | Broker 321.722.0707 X13 jeff@teamlbr.com

LOCATION MAPS

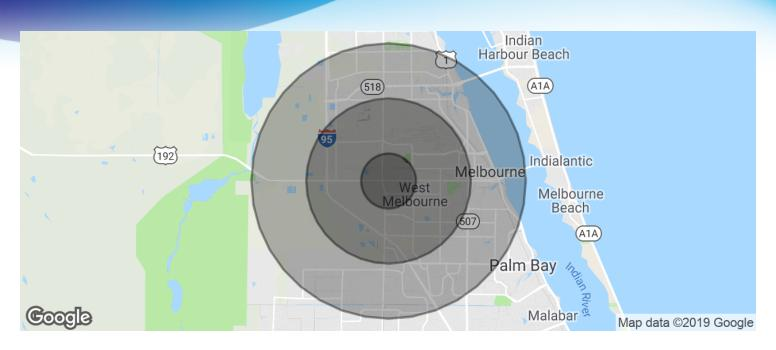
Home Depot Plaza • 2887-2907 W New Haven Ave West Melbourne, FL 32904



Principal | Broker 321.722.0707 X13 jeff@teamlbr.com

DEMOGRAPHICS MAP & REPORT

Home Depot Plaza • 2887-2907 W New Haven Ave West Melbourne, FL 32904



POPULATION	I MILE	3 MILES	5 MILES
Total population	5,547	40,046	121,752
Median age	44.0	44.8	42.8
Median age (Male)	43.3	42.9	40.1
Median age (Female)	44.3	46.3	45.1
HOUSEHOLDS & INCOME	I MILE	3 MILES	5 MILES
HOUSEHOLDS & INCOME Total households	I MILE 2,250	3 MILES	5 MILES 50,317
Total households	2,250	16,556	50,317

^{*} Demographic data derived from 2010 US Census