

701 W Mill St



Asking Lease Rate: \$4.50/sf NNN





Building Size

Office: Approximately 1,800 SF

Warehouse: 46,530 SF



Dock Doors

3 dock-high doors



Drive-In Doors

2 grade-level doors



Electric

1200 amp, 3-phase



Ceiling Height

15 to 20 feet



Fire Protection

Wet sprinkler system




Parking

50 striped spots



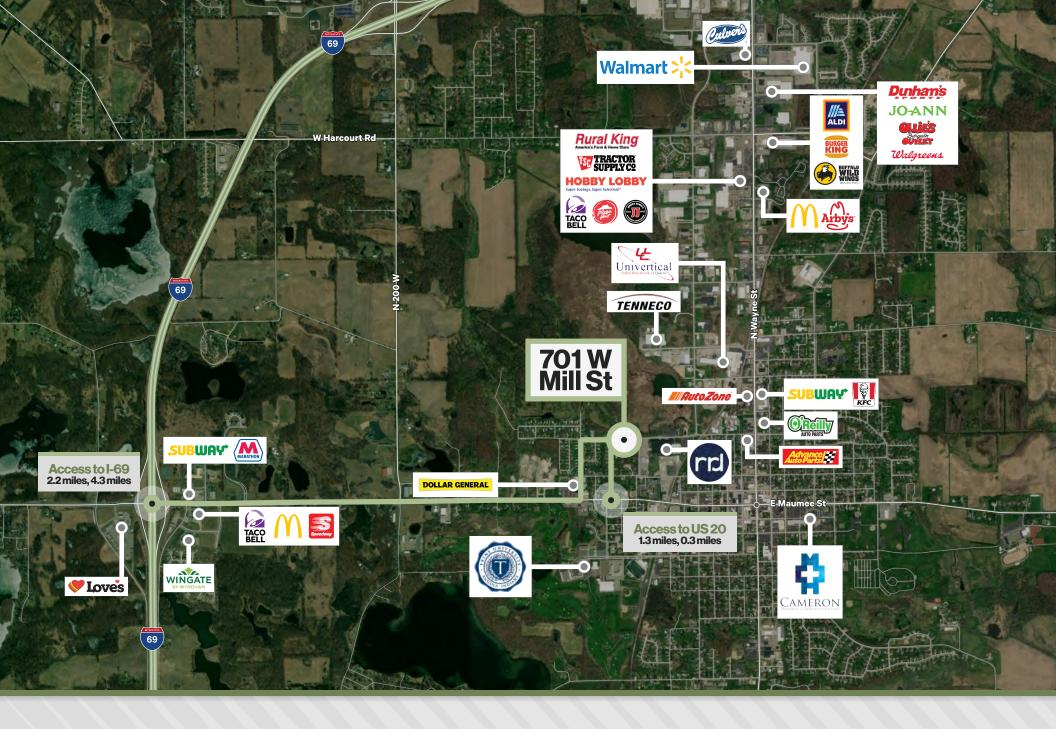
Site Size

2.98 acres



View 360° Images

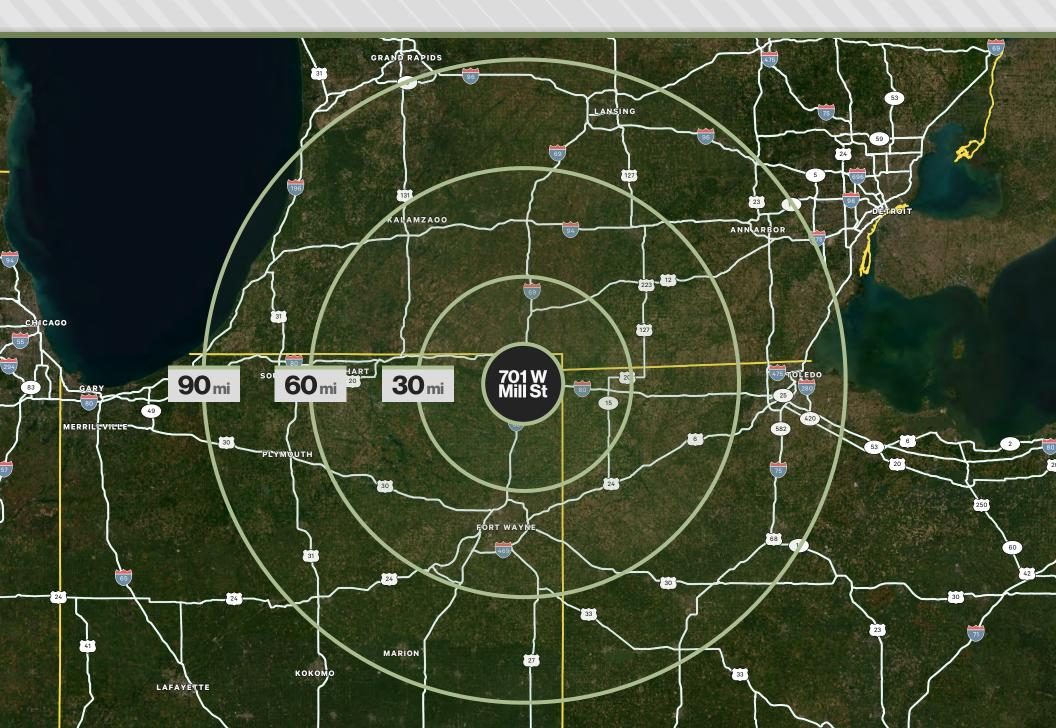




Perfectly Positioned in Angola

Angola, population 8,612, is the County Seat of Steuben County and the home to Trine University.

At the Crossroads of America







Overall Business Infrastructure

CNBC's America's Top States for Business, 2019



Manufacturing State in the United States

BusinessFacilities.com



Property Tax Index Rank

Tax Foundation, 2022



In the US for Industrial Deliveries in 2021 with 9.33 MSF

CommercialSearch.com



Life Sciences Exports in the United States

Indiana Business Research Center, 2018



Inside Indiana Business



Nationally in New Industrial Development in 2019

Trade Administration, in gov, National Council on Metro Area for Exporters

How do we Compare To Other Midwest States?



Best States for Regulatory **Environment**

MI: 17th / OH: 13th KY: 28th / IL: 39th

US News and World Report,



State Infrastructure

MI: 19th / OH: 13th KY: 10th / IL: 29th

CNBC America's Top States for Business, 2021



Cost of Doing Business

MI: 19th / OH: 13th KY: 10th / IL: 29th

America's Top States for Business, 2021



Worker's Compensation **Premium Rate** Rank

MI: 18th / OH: 12th KY: 16th / IL: 44th

Oregon Dept. of Consumer and Business Services, 2021



Best States Tax Climate

MI: 13th / OH: 42th KY: 23th / IL: 36th

The Tax Foundation, 2022



Bond Rating

MI: AA- / OH: AA+ KY: A+ / IL: BBB-

Standard and Poors,

2022 Fact Sheet

Taxes & Factors	Indiana	Illinois	Michigan
Corporate Income Tax Rate (a)	4.90%	9.50%	6.00%
Individual Income Tax Rate (a)	3.23%	4.95%	4.25%
Sales Tax Rate	7.00%	6.25%	6.00%
New Employer Unemployment Insurance Tax Rate	2.50%	3.00%	2.70%
Workers' Compensation Premium Rate Index (Per \$100 of Payroll)	0.77	1.46	1.14
Cost of Living Index (Q1 2022)	89.2	91.7	89.9
Right To Work	Yes	No	No

^{*} Gross receipts tax, no corporate income tax

Sources: The Tax Foundation, 2022; Federation of Tax Administrators, 2022; The Tax Foundation, 2022; The Tax Foundation, 2022; Tax Policy Center, 2022, Oregon Consumer and Business Services, 2021; Missouri Economic Research and Information Center, 2022, National Conference of State Legislatures, 2022

Indiana is a State that Works



701 W Mill St

CBRE

Chris Deutscher

CCIM CPM

+12198774290 chris.deutscher@cbre.com ©2024 CBRE, Inc. All rights reserved. This information has been obtained from sources believed reliable, but has not been verified for accuracy or completeness. You should conduct a careful, independent investigation of the property and verify all information. Any reliance on this information is solely at your own risk. CBRE and the CBRE logo are service marks of CBRE, Inc. All other marks displayed on this document are the property of their respective owners, and the use of such logos does not imply any affiliation with or endorsement of CBRE. Photos herein are the property of their respective owners. Use of these images without the express written consent of the owner is prohibited. PMStudio July2023