

JEFFERSON CENTER RETAIL


2441-2433 Crain Highway || Waldorf, MD 20601





TABLE OF CONTENTS







CONTACTS

PROPERTY CONTACT

Bakh Safarov

Commercial Agent 703.873.5747 bakh.safarov@gmail.com



EXECUTIVE SUMMARY

2441-2433 Crain Highway | Waldorf, MD 20601



PROPERTY OVERVIEW

Incredible business opportunity in Waldorf, MD! We are thrilled to announce that 2431 Crain Highway is now on the market and ready for your business vision. This expansive property spans an impressive 10,250 square feet, offering plenty of space to bring your business dreams to life. One of the major advantages of this property is its flexibility. With the op on to subdivide the space into a 1,750 square feet area and a larger 8,750 square feet area, you have the freedom to tailor the space to your specific needs. Plus, the location couldn't be more ideal, as it joins the renowned Big Screen retail center. By joining this retail center, you'll benefit from the established reputation and loyal customer base that the Big Screen has cultivated over the years. What's more, this property is contiguous to a 1,500 square feet space that is currently being used as a mar al arts and dance studio. This presents a fantastic opportunity for synergy and collaboration between businesses, allowing you to tap into a diverse customer base and cross-promote your offerings.

PROPERTY DETAILS

Lease Rate \$22.00/SF/yr

Available Space 10.500 SF

NNN **Lease Type**

Property Type Retail

Parcel ID # 06-324525

Traffic Count 59,319 VPD (Crain Hwy)



PROPERTY HIGHLIGHTS

10,500 SF

Rentable Square Feet

Single

Number of Stories

\$22/PSF NNN

Price Per Square Foot

5 Min Drive

From Charles County Shopping Plaza

25%

Current Occupancy

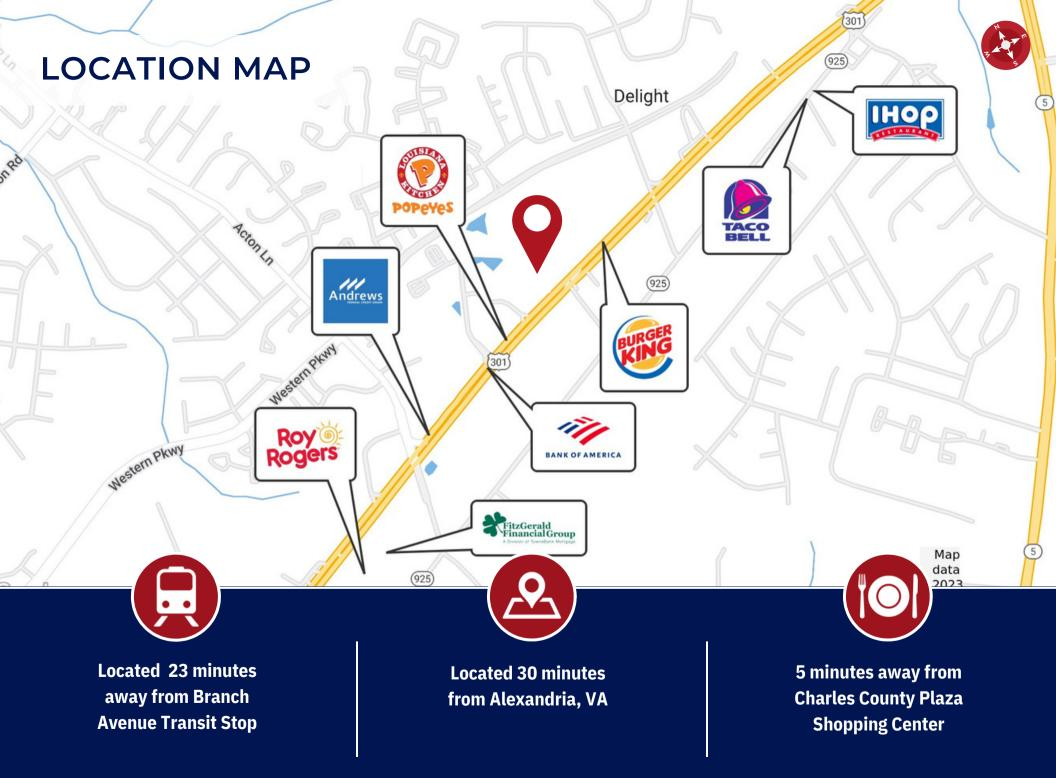
1.53 Acre

Land Lot

PRIME
LEASING
OPPORTUNITY
IN LOCATION

HOME SMART


JEFFERSON CENTER RETAIL | 4



ADDITIONAL PHOTOS

2441-2433 Crain Highway || Waldorf, MD 20601





CHARLES COUNTY MARKET AREA



Current Population

19,681



Projected Population

20,510



Average Household Income

\$121,250



Average Household Size

2.8



Unemployment Rate

5.3%



Median Home Value

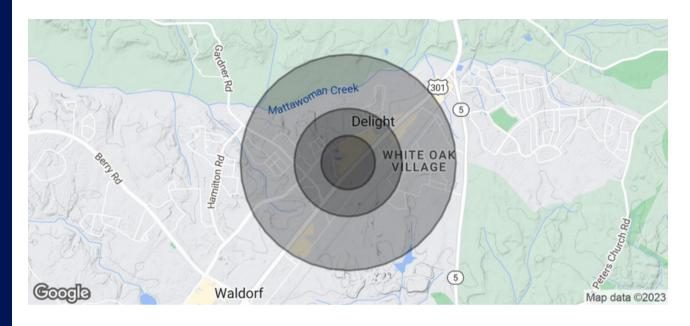
\$300k-\$400k



College Educated

25%

DEMOGRAPHICS MAP & REPORT



POPULATION	0.25 MILES	0.5 MILES	1 MILE
Total Population	596	1,914	6,539
Average Age	32.4	31.6	33.6
Average Age (Male)	19.7	21.5	27.5
Average Age (Female)	36.1	37.4	38.5
HOUSEHOLDS & INCOME	0.25 MILES	0.5 MILES	1 MILE
HOUSEHOLDS & INCOME Total Households	0.25 MILES 267	0.5 MILES 809	1 MILE 2,606
Total Households	267	809	2,606
Total Households # of Persons per HH	267	809 2.4	2,606



PROPERTY CONTACT



Bakh SafarovCommercial Agent
Bakh.Safarov@Gmail.com
(703) 873-5747

