

7,680+/- SF Building For Sale

JOWELL THOME

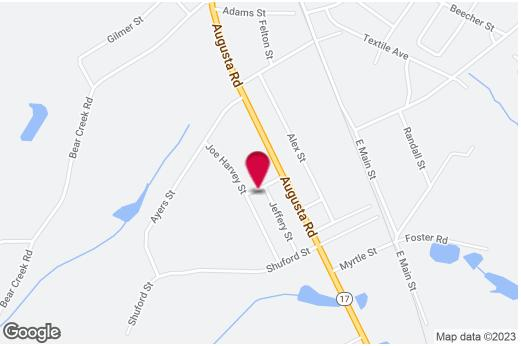
Sales Associate 404.316.6158 jthome@kingindustrial.com



Industrial • Commercial • Investment 404.942.2000 | kingindustrial.com







PROPERTY HIGHLIGHTS

- 5 Drive-In Doors, 2 Oversized
- Secure Outside Storage with 600+/- Feet of Fencing
- Oil Service Pit
- 2+/- Miles from I-85
- Owner Financing Available

OFFERING SUMMARY

Sale Price:	\$599,000
Lot Size:	0.62 Acres
Building Size:	7,680 SF
Zoning	C-3

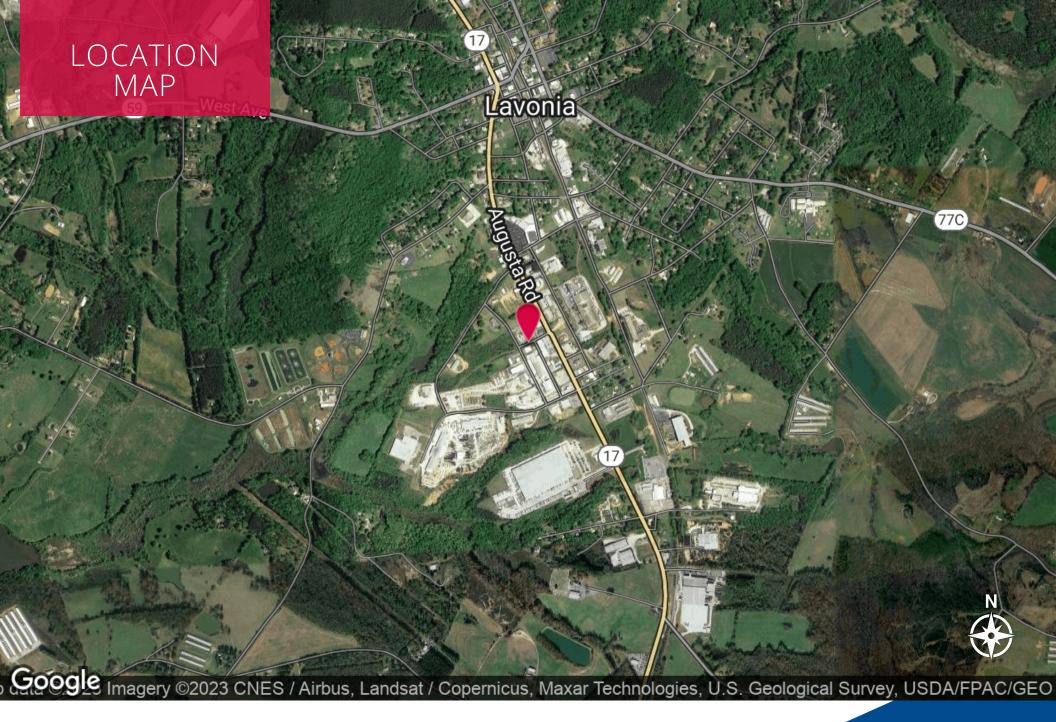
JOWELL THOME





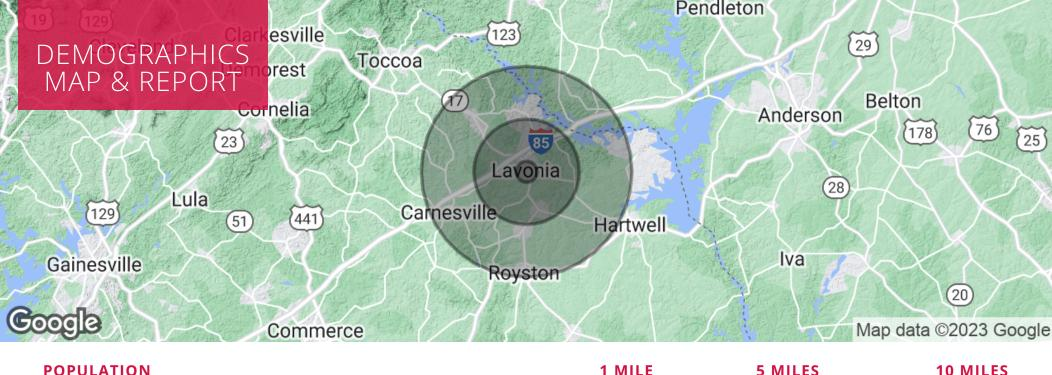
JOWELL THOME





JOWELL THOME





POPULATION	1 MILE	5 MILES	10 MILES
Total Population	517	9,257	31,961
Average Age	36.0	37.4	39.9
Average Age (Male)	30.9	34.6	38.1
Average Age (Female)	38.5	38.6	40.9
HOUSEHOLDS & INCOME	1 MILE	5 MILES	10 MILES
Total Households	203	3,480	12,329
# of Persons per HH	2.5	2.7	2.6
Average HH Income	\$46,973	\$48,571	\$49,818
Average House Value	\$126,689	\$163,887	\$169,851

^{*} Demographic data derived from 2020 ACS - US Census

JOWELL THOME

