

### 5000 SF AND 6000 SF WAREHOUSE SPACE IN THE HEART OF L.I.C.

CAN BE LEASED SEPERATELY OR COMBINED FOR A TOTAL OF 11,000 SF





## PROPERTY OVERVIEW

BUILDING SIZE: 5000 OR 6000 SF (11,000 SF COMBINED)

LOT SIZE: 11,000 SF ZONING CODE: M1-3

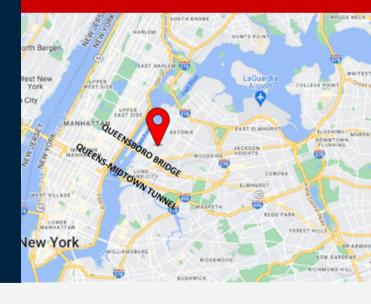
PROPERTY TYPE: INDUSTRIAL

### ADDITIONAL PROPERTY INFO

- COLUMN FREE
- 19-20' CEILINGS
- 1 X 14' DRIVE IN GATE PER UNIT
- WALKING DISTANCE TO SUBWAYS



# CENTRALLY LOCATED NEAR MAJOR ROADWAYS WALKING DISTANCE TO SUBWAYS



### **CONTACT AGENT**

#### **EITAN HAKAMI**

1-917-716-7751 (Mobile) 1-718-786-5050 x215 (Office) Ehakami@Greiner-maltz.com

