## Tallahassee Medical Office Building Lease 2617 Mitcham Drive Unit 101 Tallahassee, Florida 32308





Exclusively Offered By
Jeff Billingsley
Broker-Associate
850 668-3333 or 850 556-2147
jbillingsley@johnnybluerealty.com

While this information is deemed to be correct, no guarantee is given as to its accuracy. Buyer should independently verify all information.

All Photos are the Property of Craig Commercial Realty and shall not be used or reproduced without permission.

## **Executive Summary**

## 2617 Mitcham Drive Unit 101 Tallahassee, Florida



2617 Mitcham Drive is a medical office building located near Riggins Road and Mahan Drive. Positioned strategically between both regional Hospitals, the property offers an exceptional location for a medical officer user. The Property consists of approximately 2,784 sq. ft. of clinical and administrative office space. The building features a large reception/waiting area for patients, as well as spacious exam rooms, private offices for physicians, staff break area, and multiple restrooms. The property is located close to restaurants, retailers, financial institutions, other professional and medical offices, and sought after residential neighborhoods.

- 2,784 sq. ft. +/-
- Built in 2006
- Close to TMH and CRMC
- 8 Exam Rooms, 3 Private
   Offices, Clinical Work Station,
   Dual Check In/Check Out,
   Kitchen, and Large Waiting
   Area.
- Monument Signage


- 3 Restrooms
- Ample Cross Easement Parking
- Move In Ready
- Proximity to Rapidly Growing
   East Side of Tallahassee







For Lease @ \$20.00 per sq. ft. (with Tenant Paying Utilities, Janitorial, and Sales Tax)





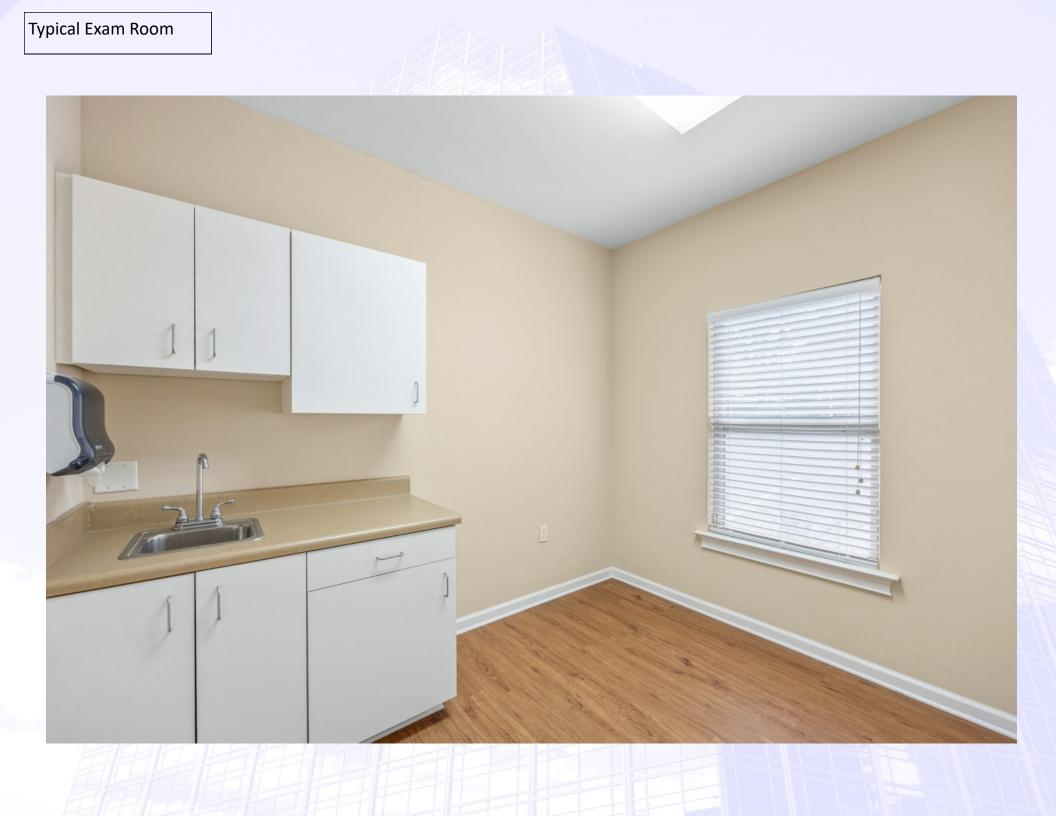


Hallway from Lobby to Exam Rooms



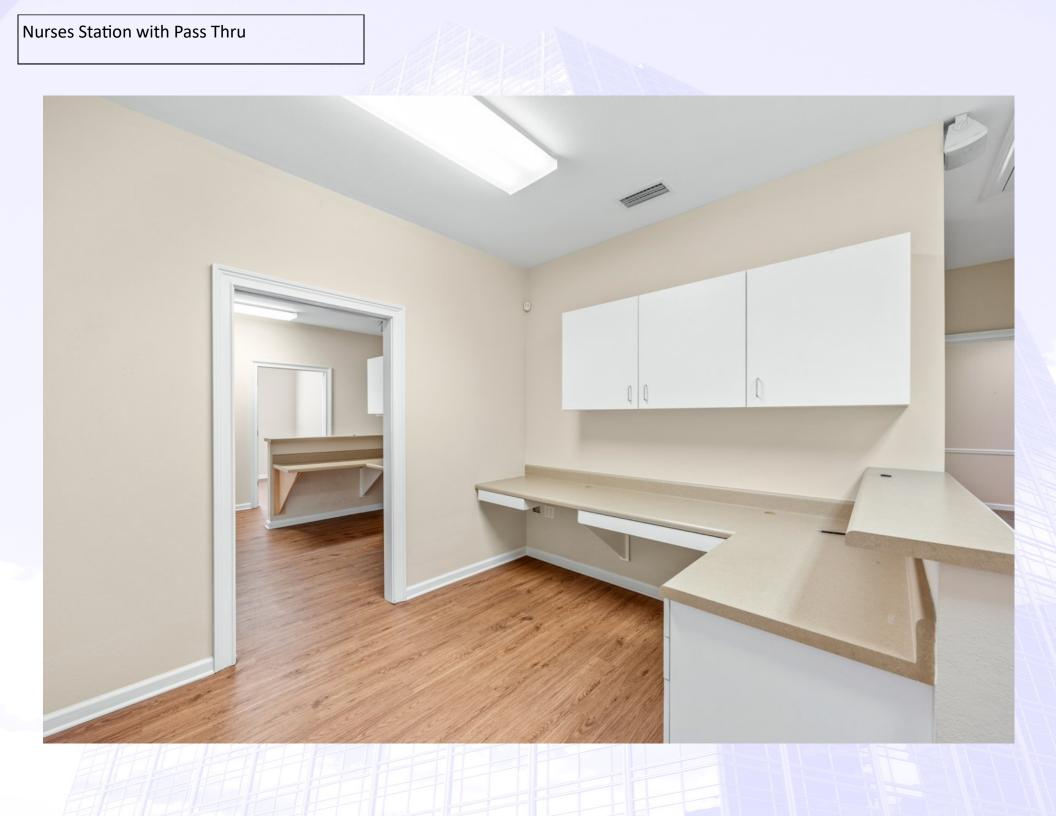
Check In/Check Out Staff Area






Hallways around Nurses Station and Exam Rooms





Restroom (1 of 3)



## 2617 Mitcham Suite 101 Floor Plan

EXIT	Provider Office	Exam 4	Exam 1	Exam 1	Exam 1	Office RR1	
	Breakroom RR3 RR2		Clinical Work Station Re		ception		ENTRANCE
	Provider Office	Exam 4	Exam 3	Exam 2	Exam 1		

2,784 SF Built: 2006 Exam Rooms: 8 Clinical Station: 1 Restrooms: 3 Parking: Shared

Offices: 3