

edgegp.com

LAST SPACE REMAIING

4,000 SF Available

VILLAGE at the MALL

7606-7654 Mall Road, Florence, KY 41042



Property Details:

- Strong national tenancy in the heart of the Florence retail corridor
- · Locally managed center with low tenant turnover

Retailers in the corridor:

FLORENCE MALL

TJ-MODÝ(HomeGoods













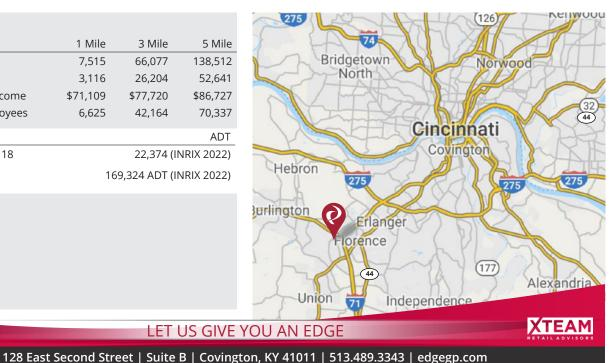




Demographics:					
2021 Estimates	1 Mile	3 Mile	5 Mile		
Population	7,515	66,077	138,512		
Households	3,116	26,204	52,641		
Average Household Income	\$71,109	\$77,720	\$86,727		
Total Number of Employees	6,625	42,164	70,337		
Traffic Counts:			ADT		
Mall Road South of KY 18	22,374 (INRIX 2022)				
I-75 / I-71	10	169,324 ADT (INRIX 2022)			

Contact: **Zachary Schunn**

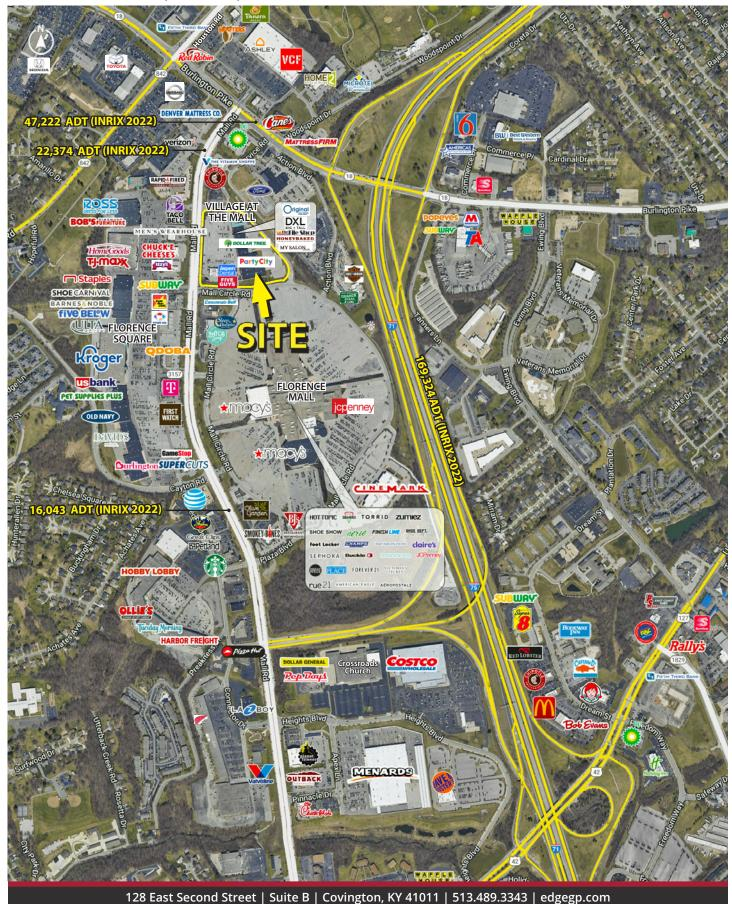
513.489.3343 x5 zschunn@edgegp.com





VILLAGE at the MALL

7606-7654 Mall Road, Florence, KY 41042

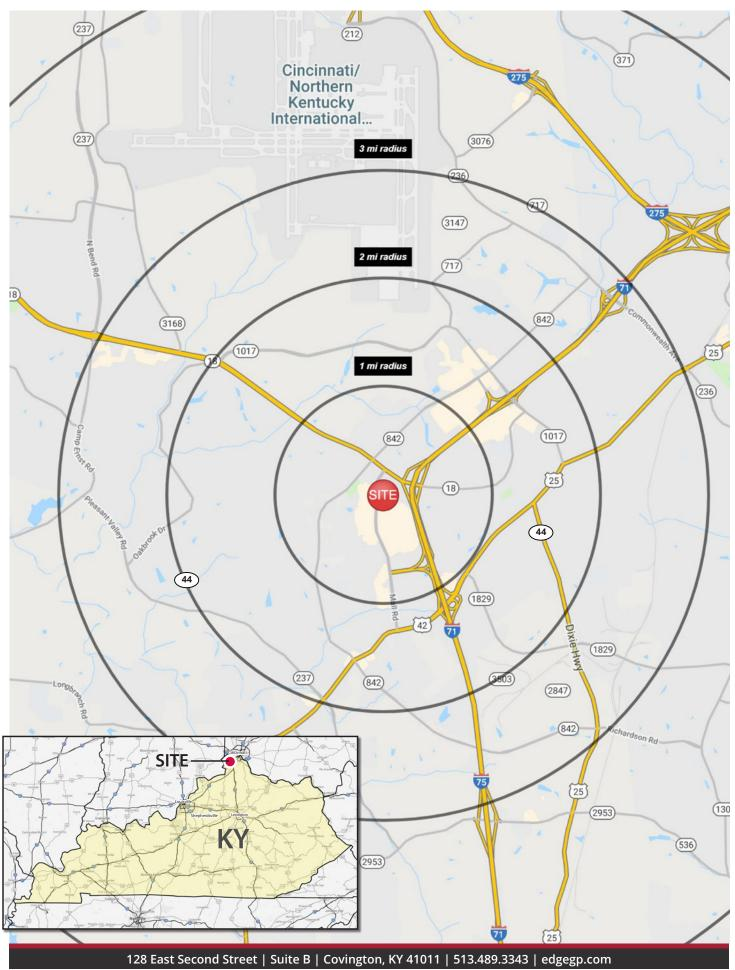




VILLAGE at the MALL

7606-7654 Mall Road, Florence, KY 41042

000	-7054	Maii Roau, Fioreir	CE, NT 410	42	
	Suite	Tenant	Area		
	7606 A	My Salon Suites	5,000 SF		
	7606 B	AT LOI	4,800 SF		
	7614	Dollar Tree	10,500 SF		
	7622	AVAILABLE	4,000 SF		
	7630	Original Mattress Factory	3,300 SF		
	7634-40	DXL Men's Apparel	5,873 SF		
	7642	Honeybaked Ham	4,000 SF		
	7646	Party City	18,095 SF		
	7654A	The Tile Shop	27,752 SF		
	7656	Aspen Dental	3,200 SF		
	7656 A	Five Guys	2,500 SF		
	7516	Chipotle	Outparcel		
	7508	Vitamin Shoppe	3,594 SF		
		TOTAL GLA	92,614 SF	AVAILABLE Original	
		Ammon Kell		MY SALON Party City Party City A Party Cit	
2 €)			MALL ROAD	*



Summary Profile

2000-2010 Census, 2021 Estimates with 2026 Projections Calculated using Weighted Block Centroid from Block Groups



Lat/Lon: 39.0004/-84.652

Village at the Mall - 7606 Mall Rd	1 mi	3 mi	5 mi
Florence, KY 41042	radius	radius	radius
Population			
2021 Estimated Population	7,515	66,077	138,512
2026 Projected Population	7,863	69,530	144,473
2010 Census Population	6,187	59,825	126,013
2000 Census Population	5,315	48,565	104,567
Projected Annual Growth 2021 to 2026	0.9%	1.0%	0.9%
Historical Annual Growth 2000 to 2021	2.0%	1.7%	1.5%
2021 Median Age	42.2	37.9	37.4
Households			
2021 Estimated Households	3,116	26,204	52,641
2026 Projected Households	3,274	27,625	55,067
2010 Census Households	2,609	23,790	47,954
2000 Census Households	2,159	19,254	39,600
Projected Annual Growth 2021 to 2026	1.0%	1.1%	0.9%
Historical Annual Growth 2000 to 2021	2.1%	1.7%	1.6%
Race and Ethnicity			
2021 Estimated White	84.2%	85.5%	87.6%
2021 Estimated Black or African American	8.0%	6.1%	4.7%
2021 Estimated Asian or Pacific Islander	3.3%	2.8%	2.5%
2021 Estimated American Indian or Native Alaskan	0.2%	0.2%	0.2%
2021 Estimated Other Races	4.3%	5.3%	4.9%
2021 Estimated Hispanic	3.9%	5.7%	5.5%
Income			
2021 Estimated Average Household Income	\$71,109	\$77,720	\$86,727
2021 Estimated Median Household Income	\$64,067	\$67,412	\$73,843
2021 Estimated Per Capita Income	\$29,546	\$30,867	\$33,028
Education (Age 25+)			
2021 Estimated Elementary (Grade Level 0 to 8)	1.6%	2.1%	2.6%
2021 Estimated Some High School (Grade Level 9 to 11)	6.9%	5.6%	5.2%
2021 Estimated High School Graduate	32.2%	30.5%	29.1%
2021 Estimated Some College	27.5%	25.6%	23.0%
2021 Estimated Associates Degree Only	7.2%	9.0%	9.0%
2021 Estimated Bachelors Degree Only	16.7%	17.6%	19.9%
2021 Estimated Graduate Degree	8.0%	9.7%	11.3%
Business			
2021 Estimated Total Businesses	505	2,748	4,548
2021 Estimated Total Employees	6,625	42,164	70,337

VILLAGE at the MALL

7606-7654 Mall Road, Florence, KY 41042









Contact: Zachary Schunn 513.489.3343 x5

513.489.3343 x5 zschunn@edgegp.com

128 East Second Street Suite B Covington, KY 41011 513.489.3343 edgegp.com

LET US GIVE YOU AN EDGE

