COASTAL LOGISTICS CENTER

150 Judkins Court, Suffolk, VA 23434








PROPERTY SUMMARY

- Cross-Docked building
- Availability from 100,000 SF 610,525 SF
- Expansive trailer parking ratio, including two additional extended paved parking lots
- Easy access to all Port of Virginia terminals and all Major East Coast Transportation Routes
- Situated just 2 miles from amenities in downtown Suffolk







82 Docks Expandable to 175 4 Drive-In Doors



7" Unreinforced (4,000 PSI) Concrete Slab



3,000 AMS 480/227 V

P	
Ŀ	J

324 Auto Parking 386 Trailer Parking

AVAILABILITY AERIAL

100,000 SF - 610,525 SF

LEASED

300,000 SF 200,000SF



Acreage Coastal Logistics Center

consists of

71.117 Acres



Extd Parking The extended parking offers an additional 164 spaces



Options Available square feet ranges from 100,000 SF to 610,525 SF



Distance Under a 30 minute drive to access The Ports of Virginia

DDITIONAL PARKING



DRIVE TIMES

8 HOUR POPULATION 78.2 MILLION

11 HOUR POPULATION
126.9 MILLION



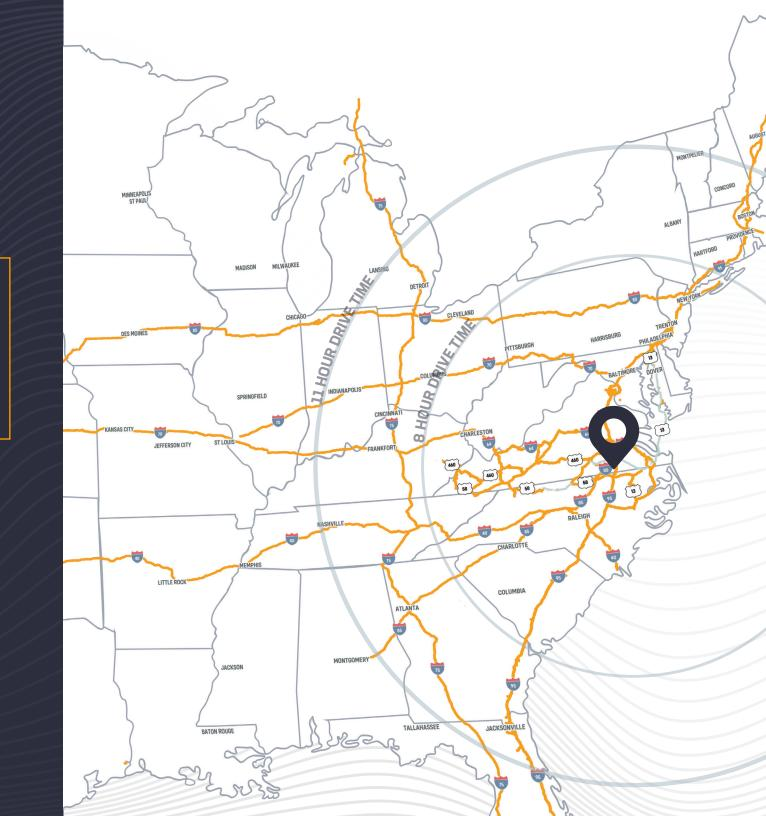
Easy access to major interstates




29 mins to Virginia International Gateway



40 mins to Norfolk International Terminal





THE PORT OF VIRGINIA







Central rail yard expansion to accommodate 455k additional teus annually



Annual Rail Capacity 1.8m Teus




U.S. East Coast deepest, widest channels



Total annual capacity 5.8m TEUS by 2027



Powered by 100% clean energy



© 2024 CBRE, Inc. All rights reserved. This information has been obtained from sources believed reliable but has not been verified for accuracy or completeness. CBRE, Inc. makes no guarantee, representation or warranty and accepts no responsibility or liability as to the accuracy, completeness, or reliability of the information contained herein. You should conduct a careful, independent investigation of the property and verify all information. Any reliance on this information is solely at your own risk. CBRE and the CBRE logo are service marks of CBRE, Inc. All other marks displayed on this document are the property of their respective owners, and the use of such marks does not imply any affiliation with or endorsement of CBRE. Photos herein are the property of their respective owners. Use of these images without the express written consent of the owner is prohibited.





150 Judkins Court, Suffolk, VA 23434

100,000 SF - 610,525 SF FOR LEASE

CHRISTOPHER E. TODD

Senior Vice President

P +1 757 448 2132 C +1 757 752 1095 chris.todd@cbre.com

TONY BECK

Senior Vice President

T +1 757 448 2133 C +1 757 289 0963 tony.beck@cbre.com