
# 432 W HIGHLAND AVE, SAN BERNARDINO, CA 92405 432 W HIGHLAND AVE





## **EXECUTIVE SUMMARY**





#### **OFFERING SUMMARY**

Lease Rate:	\$0.85 SF/month (MG)		
Building Size:	4,200 SF		
Available SF:	Unit #432 2,100 SF		
	Unit #434 2,100 SF		
Lot Size:	7,494 SF		
Year Built:	1953		
Zoning:	Commercial General (CG-1)		

#### PROPERTY OVERVIEW

432-434 W Highland Ave San Bernardino 2,100 SF units available at \$0.85 Price/SF MG Lease.

Affordable Retail great for small or first time business owners, Private parking in the rear of the building. All spaces are built out as Shell spaces.

#### **PROPERTY HIGHLIGHTS**


432 W HIGHLAND AVE

432 W HIGHLAND AVE, SAN BERNARDINO, CA 92405





## PROPERTY DESCRIPTION



#### PROPERTY DESCRIPTION

432-434 W Highland Ave San Bernardino 2,100 SF units available at \$0.85 Price/SF MG Lease.

Affordable Retail great for small or first time business owners, Private parking in the rear of the building. All spaces are built out as Shell spaces.

#### **LOCATION DESCRIPTION**

Discover the vibrant surroundings of San Bernardino, CA, where the property is located. Conveniently situated near the lively downtown area and within close proximity to the picturesque San Bernardino Mountains, this bustling neighborhood offers a mix of urban excitement and natural beauty. Enjoy easy access to popular dining destinations, premier shopping centers, and cultural attractions, such as the National Orange Show Events Center and the California Theatre of Performing Arts. With a diverse array of amenities and entertainment options nearby, tenants at the location will experience the perfect blend of work and leisure in this dynamic city.

432 W HIGHLAND AVE

432 W HIGHLAND AVE, SAN BERNARDINO, CA 92405

Sperry - Gateway Group // SPERRYCGA.COM

PROPERTY DESCRIPTION // 3



# **ADDITIONAL PHOTOS**







432 W HIGHLAND AVE

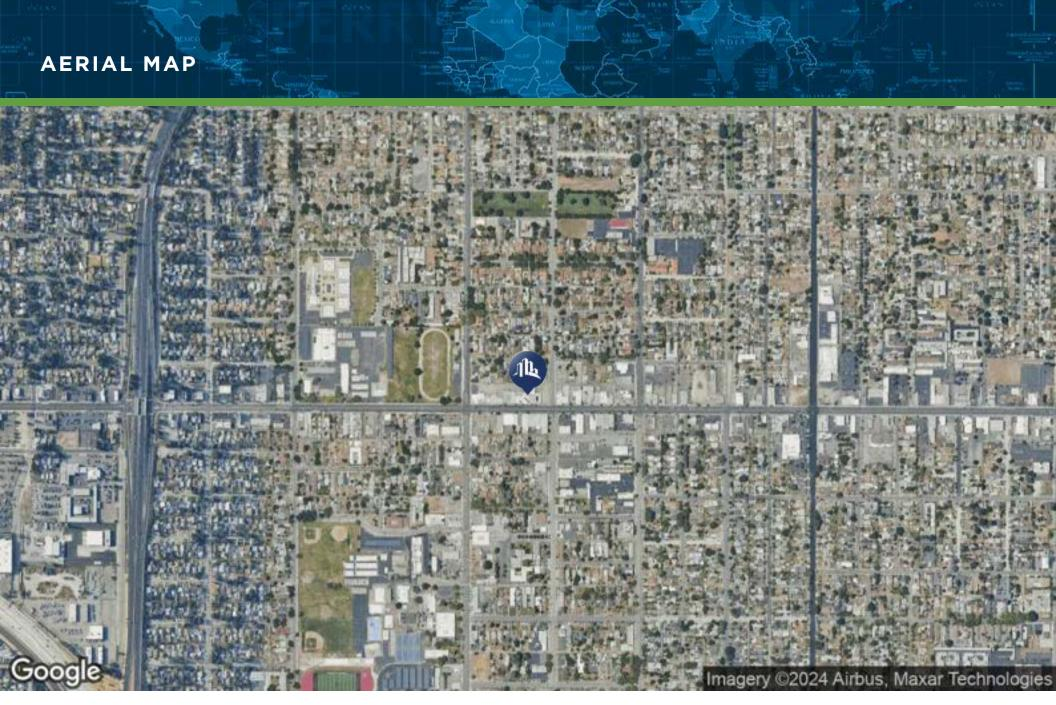
432 W HIGHLAND AVE, SAN BERNARDINO, CA 92405

ADDITIONAL PHOTOS // 4



#### Sperry - Gateway Group // SPERRYCGA.COM

We obtained the information above from sources we believe to be reliable. However, we have not verified its accuracy and make no guarantee, warranty or representation about it. It is submitted subject to the possibility of errors, omissions, change of price, rental or other conditions, prior sale, lease or financing, or withdrawal without notice. We include projections, opinions, assumptions or estimates for example only, and they may not represent current or future performance of the property. You and your tax and legal advisors should conduct your own investigation of the property and transaction.



432 W HIGHLAND AVE

432 W HIGHLAND AVE, SAN BERNARDINO, CA 92405

Sperry - Gateway Group // SPERRYCGA.COM

AERIAL MAP // 5



# LOCATION MAP W 25th St W 25th St W 24th St W 24th St W 23rd St W 23rd St W Highland Ave W Highland Ave N Arrowhead Ave N Pershing Ave N Mountain View Ave W 21st St W 20th St W 20th St Map data @2024

Sperry - Gateway Group // SPERRYCGA.COM

432 W HIGHLAND AVE

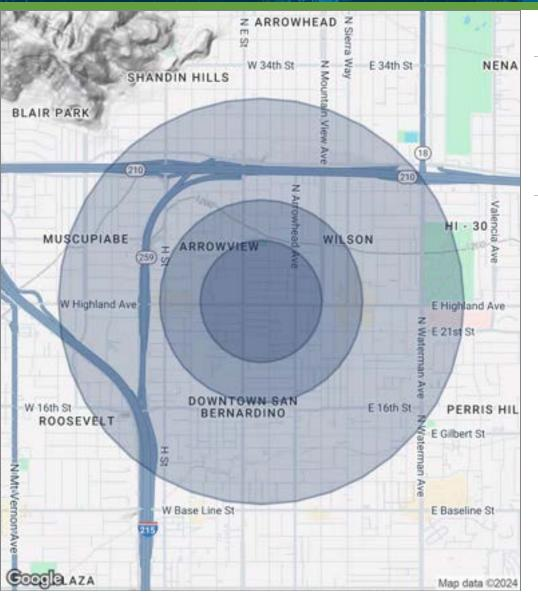
432 W HIGHLAND AVE, SAN BERNARDINO, CA 92405

LOCATION MAP // 6



We obtained the information above from sources we believe to be reliable. However, we have not verified its accuracy and make no guarantee, warranty or representation about it. It is submitted subject to the possibility of errors, omissions, change of price, rental or other conditions, prior sale, lease or financing, or withdrawal without notice. We include projections, opinions, assumptions or estimates for example only, and they may not represent current or future performance of the property. You and your tax and legal advisors should conduct your own investigation of the property and transaction.

# **DEMOGRAPHICS MAP**



POPULATION	0.3 MILES	0.5 MILES	1 MILE
Total population	2,383	6,602	28,116
Median age	34	34	34
Median age (Male)	33	33	33
Median age (Female)	35	35	35
HOUSEHOLDS & INCOME	0.3 MILES	0.5 MILES	1 MILE
HOUSEHOLDS & INCOME  Total households	<b>0.3 MILES</b> 686	<b>0.5 MILES</b> 1,860	<b>1 MILE</b> 7,905
Total households	686	1,860	7,905

<sup>\*</sup> Demographic data derived from 2020 ACS - US Census

432 W HIGHLAND AVE

432 W HIGHLAND AVE, SAN BERNARDINO, CA 92405

Sperry - Gateway Group // SPERRYCGA.COM

DEMOGRAPHICS MAP // 7

