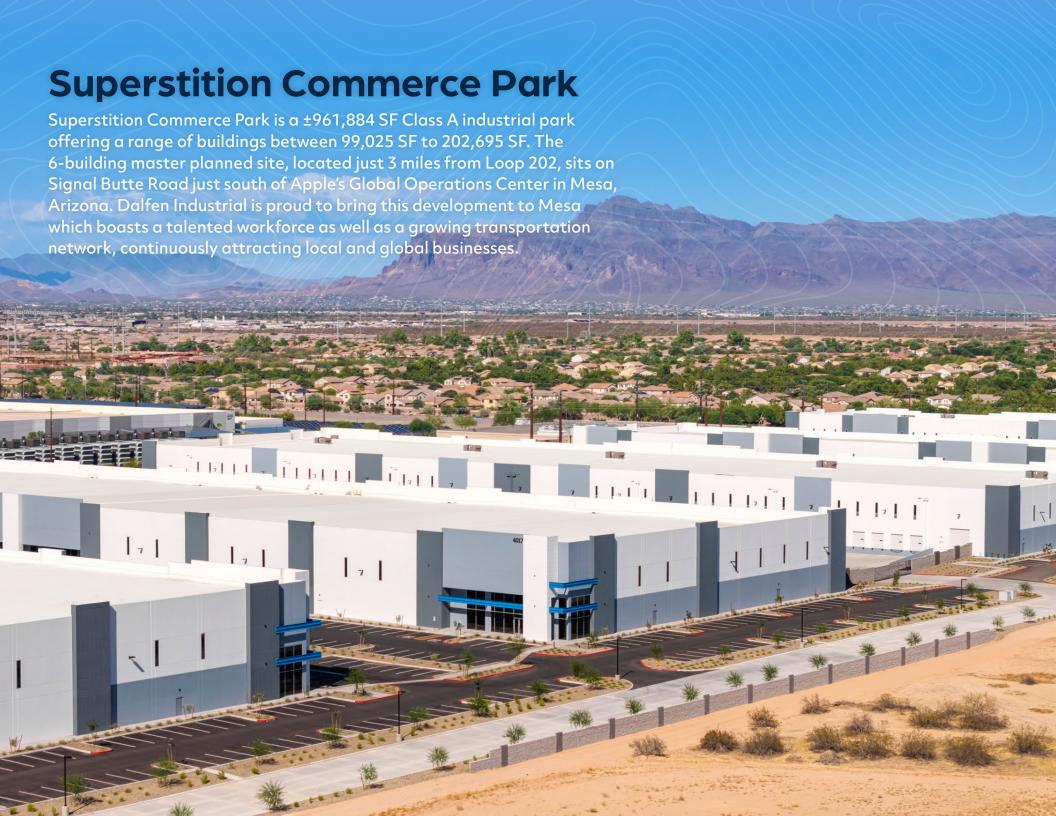
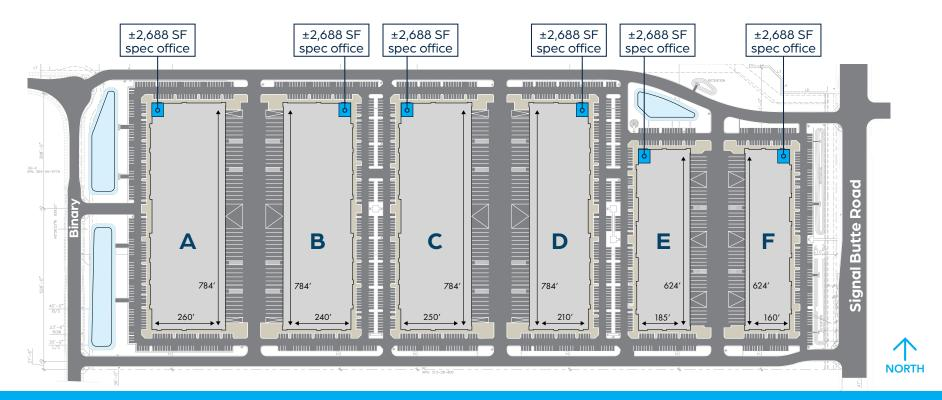


6 Building Industrial Park 4008 S Signal Butte Road, Mesa, AZ







Rent-Ready Work: Spec offices | 100% air conditioned | Dock packages | LED lights | R-30 insulation

Building	Address	Building SF	Office SF	Clear Height	Grade–level Doors	Dock-high Doors	Power (Amps)	Building Depth	Column Spacing	Truck Court	Auto Parking
A	4009 S Binary	202,695	±2,688	36′	4	38	3,600	260′	56′ x 50′ 60′ Speed Bay	200' (Shared)	276
В	4013 S Binary	187,045	±2,688	32′	4//	38	3,600	240′	56' x 60'	200' (Shared)	266
С	4017 S Binary	194,870	±2,688	32′	4	38	3,600	250′	56′ x 50′ 60′ Speed Bay	200' (Shared)	260
D	4016 S Signal Butte Rd	163,603	±2,688	32'	4	38	3,600	210′	56′ x 50′ 60′ Speed Bay	200' (Shared)	221
E	4012 S Signal Butte Rd	114,606	±2,688	32'	6	30	3,000	185′	52′ x 60′	190' (Shared)	229
F	4008 S Signal Butte Rd	99,025	±2,688	32'	6	30	3,000	165′	52′ x 50′ 60′ Speed Bay	190' (Shared)	198



Location Highlights

±3 miles from Loop 202 via Signal Butte Road and Elliot Road

±3 miles from US 60

±3 miles from SR 24

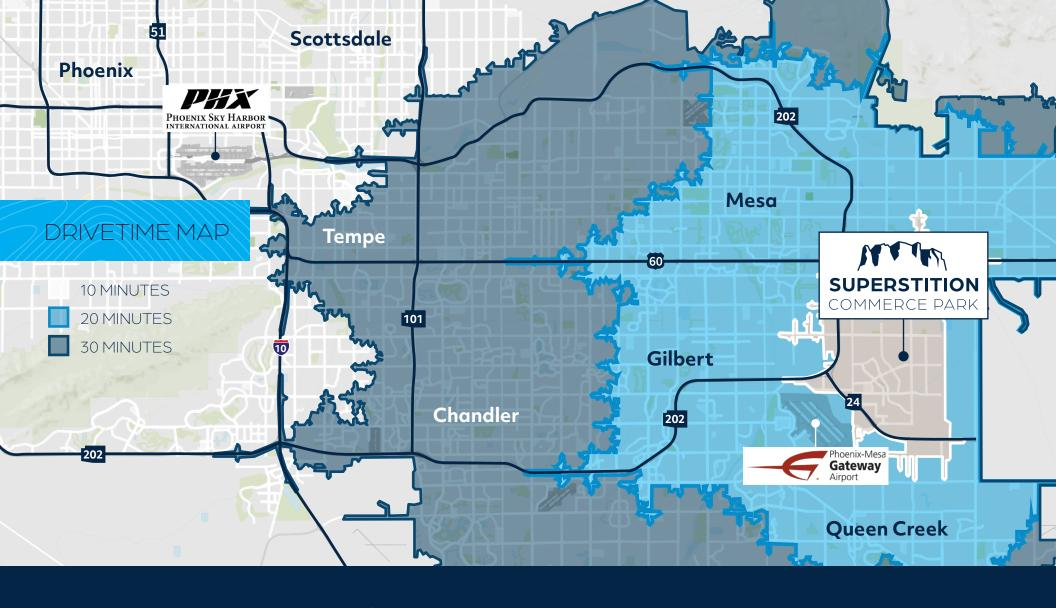
Adjacent to the ±3,200-acre Eastmark Master Planned Community

Proximity to ASU Polytechnic Campus, East Valley Institute of Technology, and Maricopa Community College East Valley Campus





±28.5 miles | ±30 minutes



Area Demographics

233 F	POPULATION					
	10 min	20 min	30 min			
2024.	01 001	F00 007	1 570 047			

	LABOR POPULATIO				
	10 min	20 min	30 min		
2024:	41,807	293,276	844,516		

		10 min	20 min	30 min		
20	024:	\$113,868	\$92,920	\$92,046		



Industry Concentration

within a 30 minute drive

Manufacturing

Firms

1,223 66,563 421

Manufacturing Employees

Transportation Warehouse Firms 37,014

Transportation Warehouse Employees

Education

within Mesa, AZ



90% 30%

Bachelor's Degree or higher



Between 2015 and 2021, Arizona's manufacturing share of Real GDP, a measure of economic output, grew from \$25.2 billion to \$32.8 billion for a rate of 30.4% – more than double the U.S. manufacturing growth rate (14%).

Arizona has added **14,100** jobs in manufacturing over the past year, a growth rate of **7.8%**, more than double the U.S. rate of **3.7%**.

Arizona is ranked **no. 3** in the country for semiconductor manufacturing and **top-5** for aerospace and defense manufacturing employment.





Steve Larsen, SIOR, CCIM

Executive Managing Director +1 602 282 6296 steve.larsen@jll.com Bill Honsaker

Managing Director +1 602 369 6797 bill.honsaker@jll.com Pat Harlan, MCR, SLCR

Senior Managing Director T+1 602 282 6298 pat.harlan@jll.com





Although information has been obtained from sources deemed reliable, neither Owner nor JLL makes any guarantees, warranties or representations, express or implied, as to the completeness or accuracy as to the information contained herein. Any projections, opinions, assumptions or estimates used are for example only. There may be differences between projected and actual results, and those differences may be material. The Property may be withdrawn without notice. Neither Owner nor JLL accepts any liability for any loss or damage suffered by any party resulting from reliance on this information. If the recipient of this information has signed a confidentiality agreement regarding this matter, this information is subject to the terms of that agreement. © 2024 Jones Lang LaSalle IP, Inc. All rights reserved.