



OFFERING SUMMARY

AVAILABLE SF: 750 SF - 5,941 SF

Various Modified Gross Lease Rates - \$12.00 -

\$35.00 SF - Includes

Utilities

D01 - Downtown District

PROPERTY OVERVIEW

Retail/office spaces available for lease! location in the heart of Downtown Robbinsdale, located on the corner of West Broadway and 42nd Ave N. Up to 5,941 square feet available down to 750 square feet. Multiple spaces available for lease at varying modified gross lease rates. There is a city parking lot available for additional parking. This is one of the best corners with the highest visibility in downtown Robbinsdale, so this would be a great location for a retail business.

PROPERTY HIGHLIGHTS

- · Retail/Office Space For Lease
- · Divisible down to 750 Square Feet
- Up to 5,941 Square Feet
- · Utilities Included
- Ample Parking
- Great Location in the heart of Downtown Robbinsdale on the corner of West Broadway and 42nd Ave N
- Popular Neighboring Retailers Nearby

KW COMMERCIAL

ZONING:

LEASE RATE:

10402 73rd Ave N Maple Grove, MN 55369

AMBER LANGE









KW COMMERCIAL 10402 73rd Ave N Maple Grove, MN 55369

















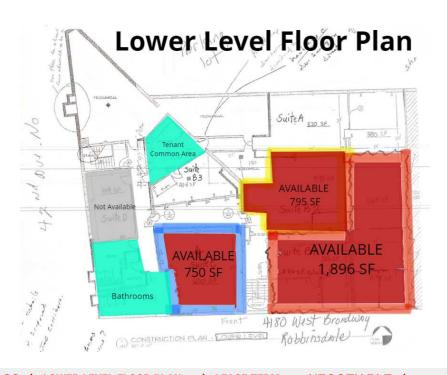






AMBER LANGE



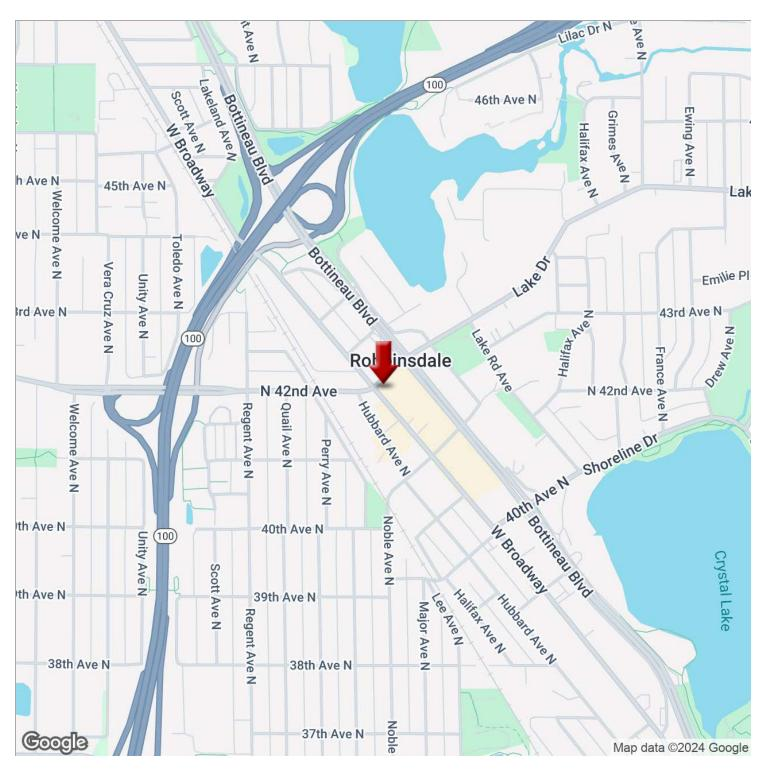


MODIFIED GROSS | LOWER LEVEL FLOOR PLAN | LEASE TERM NEGOTIABLE | \$12.00 SF/YR

KW COMMERCIAL 10402 73rd Ave N

10402 73rd Ave N Maple Grove, MN 55369





KW COMMERCIAL 10402 73rd Ave N

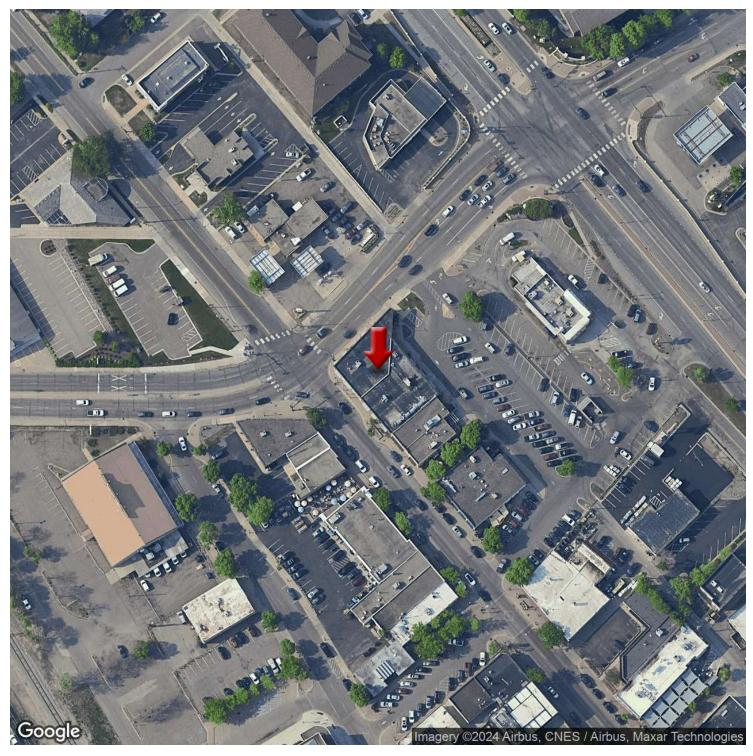
Maple Grove, MN 55369

AMBER LANGE

Broker 0: 763.226.7911 C: 763.226.7911 alange@kwcommercial.com

We obtained the information above from sources we believe to be reliable. However, we have not verified its accuracy and make no guarantee, warranty or representation about it. It is submitted subject to the possibility of errors, ornissions, change of price, rental or other conditions, prior sale, lease or financing, or withdrawal without notice. We include projections, opinions, assumptions or estimates for example only, and they may not represent current or future performance of the property. You and you tax and legal advisors should conduct your own investigation of the property and transaction.





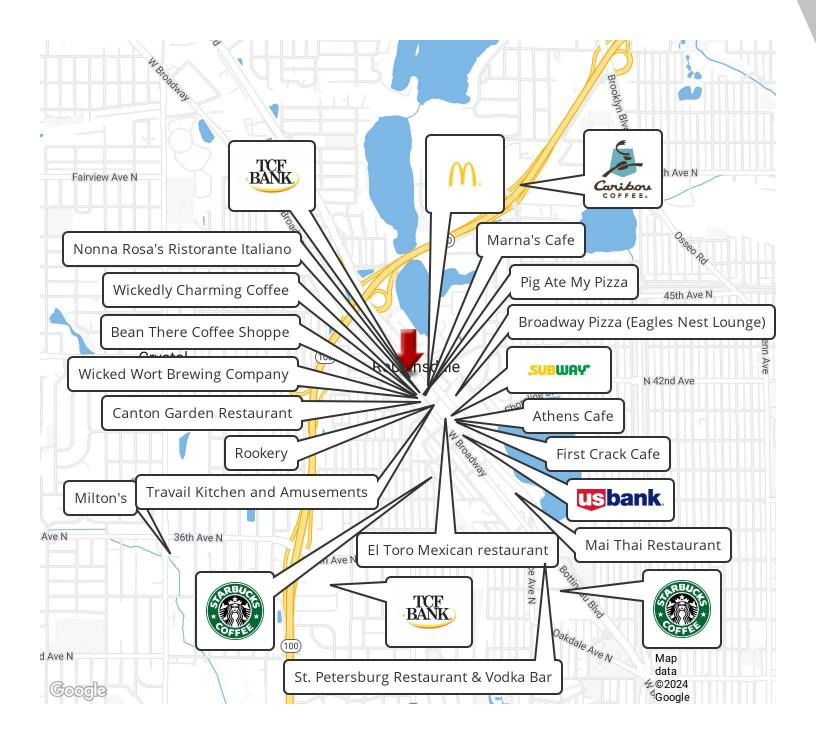
KW COMMERCIAL 10402 73rd Ave N Maple Grove, MN 55369

AMBER LANGE

Broker 0: 763.226.7911 C: 763.226.7911 alange@kwcommercial.com

We obtained the information above from sources we believe to be reliable. However, we have not verified its accuracy and make no guarantee, warranty or representation about it. It is submitted subject to the possibility of errors, omissions, change of price, rental or other conditions, prior sale, lease or financing, or withdrawal without notice. We include projections, opinions, assumptions or estimates for example only, and they may not represent current or future performance of the property. You and your tax and legal advisors should conduct your own investigation of the property and transaction.



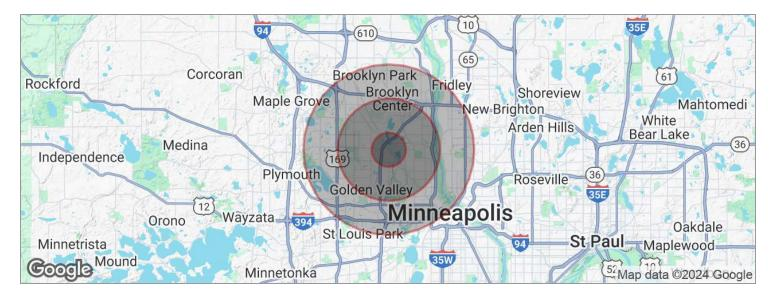


KW COMMERCIAL

10402 73rd Ave N Maple Grove, MN 55369

AMBER LANGE





POPULATION	1 MILE	3 MILES	5 MILES
Total population	14,458	115,982	294,715
Median age	37.5	35.5	34.3
Median age (male)	36.7	34.8	33.3
Median age (Female)	38.0	36.4	35.5
HOUSEHOLDS & INCOME	1 MILE	3 MILES	5 MILES
HOUSEHOLDS & INCOME Total households	1 MILE 6,396	3 MILES 46,034	5 MILES 115,076
Total households	6,396	46,034	115,076

^{*} Demographic data derived from 2020 ACS - US Census

KW COMMERCIAL

10402 73rd Ave N Maple Grove, MN 55369 **AMBER LANGE**