



15053 Ventura Blvd. #101

Sherman Oaks, California 91403

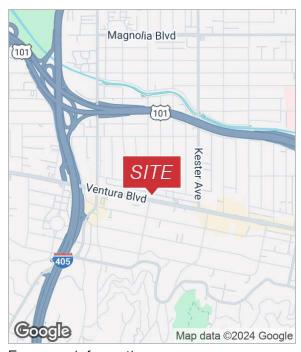
Lease Highlights

- Parking: 4/1,000 Ratio Surface & Subterranean
- · Prime Sherman Oaks Location
- · Signalized Corner
- Excellent Signage Up to 90 Feet of Frontage
- · Strong Demographics

Available Spaces

Spaces	Lease Hate	Size (SF)
101	\$3.75	1.231 SF

No warranty, express or implied, is made as to the accuracy of the information contained herein. This



For more information

Adam Comora

O: 818.742.1610 acomora@naicapital.com | CalDRE #01312271

Todd Rizzardi

O: 310.310.1227 trizzardi@naicapital.com | CalDRE #01506894

naicapital.com

For Lease

15053 Ventura Blvd #101



Adam Comora

818.742.1610 acomora@naicapital.com trizzardi@naicapital.com CalDRE #01312271


Todd Rizzardi

310.310.1227 CalDRE #01506894



For Lease

15053 Ventura Blvd #101



Adam Comora


818.742.1610 acomora@naicapital.com CalDRE #01312271

Todd Rizzardi



For Lease

15053 Ventura Blvd #101



Adam Comora

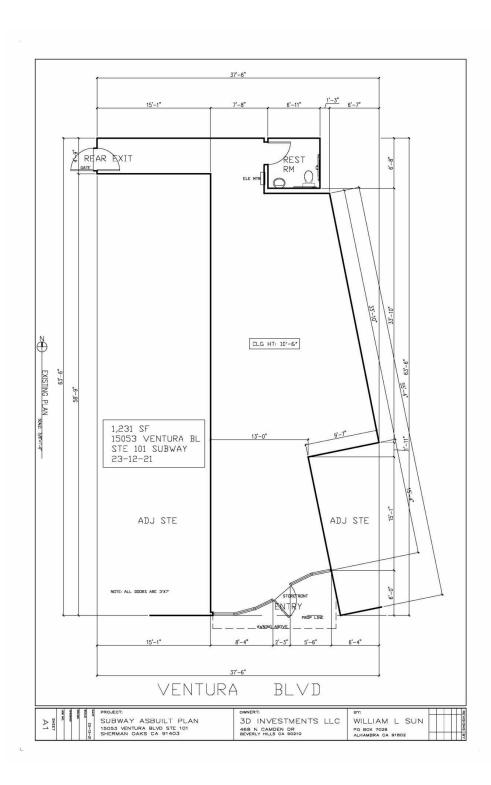
818.742.1610 acomora@naicapital.com trizzardi@naicapital.com CalDRE #01312271

Todd Rizzardi

310.310.1227 CalDRE #01506894

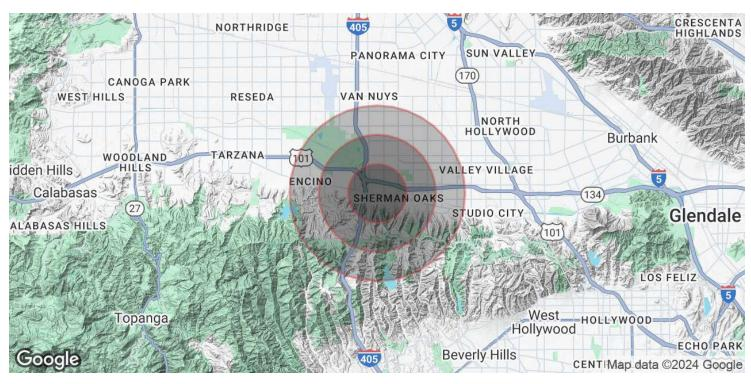


15053 Ventura Blvd #101





15053 Ventura Blvd #101



POPULATION	1 MILE	2 MILES	3 MILES
Total Population	27,439	76,762	159,176
Average Age	42	42	41
Average Age (Male)	41	41	40
Average Age (Female)	43	43	42
HOUSEHOLDS & INCOME	1 MILE	2 MILES	3 MILES
Total Households	13,021	34,460	65,664
# of Persons per HH	2.1	2.2	2.4
Average HH Income	\$153,888	\$160,577	\$145,093
Average House Value	\$1,374,759	\$1,351,932	\$1,257,977

Demographics data derived from AlphaMap

