

INDUSTRIAL SUITE FOR LEASE

±1,200 RSF AVAILABLE









Power: 3 Phase 120/208v 100-200 Amps

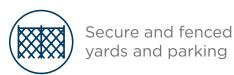


warehouse units

Located in a Qualified HUBZone

16,800 SF









CURRENT AVAILABILITIES				
SUITE	SIZE	DESCRIPTION	LEASE RATE	AVAILABLE
271 Roymar Rd // Suite E	1,200 SF	Warehouse space with Lobby, Private Office, Restroom, & 1 Grade Level Roll-Up Door.	\$1.60 / SF + *Est. NNN	NOW

*Est. NNN: \$0.50/SF





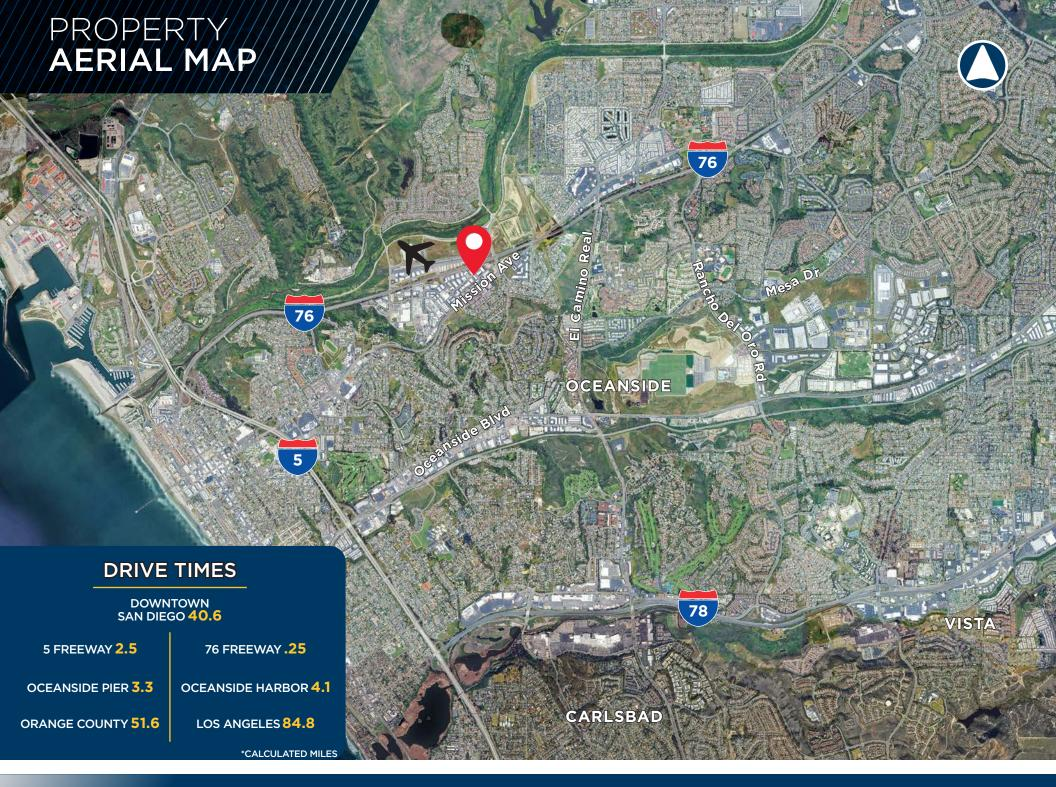


271 ROYMAR ROAD

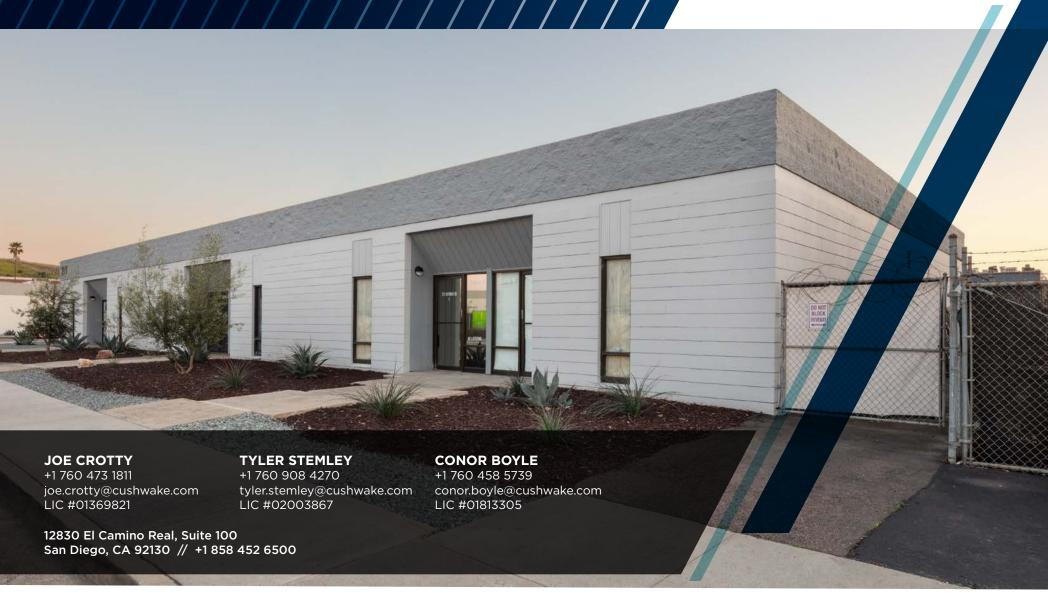
Suite E | ±1,200 RSF

- Available Now
- \$1.60/SF NNN
- One (1) Grade Level Roll-Up Door
- Fenced Parking
- Call Broker to Schedule a Tour









©2024 Cushman & Wakefield. All rights reserved. The material in this presentation has been prepared solely for information purposes, and is strictly confidential. Any disclosure, use, copying or circulation of this presentation (or the information contained within it) is strictly prohibited, unless you have obtained Cushman & Wakefield's prior written consent. The views expressed in this presentation are the views of the author and do not necessarily reflect the views of Cushman & Wakefield. Neither this presentation nor any part of it shall form the basis of, or be relied upon in connection with any offer, or act as an inducement to enter into any contract or commitment whatsoever. NO REPRESENTATION OR WARRANTY IS GIVEN, EXPRESS OR IMPLIED, AS TO THE ACCURACY OF THE INFORMATION CONTAINED WITHIN THIS PRESENTATION, AND CUSHMAN & WAKEFIELD IS UNDER NO OBLIGATION TO SUBSEQUENTLY CORRECT IT IN THE EVENT OF ERRORS.