FORMER ARBY'S

8010 OLD CARRIAGE CT SHAKOPEE, MN 55379





Mhariz Tan | Ashton Sivilay **Bridge Commercial, Inc.**

1101 E 78th St, Suite 300, Bloomington, MN 55420 mharizethebridgecommercial.com | ashtonethebridgecommercial.com (612) 200-0291

DETAILS

LOCATION 8010 Old Carriage Ct Shakopee, MN 55379

PRICE \$2,500,000

COUNTY Scott

YEAR BUILT 2003

TYPE Retail

OCCUPANCY Single Tenant

LANDSIZE 1.18 acres

BUILDING SIZE 3,662 SF

SUBMARKET MN - Southwest







SALE HIGHLIGHTS

- Plentiful Traffic Drivers, Retail and Non-Retail
- Strategically located in an outstanding population growth area
- Extremely high traffic counts per day with very favorable traffic patterns
- Very visible signage
- Spacious parking lot

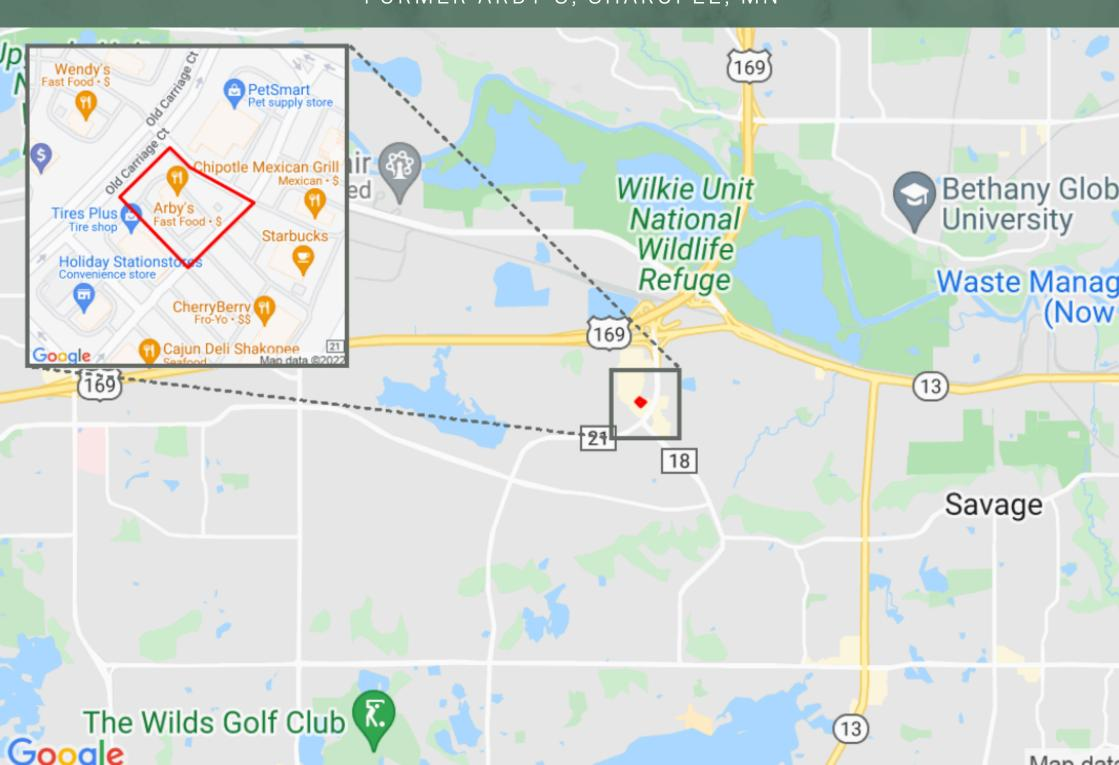












ABOUT SHAKOPEE

Sited on the south bank bend of the Minnesota River, Shakopee and nearby suburbs comprise the southwest portion of Minneapolis-Saint Paul, the sixteenth-largest metropolitan area in the United States, with 3.6 million people. The population of Shakopee was 43,698 at the 2020 census. The Metropolitan Council estimated Shakopee's population at 41,528 as of July 2020.





DEMOGRAPHICS

CITY, STATE

Shakopee, MN

POPULATION

56,617

AVG. HHSIZE

2.57

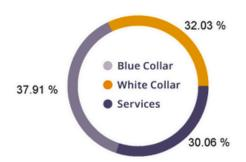
MEDIAN HHINCOME

\$86,381

HOME OWNERSHIP



EMPLOYMENT



55.97 %

1.28 %

EDUCATION

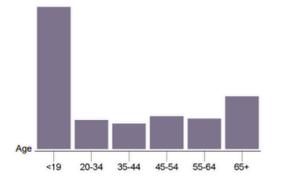
High School Grad: 20.40 %

Some College: 23.24 % Associates: 7.67 %

Bachelors: 46.05 %

GENDER & AGE

49.26 % 50.74 %



RACE & ETHNICITY

White: 60.66 %

Asian: 24.95 %

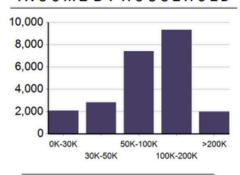
Native American: 0.32 %
Pacific Islanders: 0.00 %

African-American: 7.12 %

Hispanic: 3.39 %

Two or More Races: 3.57 %

INCOME BY HOUSEHOLD



HH SPENDING







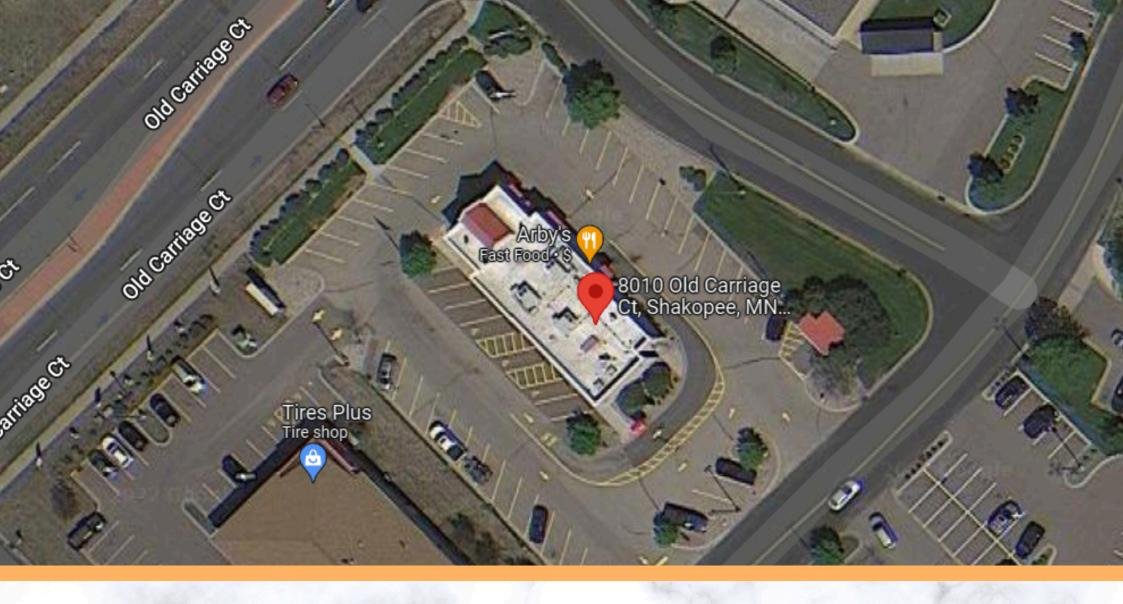






TRAFFIC COUNTS

Old Carriage Ct	1	Penstemon Ln	2	Shakopee Byp	3	Shakopee Byp	4	Shakopee Byp	5
Year: 2022	19,128	Year: 2022	7,250	Year: 2022	7,302	Year: 2022	5,092	Year: 2022	31,099
						Year: 2019	5,100	Year: 2018	37,000
								Year: 2017	28,000
	6		7		8		9		10
Eagle Creek Blvd		Shakopee Byp		W Hwy 101 Frontage R	Rd	Co Rd 21		Co Rd 21	
Year: 2022	9,338	Year: 2021	4,027	Year: 2021	1,865	Year: 2021	1,851	Year: 2021	8,300
	11	Eagle Creek Boulevard	12	Hansen Blvd	13	Crossings Blvd	14	Stagecoach Rd	15
Co Rd 21	11	Eagle Creek Boulevard Muhlenhardt Rd	12	Hansen Blvd Co Rd 21	13	Crossings Blvd Fox Run	14	Stagecoach Rd Boiling Springs Ln	15
Co Rd 21 Year: 2021	3,989		3,137		26,000	_	5,300		
		Muhlenhardt Rd		Co Rd 21		Fox Run		Boiling Springs Ln	1,40
		Muhlenhardt Rd Year: 2021	3,137	Co Rd 21		Fox Run		Boiling Springs Ln Year: 2019	1,400 1,250
		Muhlenhardt Rd Year: 2021 Year: 2017	3,137 3,400	Co Rd 21		Fox Run		Boiling Springs Ln Year: 2019 Year: 2015	1,400 1,250 1,350
Year: 2021	3,989	Muhlenhardt Rd Year: 2021 Year: 2017 Year: 2015	3,137 3,400 2,950	Co Rd 21 Year: 2019	26,000	Fox Run Year: 2019	5,300	Boiling Springs Ln Year: 2019 Year: 2015 Year: 2007	1,40 1,25 1,35
Year: 2021 Stagecoach Rd	3,989	Muhlenhardt Rd Year: 2021 Year: 2017 Year: 2015 Riverside Dr	3,137 3,400 2,950	Co Rd 21 Year: 2019 Shakopee Byp	26,000	Fox Run Year: 2019 Shakopee Byp	5,300	Boiling Springs Ln Year: 2019 Year: 2015 Year: 2007	1,40 1,25 1,35
Year: 2021 Stagecoach Rd 13th Ave E	3,989	Muhlenhardt Rd Year: 2021 Year: 2017 Year: 2015 Riverside Dr Grove Dr	3,137 3,400 2,950	Co Rd 21 Year: 2019 Shakopee Byp Co Rd 21	26,000	Fox Run Year: 2019 Shakopee Byp Co Rd 21	5,300	Boiling Springs Ln Year: 2019 Year: 2015 Year: 2007 13th Ave Stagecoach Rd	1,40 1,25 1,35





Mhariz Tan | Ashton Sivilay **Bridge Commercial, Inc.**

1101 E 78th St, Suite 300, Bloomington, MN 55420 mharizethebridgecommercial.com | ashtonethebridgecommercial.com (612) 200-0291