

32 INTERSECTION ST HEMPSTEAD, NY 11550



PROPERTY INFORMATION

LOCATION On Intersection St & Sealy Ave

AVAILABLE SF 10,000

DIMENSION 50'x200'

ZONING Commercial

COMMUTER RAIL



LEASE PRICE > \$18 PSF

FEATURES

- 14' +/- Ceiling Height
- Column-Free
- 1 Drive-in
- 1 Loading Dock
- Floor drains throughout
- Emergency Electric
 - Generator
- Heavy Power
- 300 SF Office
- Skylights

For complete offering information or inspection, please contact broker:


ED BRUCKSTEIN
EBRUCKSTEIN@CTNYC.COM
718-986-6587




32 INTERSECTION ST HEMPSTEAD, NY 11550

10,000 SF WAREHOUSE WITH OFFICE

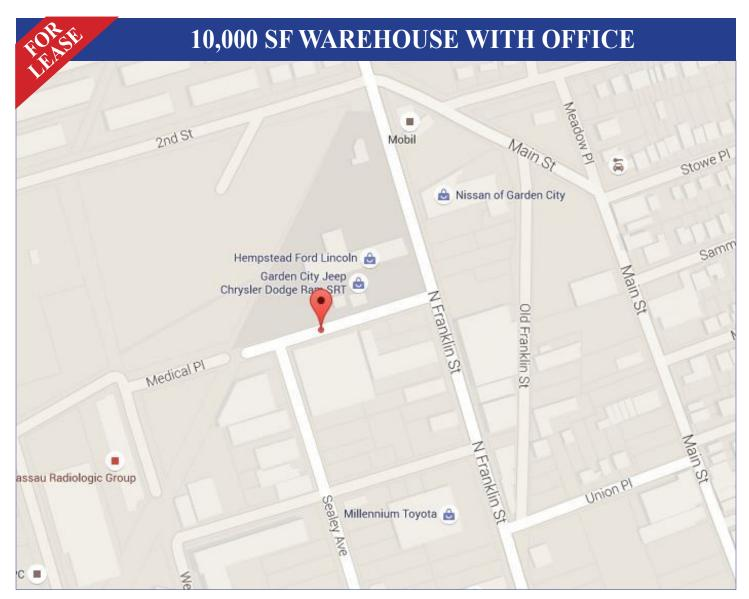








32 INTERSECTION ST HEMPSTEAD, NY 11550



■ COMMUTER RAIL

Hempstead Station Commuter Rail (Hempstead Branch) 🛍 Long Island Rail Road	11 min walk	0.6 mi
Country Life Press Station Commuter Rail (Hempstead Branch) 🛅 Long Island Rail Road	14 min walk	1.0 mi
Garden City Station Commuter Rail (Hempstead Branch) 🗈 Long Inland Rail Road	19 min walk	1.0 mi
West Hempstead Station Commuter Rail (West Hempstead Branch) 🗓 Long Island Rail Road	4 min drive	1.7 mi
Hempstead Gardens Station Commuter Rail (West Hempstead Branch) 🌇 Long Island Rail Road	5 min drive	2.4 mi