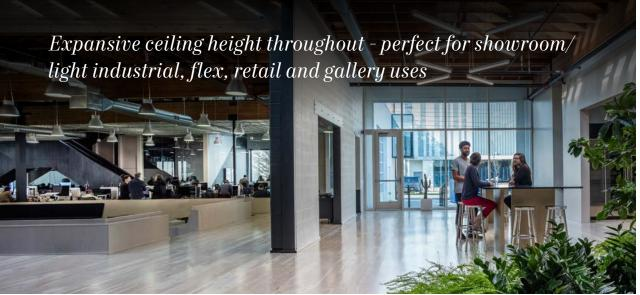
CANOPY

 $\pm 5,995$ - 30,380 SF Creative Commerical Building Available in NW Portland

1250 NW 17TH AVE, PORTLAND, OR 97209







Vibrant creative design centrally located between Portland's Pearl District and Slabtown.

REDEVELOPED	2016
TOTAL BUILDING AREA	±30,380 SF
LOT SIZE	0.80 AC
PARKING	Rare off-street available
ZONING	EG1
DOORS	Two roll-up doors
BIKE PARKING	Private with separate entrance
NATURAL LIGHT	Ample throughout building
OWNERSHIP	Longtime local group with offices in the neighborhood

 $\pm 5,995$ – $30,380\,SF$


\$7.5M

SALE PRICI

AVAILABLE FOR SALE OR LEASE

KIDDER MATHEWS







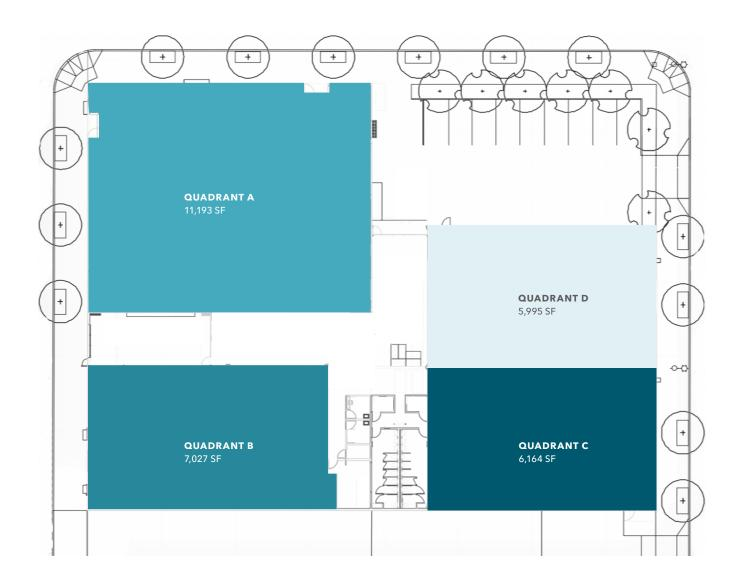




AVAILABLE FOR SALE OR LEASE

KIDDER MATHEWS

FLOOR PLAN



5,995 -30,380 SF

\$7.5M

SALE PRICE

NOW

AVAILABLE

TENANT	SQUARE FOOTAGE
Α	11,193
В	7,027
С	6,164
D	5,995

AVAILABLE FOR SALE OR LEASE

KIDDER MATHEWS

