

# **Walnut Creek Executive Park**



Walnut Creek, CA

New Ownership
Now Leasing & Managed by CCIG

Class A Office Space Available with Free Parking, Upgraded Fitness Center & New Bike Share Program

Available Size Range: 363 SF - 35,463 SF (full building)

\$2.25/ SF/MO Full Service Spaces below 1,000 SF -Lease Rate TBD





#### Mike McGuire

California Capital and Investment Group

925.464.1912

mmcguire@californiagroup.com

DRE Lic 01790296

#### **Gary Bettencourt**

California Capital and Investment Group

**510.610.5178** 

gbettencourt@californiagroup.com

DRE Lic 00880217

reliable. It is provided without any representation, warranty, or guarantee, expressed or implied, as to its accuracy. Owners and prospective Buyers should conduct an independent investigation and verification of all matters deemed to be material, including but not limited to statements and analysis of income and expense and estimated loan information. License # 01884028

# Walnut Creek Executive Park Walnut Creek, CA 94598

### LEASE SUMMARY



California Capital & Investment Group is pleased to present the opportunity to lease office space at The Walnut Creek Executive Park located in Walnut Creek, CA. The office park is located at several addresses in Walnut Creek Shadelands Submarket and is spread over 12 buildings. These addresses are 2775-2855 Mitchell Drive, 2730-2880 Shadelands Drive and 2125 Oak Grove Road. The lushly landscaped, 27-acre executive park was developed in phases between 1972 and 1978, with one additional building constructed in 1986. The project consists of 11 two-story and 1 three-story office buildings, with a total of ±449,223 square feet. The Walnut Creek Executive Park benefits from close proximity to an array of dining, retail serviceoriented amenities, the Walnut Creek bike trail and a full service public park. The executive park includes a newly upgraded, on-site workout facility with showers and an on-site café with delivery service. Walnut Creek Executive Park is easily accessed by I-680 and is only 40 minutes from the Oakland Airport and 10 minutes from the Walnut Creek BART station.

### **Property Details**

County: Contra Costa

**Year Built:** ±1987

**Property Size:** ±449,223 SF

**Building Height:** 2 & 3 Stories

**Garden/Campus Style Property Type:** 

**Office Space** 

**Parking Ratio:** Parking Spaces 4/1,000 SF

**Business Park District (B-P)** Zoning:





#### Mike McGuire

California Capital and Investment Group

DRE Lic 01790296



mmcguire@californiagroup.com

### California Capital and

**Investment Group** 

**Gary Bettencourt** 



gbettencourt@californiagroup.com

DRE Lic 00880217

The information supplied herein is from sources we deem


# Walnut Creek Executive Park Walnut Creek, CA 94598

### **PROPERTY HIGHLIGHTS**

- Competitively priced office spaces with turnkey build outs available
- New active ownership and experienced on-site property management
- Upgraded Fitness Center with locker room and shower facilities available 24/7 exclusively for tenants at the property
- Wide variety of layouts from ±300-35,463 (full building) RSF contiguous
- Upgraded common conference center
- New on-site full-service café with delivery
- Convenient BART Shuttle
- Well maintained landscaping
- New Bathroom Finishes
- New Building Lobby Renovations
- Beautiful Mt. Diablo Views
- Plentiful free surface parking
- New user friendly signage
- Extensive window lines











#### Mike McGuire

California Capital and Investment Group



925.4 64.1912



DRE Lic 01790296

#### **Gary Bettencourt**

California Capital and Investment Group



925.464.1848



DRE Lic 00880217

eliable. It is provided without any representation, warrant or purantnee, expressed or implied, as to its accurac Owners and prospective Buyers should conduct or independent investigation and verification of all matter deemed to be material, including but not limited statements and analysis of income and expense an estimated loan information. License # 018846

## Walnut Creek Executive Park









SHADELANDS DRIVE



#### Mike McGuire

California Capital and Investment Group

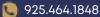
DRE Lic 01790296

**925.464.1912** 

mmcguire@californiagroup.com

#### **Gary Bettencourt**

California Capital and Investment Group





DRE Lic 00880217

The information supplied herein is from sources we deem reliable. It is provided without any represent

### Walnut Creek Executive Park

#### FLOORPLANS Click Building Floor to Access Floorplan

### **Building 1**

2835 Mitchell Drive 32,468 RSF \*No Elevator

B<u>uilding 1 - Floor 1, Suite 103 - 2,655 RSF</u> Building 1 - Floor 1, Suite 110 - 7,747 RSF

### **Building 2**

2815 Mitchell Drive 32,468 RSF

\*No Elevator

#### Building 2 - Floor 1, Suite 118, Floorplan - 2,736 RSF

Building 2 - Floor 2, Suite 209, Floorplan - 2,040 RSF Building 2 - Floor 2, Suite 217, Floorplan - 1,017 RSF Building 2 - Floor 2, Suite 220, Floorplan - 1,356 RSF Building 2 - Floor 2, Suite 225, Floorplan - 937 RSF Building 2 - Floor 2, Suite 255 Floorplan - 1,136 RSF




### **Building 3**

2855 Mitchell Drive 31,270 RSF

\*No Elevator

<u>Building 3 - Floor 2, Suite 215, Floorplan - +/- 1,712 SF</u> <u>Building 3 - Floor 2, Suite 223, Floorplan - 1,946 RSF</u>

Building 3 - Floor 2, Suite 225, Floorplan - 834 RSF



# Building 6

**Building 5** 

2820 Shadelands Drive

Building 5 - Floor 1, Suite 160, Floorplan - 9,821 RSF

2850 Shadelands Drive 35,463 RSF (Full Building)

Building 6 - Floor 1, Suite 100, Floorplan - 10,085 RSF Building 6 - Floor 1, Suite 101, Floorplan - 7,392 RSF Building 6 - Floor 2, Suite 200, (entire second floor) Floorplan - 17,745 RSF

### **Building 9**

2785 Mitchell Drive 35,445 RSF (Full Building)

<u>First Floor - 17,357 RSF (Divisible)</u> Second Floor - 18,088 RSF (Divisible)

### **Building 12**

2125 Oak Grove Rd 75.782 RSF

Building 12 - Floor 1, Suite 128, Floorplan - 2,389 RSF

Building 12 - Floor 3, Suite 301, Floorplan - 4,615 RSF (Divisible)

Building 12 - Floor 3, Suite 328, Floorplan - 1,696 RSF

#### Mike McGuire

California Capital and Investment Group



925.4 64.1912

mmcguire@californiagroup.com
DRE Lic 01790296

### 925.464.1848

gbettencourt@californiagroup.com

DRE Lic 00880217

**Gary Bettencourt** 

California Capital and

Investment Group



reliable. It is provided without any representation, warrant or guarantee, expressed or implied, as to its accuracy. Owners and prospective Buyers should conduct a independent investigation and verification of all matter deemed to be material, including but not limited t statements and analysis of income and expense an estimated loan information. License # 0188462

# Walnut Creek Executive Park Walnut Creek, CA 94598















#### Mike McGuire

California Capital and Investment Group

DRE Lic 01790296

- **925.464.1912**
- mmcguire@californiagroup.com

#### **Gary Bettencourt**

California Capital and Investment Group

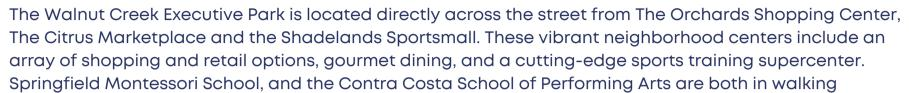
- 925.464.1848
- gbettencourt@californiagroup.com

DRE Lic 00880217

The information supplied herein is from sources we deem reliable. It is provided without any representation warranty, or guarantee, expressed or implied, as to its accuracy. Owners and prospective Buyers should conduct an independent investigation and verification of all matters deemed to be material, including but not limited to statements and analysis of income and expense and

## Walnut Creek Executive Park Walnut Creek. CA 94598

### **LOCATION SUMMARY**



distance. There is also a free direct shuttle service between the Pleasant Hill BART Station and The Walnut Creek Executive Park. The shuttle arrives/departs every 15 minutes and the County Connection Bus stop is only 200 yards from the building.

#### **LOCATION HIGHLIGHTS**

- Located near lively Downtown Walnut Creek
- Quiet & Great Work Environment
- Quick access I-680 Freeway
- 2.8 miles from Pleasant Hill BART Station
- Near Great Restaurants and Shopping
- Walking Distance to The Orchards Shopping Center and The Shadelands Sportsmall

**VISITOR GUIDE** www.visitwalnutcreek.org/explore.com









#### Mike McGuire

California Capital and Investment Group



mmcguire@californiagroup.com

DRE Lic 01790296

#### **Gary Bettencourt**

California Capital and Investment Group



925,464,1848



DRE Lic 00880217

# Walnut Creek Executive Park Walnut Creek, CA 94598

# Location Overview Landmarks and Amenities



2. Jacks Urban Eats

3. Mike Hess Brewing

4.Shadelands Sportsmall

5. Whole Foods Market

6.Citrus Center Shopping Center

7. Sequoia Living Viamonte

8.Panda Express

9. BevMo!

10.Springfield Montessori School

11.reNew You Therapeutic Massage

12.EVgo Charging Station

13.Wells Fargo Bank

14. Chargepoint Charging Station

15. Starbucks

16.Crunch Fitness

17.Orchards Playground





### Mike McGuire

California Capital and Investment Group

DRE Lic 01790296



mmcguire@californiagroup.com



#### **Gary Bettencourt**

California Capital and Investment Group



gbettencourt@californiagroup.com

DRE Lic 00880217

reliable. It is provided without any representation warranty, or guarantee, expressed or implied, as to it accuracy. Owners and prospective Buyers should conduc an independent investigation and verification of all matter deemed to be material, including but not limited to statements and analysis of income and expense and estimated loan information. License # 10184261