
# FOR LEASE

Dick Myers dmyers@vasseurcre.com www.vasseurcre.com



## Perfect Location for Restaurant, Medical, Retail or Office

- Located at the corner of Camp Bowie W. Blvd. and Marquita Drive, 2 blocks west of Alta Mere Drive (Hwy. 183)
- 5,000 SF (+/-) available divisible to 2,500 SF (+/-) and 2,500 SF (+/-)
- 0.58 Acres (+/-) or 25,337 SF (+/-) (Per Survey)
- Zoned "CB-1A" High Density Mixed Use, Camp Bowie Industrial Arts
- Two-story masonry/siding construction
- Built in 1968 and currently in "shell condition" (architect's rendering above)
- 29 parking spaces plus 2 handicap spaces
- 21,860 vehicles per day (+/-) Camp Bowie W. Blvd. 31,400 vehicles per day (+/-) Alta Mere Drive (Per COSTAR)
- 147' of frontage on Camp Bowie W. Blvd.
- Dedicated turn lane, pylon sign and 4 curb cuts
- Finish-out amount will be determined by the credit worthiness of a prospective Tenant and the length of their term
- Lease price to be determined

2931 Oak Park Circle Fort Worth, Texas 76109 (p) 817.335.7575

(f) 817.870.1911

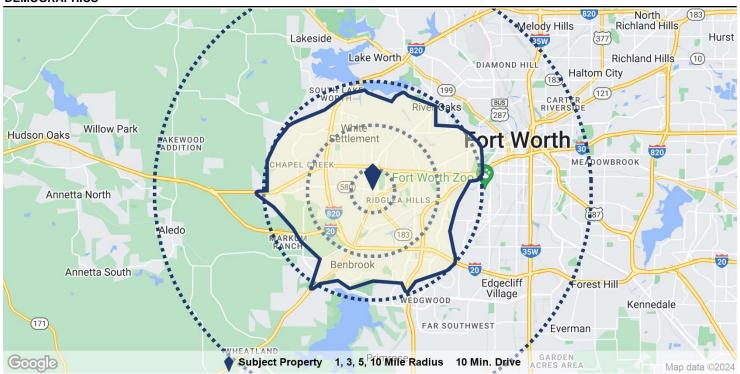




2931 Oak Park Circle Fort Worth, Texas



### **DEMOGRAPHICS**



Population	1 Mile	3 Miles	5 Miles	10 Miles	10 Min. Drive
Population	9,894	89,747	203,739	631,063	187,382
5 Yr Growth	1.7%	2.1%	1.7%	2.4%	5.5%
Median Age	36	37	38	36	38
5 Yr Forecast	37	39	39	37	39
White / Black / Hispanic	81% / 14% / 41%	76% / 17% / 29%	80% / 13% / 25%	76% / 17% / 41%	79% / 14% / 26%
5 Yr Forecast	80% / 14% / 41%	76% / 17% / 29%	80% / 13% / 25%	76% / 17% / 41%	78% / 15% / 28%
Employment	6,675	37,161	102,246	308,304	93,699
Buying Power	\$236.6M	\$2.3B	\$5.9B	\$14.4B	\$5.1B
5 Yr Growth	4.5%	4.1%	3.2%	4.3%	6.9%
College Graduates	18.3%	29.3%	35.2%	25.3%	43.1%
Household					
Households	3,768	39,479	87,417	230,508	80,479
5 Yr Growth	1.7%	2.0%	1.7%	2.5%	5.6%
Median Household Income	\$62,788	\$57,695	\$67,287	\$62,626	\$63,271
5 Yr Forecast	\$64,556	\$58,881	\$68,275	\$63,753	\$64,097
Average Household Income	\$75,873	\$84,931	\$96,999	\$85,270	\$89,386
5 Yr Forecast	\$77,467	\$86,383	\$98,492	\$86,723	\$90,457
% High Income (>\$75K)	39%	37%	44%	40%	42%
Housing					
Median Home Value	\$184,981	\$243,811	\$261,469	\$197,862	\$280,232
Median Year Built	1965	1977	1980	1981	1981
Owner / Renter Occupied	53% / 47%	43% / 57%	52% / 48%	57% / 43%	50% / 50%



# **Income & Spending Demographics**

### 7405 Camp Bowie West Blvd

	1 M	lile	3 Miles		5 Miles		10 Min. Drive	
2023 Households by HH Income	3,768		39,479		87,419		80,479	
<\$25,000	730	19.37%	8,204	20.78%	13,342	15.26%	13,978	17.37%
\$25,000 - \$50,000	771	20.46%	9,430	23.89%	18,968	21.70%	18,686	23.22%
\$50,000 - \$75,000	799	21.20%	7,191	18.21%	16,510	18.89%	13,841	17.20%
\$75,000 - \$100,000	672	17.83%	4,172	10.57%	9,867	11.29%	10,068	12.51%
\$100,000 - \$125,000	284	7.54%	2,939	7.44%	7,592	8.68%	7,393	9.19%
\$125,000 - \$150,000	152	4.03%	1,609	4.08%	5,113	5.85%	4,403	5.47%
\$150,000 - \$200,000	195	5.18%	2,283	5.78%	6,118	7.00%	4,728	5.87%
\$200,000+	165	4.38%	3,651	9.25%	9,909	11.34%	7,382	9.17%
2023 Avg Household Income	\$75,873		\$84,931		\$96,999		\$89,386	
2023 Med Household Income	\$62,788		\$57,695		\$67,287		\$63,271	

	1 Mile		3 Mil	3 Miles		les	10 Min. Drive	
Total Specified Consumer Spending	\$104.5M		\$1.1B		\$2.7B		\$2.3B	
Total Apparel	\$5.9M	5.65%	\$58.8M	5.45%	\$139M	5.21%	\$123.3M	5.32%
Women's Apparel	\$2.2M	2.09%	\$22.4M	2.07%	\$53.8M	2.02%	\$47.2M	2.04%
Men's Apparel	\$1.2M	1.15%	\$11.8M	1.09%	\$28M	1.05%	\$24.6M	1.06%
Girl's Apparel	\$448.8K	0.43%	\$4.4M	0.41%	\$10.2M	0.38%	\$9.1M	0.39%
Boy's Apparel	\$346.8K	0.33%	\$3.3M	0.30%	\$7.5M	0.28%	\$6.9M	0.30%
Infant Apparel	\$303.4K	0.29%	\$3M	0.28%	\$6.9M	0.26%	\$6.3M	0.27%
Footwear	\$1.4M	1.36%	\$14M	1.30%	\$32.6M	1.22%	\$29.2M	1.26%
Total Entertainment & Hobbies	\$15.2M	14.59%	\$162.3M	15.05%	\$399.4M	14.98%	\$349.8M	15.10%
Entertainment	\$1.7M	1.62%	\$15M	1.39%	\$38M	1.43%	\$34.5M	1.49%
Audio & Visual Equipment/Service	\$3.8M	3.63%	\$39.8M	3.69%	\$94.1M	3.53%	\$84.3M	3.64%
Reading Materials	\$147.8K	0.14%	\$1.8M	0.17%	\$4.9M	0.18%	\$4.2M	0.18%
Pets, Toys, & Hobbies	\$2.5M	2.39%	\$26.7M	2.48%	\$67.2M	2.52%	\$58.1M	2.51%
Personal Items	\$7.1M	6.80%	\$78.9M	7.31%	\$195.1M	7.32%	\$168.7M	7.28%
Total Food and Alcohol	\$29.5M	28.24%	\$300.6M	27.87%	\$720M	27.00%	\$637.3M	27.50%
Food At Home	\$15.6M	14.88%	\$152.4M	14.13%	\$357.6M	13.41%	\$323.3M	13.95%
Food Away From Home	\$12.1M	11.55%	\$127.3M	11.80%	\$310.9M	11.66%	\$269.9M	11.65%
Alcoholic Beverages	\$1.9M	1.80%	\$20.9M	1.93%	\$51.5M	1.93%	\$44M	1.90%
			'	'	'	,	,	
Total Household	\$16.1M	15.40%	\$174.5M	16.18%	\$443.7M	16.64%	\$377.8M	16.30%
House Maintenance & Repair	\$3.5M	3.35%	\$31.8M	2.94%	\$84.8M	3.18%	\$73.7M	3.18%
Household Equip & Furnishings	\$6.3M	6.06%	\$68.7M	6.37%	\$170.4M	6.39%	\$146.5M	6.32%
Household Operations	\$4.6M	4.41%	\$53M	4.92%	\$133.6M	5.01%	\$113.4M	4.89%
Housing Costs	\$1.6M	1.57%	\$21M	1.94%	\$54.8M	2.06%	\$44.1M	1.90%



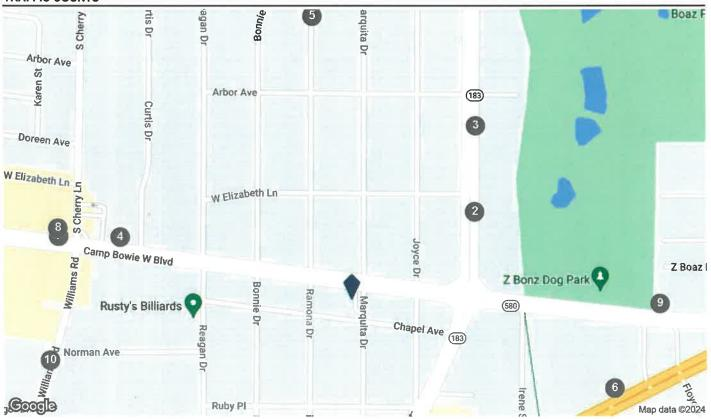
# **Income & Spending Demographics**

### 7405 Camp Bowie West Blvd

	1 Mil	е	3 Mile	es	5 Mile	es	10 Min. [	Orive
Total Transportation/Maint.	\$27.3M	26.08%	\$265M	24.57%	\$664.9M	24.93%	\$576.2M	24.87%
Vehicle Purchases	\$13.7M	13.06%	\$123.9M	11.48%	\$320.7M	12.03%	\$276.6M	11.94%
Gasoline	\$7.9M	7.52%	\$75M	6.96%	\$178.9M	6.71%	\$159.9M	6.90%
Vehicle Expenses	\$445.3K	0.43%	\$6.3M	0.58%	\$15.5M	0.58%	\$12.9M	0.56%
Transportation	\$2M	1.91%	\$26.2M	2.43%	\$67.6M	2.54%	\$55.1M	2.38%
Automotive Repair & Maintenance	\$3.3M	3.16%	\$33.6M	3.11%	\$82.1M	3.08%	\$71.6M	3.09%
Total Health Care	\$4.9M	4.69%	\$50.9M	4.72%	\$125.4M	4.70%	\$111.1M	4.80%
Medical Services	\$2.7M	2.62%	\$28.6M	2.66%	\$71.4M	2.68%	\$62.8M	2.71%
Prescription Drugs	\$1.6M	1.56%	\$16.6M	1.54%	\$40.2M	1.51%	\$36M	1.55%
Medical Supplies	\$538.7K	0.52%	\$5.7M	0.53%	\$13.9M	0.52%	\$12.3M	0.53%
			'					
Total Education/Day Care	\$5.6M	5.36%	\$66.5M	6.17%	\$174.2M	6.53%	\$141.8M	6.12%
Education	\$3.6M	3.42%	\$41.6M	3.86%	\$109M	4.09%	\$89M	3.84%
Fees & Admissions	\$2M	1.94%	\$24.9M	2.31%	\$65.2M	2.45%	\$52.8M	2.28%



### TRAFFIC COUNTS



### **COUNTS BY STREETS**

Collection Street	Cross Street - Direction	Traffic Volume	Count Year	Dist from Subject
1 Altamere Dr	W Elizabeth Ln - N	29,435	2022	0.22 mi
2 Alta Mere Drive	W Elizabeth Ln - N	25,314	2020	0.22 mi
3 Altamere Dr	Arbor Ave - N	31,382	2022	0.31 mi
4 Camp Bowie W Blvd	Curtis Dr - E	21,783	2018	0.35 mi
S Ramona Dr	Slocum Ave - N	783	2018	0.41 mi
6 US Hwy 377	Floyd Dr - NE	7,508	2022	0.42 mi
Camp Bowie West Boulevard	S Cherry Ln - E	21,188	2022	0.44 mi
8 Camp Bowie W Blvd	Cherry Ln - E	20,655	2022	0.45 mi
Camp Bowie W Blvd	Lackland Rd - E	16,524	2022	0.46 mi
10 Williams Rd	Norman Ave - N	6,945	2022	0.46 mi

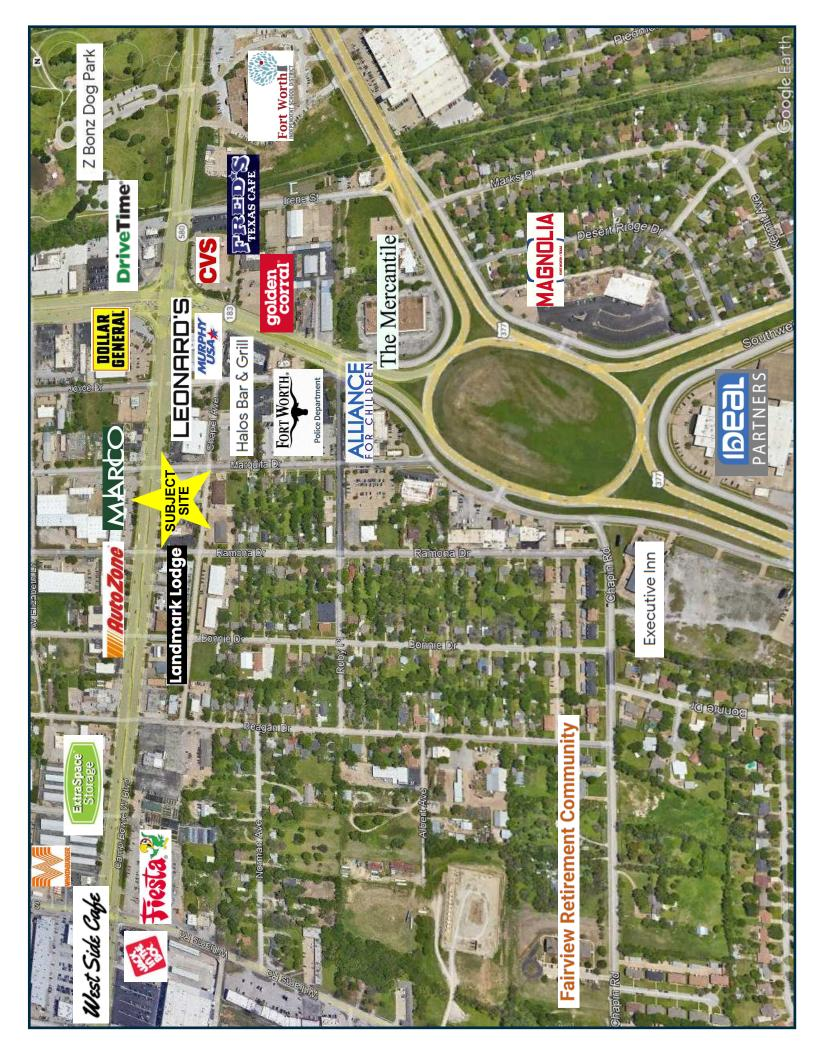


# PLAT MAP

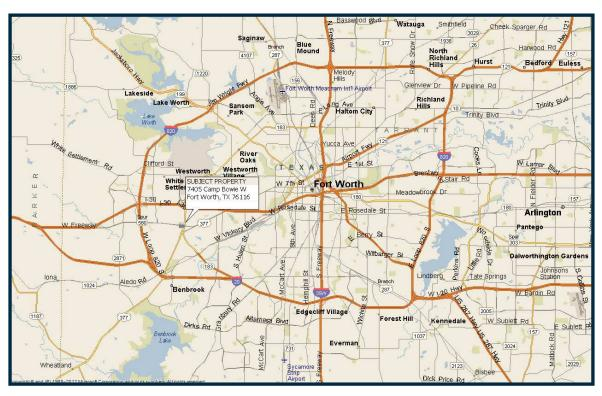


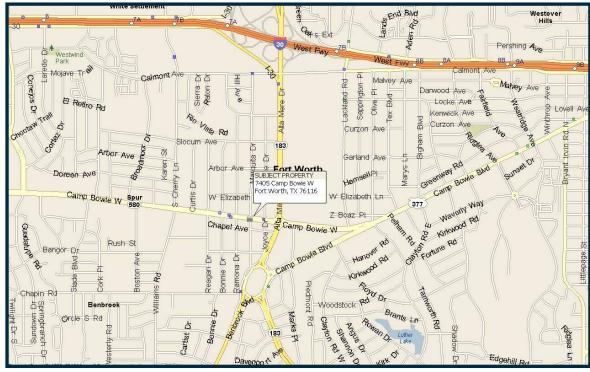
2931 Oak Park Circle Fort Worth, Texas





# **LOCATION MAPS**





2931 Oak Park Circle Fort Worth, Texas



# PROPERTY INFORMATION AND CONDITION STATEMENT

## **Property Information and Condition Statement**

This offering has been prepared solely for informational purposes. It is designed to assist a potential Buyer or Tenant in determining whether it wishes to proceed with an in-depth investigation of the subject property. While the information contained herein is from sources deemed reliable, it has not been independently verified by the Vasseur Commercial Real Estate, Inc., its' affiliate, Seller or Landlord. This document's information is provided subject to errors, omissions and changes in the price or other conditions, prior sale or lease, and is subject to modification or withdrawal from the market.

Any projections and pro forma budgets or any other data contained herein represent best estimates on assumptions considered reasonable under the circumstances. No representations or warranties, expressed or implied, are made that actual results will conform to such projections.

Interested Buyers should be aware that the Seller is selling the Property in "AS IS" CONDITION WITH ALL FAULTS, WITHOUT REPRESENTATIONS OR WARRANTIES OF ANY KIND OR NATURE. Prior to and/or after contracting to purchase, as appropriate, Buyer will be given a reasonable opportunity to inspect and investigate the Property and all improvements thereon, either independently or through agents of the Buyer's choosing.

The Seller reserves the right to withdraw the Property being marketed at any time without notice, to reject all offers, and to accept any offer without regard to the relative price and terms of any other offer. Any offer to buy must be: (i) presented in the form of a non-binding letter of intent; (ii) incorporated in a formal written contract to purchase and sale to be prepared by the Seller and executed by both parties; and (iii) approved by Seller and such other parties who may be an interest in the Property. Neither the prospective Buyer nor Seller shall be bound until the execution of the contract of purchase and sale, which contract shall supersede prior discussions and writings and shall constitute the sole agreement of the parties.

Prospective Buyers and Tenants shall be responsible for their costs and expenses of investigating the Property and all other expenses, professional or otherwise, incurred by them.

2931 Oak Park Circle Fort Worth, Texas





### **Information About Brokerage Services**

11-2-2015

EQUAL HOUSING OPPORTUNITY

Texas law requires all real estate license holders to give the following information about brokerage services to prospective buyers, tenants, sellers and landlords.

### **TYPES OF REAL ESTATE LICENSE HOLDERS:**

- A BROKER is responsible for all brokerage activities, including acts performed by sales agents sponsored by the broker.
- A SALES AGENT must be sponsored by a broker and works with clients on behalf of the broker.

### A BROKER'S MINIMUM DUTIES REQUIRED BY LAW (A client is the person or party that the broker represents):

- Put the interests of the client above all others, including the broker's own interests;
- Inform the client of any material information about the property or transaction received by the broker;
- Answer the client's questions and present any offer to or counter-offer from the client; and
- Treat all parties to a real estate transaction honestly and fairly.

#### A LICENSE HOLDER CAN REPRESENT A PARTY IN A REAL ESTATE TRANSACTION:

AS AGENT FOR OWNER (SELLER/LANDLORD): The broker becomes the property owner's agent through an agreement with the owner, usually in a written listing to sell or property management agreement. An owner's agent must perform the broker's minimum duties above and must inform the owner of any material information about the property or transaction known by the agent, including information disclosed to the agent or subagent by the buyer or buyer's agent.

AS AGENT FOR BUYER/TENANT: The broker becomes the buyer/tenant's agent by agreeing to represent the buyer, usually through a written representation agreement. A buyer's agent must perform the broker's minimum duties above and must inform the buyer of any material information about the property or transaction known by the agent, including information disclosed to the agent by the seller or seller's agent.

AS AGENT FOR BOTH - INTERMEDIARY: To act as an intermediary between the parties the broker must first obtain the written agreement of each party to the transaction. The written agreement must state who will pay the broker and, in conspicuous bold or underlined print, set forth the broker's obligations as an intermediary. A broker who acts as an intermediary:

- Must treat all parties to the transaction impartially and fairly;
- May, with the parties' written consent, appoint a different license holder associated with the broker to each party (owner and buyer) to communicate with, provide opinions and advice to, and carry out the instructions of each party to the transaction.
- Must not, unless specifically authorized in writing to do so by the party, disclose:
  - o that the owner will accept a price less than the written asking price;
  - o that the buyer/tenant will pay a price greater than the price submitted in a written offer; and
  - o any confidential information or any other information that a party specifically instructs the broker in writing not to disclose, unless required to do so by law.

AS SUBAGENT: A license holder acts as a subagent when aiding a buyer in a transaction without an agreement to represent the buyer. A subagent can assist the buyer but does not represent the buyer and must place the interests of the owner first.

#### TO AVOID DISPUTES, ALL AGREEMENTS BETWEEN YOU AND A BROKER SHOULD BE IN WRITING AND CLEARLY ESTABLISH:

- The broker's duties and responsibilities to you, and your obligations under the representation agreement.
- Who will pay the broker for services provided to you, when payment will be made and how the payment will be calculated.

LICENSE HOLDER CONTACT INFORMATION: This notice is being provided for information purposes. It does not create an obligation for you to use the broker's services. Please acknowledge receipt of this notice below and retain a copy for your records.

Vasseur Commercial Real Estate, Inc.	414614	gvasseur@vasseurcre.com	817-335-7575
Licensed Broker /Broker Firm Name or Primary Assumed Business Name	License No.	Email	Phone
Gary Vasseur	158025 gvasseur@vasseurcre.com		817-335-7575
Designated Broker of Firm	License No.	Email	Phone
Gary Vasseur	158025	gvasseur@vasseurcre.com	817-335-7575
Licensed Supervisor of Sales Agent/ Associate	License No.	Email	Phone
Dick Myers	442810	dmyers@vasseurcre.com	817-335-7575
Sales Agent/Associate's Name	License No.	Email	Phone
Buyer/Tena	ant/Seller/Landlo	rd Initials Date	

# SALE/LEASE AMERICANS WITH DISABILITIES ACT AND HAZARDOUS MATERIALS DISCLOSURE

The United States Congress has enacted the Americans With Disabilities Act. Among other things, this act is intended to make business establishments equally accessible to persons with a variety of disabilities; modifications to real property may be required. State and local laws also may mandate changes. The real estate brokers in this transaction are not qualified to advise you as to what, if any, changes may be required now, or in the future. Owners and tenants should consult the attorneys and qualified design professionals of their choice for information regarding these matters. Real estate brokers cannot determine which attorneys or design professionals have the appropriate expertise in this area.

Various construction materials may contain items that have been or may be in the future be determined to be hazardous (toxic) or undesirable and may need to be specifically treated/handled or removed. For example, some transformers and other electrical components contain PCB's and asbestos has been used in components such as fireproofing, heating and cooling systems, air duct insulation, spray-on and tile acoustical materials, linoleum, floor tiles, roofing, dry wall and plaster. Due to prior or current uses of the Property or in the area, the Property may have hazardous or undesirable metals, minerals, chemicals, hydrocarbons, or biological or radioactive items (including electric and magnetic fields) in soils, water, building components, above or below-ground containers or elsewhere in areas that may or may not be accessible or noticeable. Such items may leak or otherwise be released. Real estate agents have no expertise in the detection or correction of hazardous or undesirable items. Expert inspections are necessary. Current or future laws may require clean up by past, present and or/future owners and or/operators. It is the responsibility of the Seller/Lessor and Buyer/Tenant to retain qualified experts to detect and correct such matters and to consult with legal counsel of their choice to determine what provisions, if any, they may wish to include in transaction documents regarding the Property.

	SELLER/LESSOR		BUYER/TENANT
Ву:		Ву:	
Title:		Title:	
Date:		Date:	