**Anchor Space For Lease** 

Walmart

### **Centerpoint Revitalization** 2655 Saviers Rd

## Oxnard, CA, 93033

#### **Property Highlights**

- ±378,578 SF Community Center
- Anchored by Walmart, Superior Grocers, dd's Discounts, and Dollar Tree
- Located at a main on main intersection with significant traffic counts (40,000 CPD)
- Area tenants include El Super, Popeye's, Subway, AutoZone, Harbor Freight Tools, AT&T, and Bank of America
- Excellent opportunity to penetrate a high density trade area with over 209,000 residents and over 57,000 households within a 10-minute drive time
- Over 88% of the population within a 1-mile radius is of Hispanic origin.

Copyright © 2023 Colliers International. Information herein has been obtained from sources deemed reliable, however its accuracy cannot be guaranteed. The user is required to conduct their own due diligence and verification.

### Available: ±20,970 SF (Divisible)

dds

**Rank of America** 

Saviers Rd

#### Contact us: (323) 609 3172

OOLLAR TREE

James Rodriguez Sr. Vice President +1 213 532 3284 james.rodriguez@colliers.com

#### **Michael Bohorquez**

Vice President +1 213 532 3220 michael.bohorquez@colliers.com

#### Sebastian Adrianza

Associate +1 213 532 3270 sebastian.adrianza@colliers.com

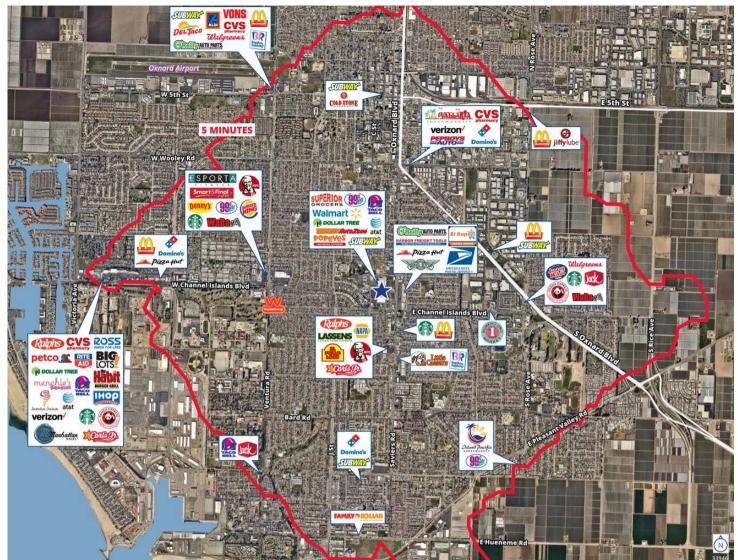


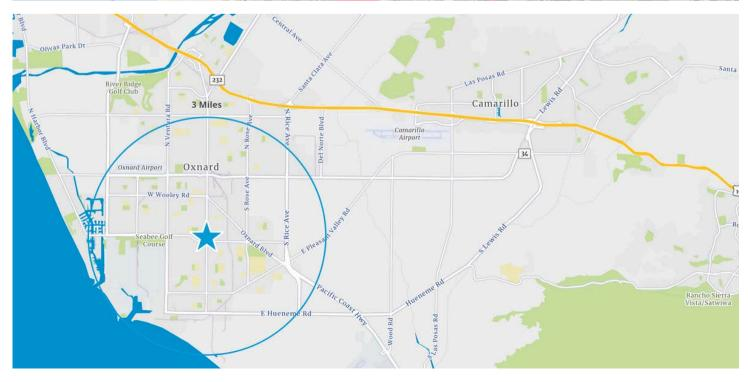
**Colliers International** 865 S. Figueroa St., Suite 3500 Los Angeles, CA 90017

# Site Plan



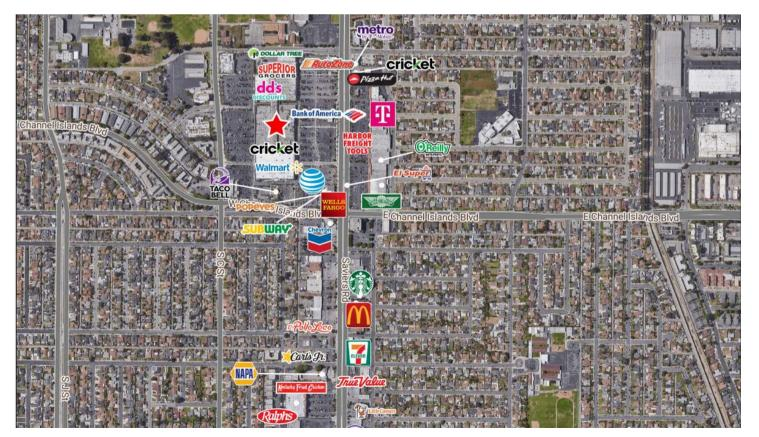
# Location Maps





### Aerials





## Demographics

			15 minutes
Current Year Summary			
Total Population	93,714	209,845	263,219
Total Households	22,642	57,353	75,043
Total Family Households	18,533	44,598	57,413
Average Household Size	4.09	3.62	3.45
Median Age	30.9	32.6	33.1
Population Age 25+	56,049	131,115	166,293
2010-2020 Total Population: Annual Growth Rate (CAGR)	-0.20%	-0.04%	0.26%
2020-2023 Total Population: Annual Growth Rate (CAGR)	-0.61%	-0.18%	0.06%
Five Year Projected Trends: Annual Rate (CAGR)		0.050	0.000
Population	-0.24%	-0.05%	-0.03%
Households	-0.11%	0.08%	0.11%
Families	-0.10%	0.10%	0.12%
Median Household Income	1.91%	2.63%	2.99%
Current Year Population by Sex	47.092	106 703	122.262
Male Population	47,982	106,703	133,262
% Male Female Population	51.2% 45,732	50.9%	50.6% 129,957
% Female	48.8%	103,142 49.2%	49.4%
Current Year Race and Ethnicity	40,070	49,270	49,470
Total	93,714	209,846	263,219
White Alone	18.7%	25.2%	28.4%
Black Alone	1.8%	2.4%	2.5%
	3.8%	3.4%	
American Indian Alone			3.1%
Asian Alone	6.7%	7.3%	7.4%
Pacific Islander Alone	0.3%	0.3%	0.3%
Some Other Race Alone	47.0%	39.7%	36.4%
Two or More Races	21.7%	21.7%	21.9%
Hispanic Origin	82.8%	74.5%	70.1%
Diversity Index	77.9	82.9	84,4
Current Year Educational Attainment			
Total	56,054	131,114	166,298
Less than 9th Grade	25.9%	18.6%	16.4%
9th - 12th Grade, No Diploma	10.1%	7.9%	7.7%
High School Graduate	25.7%	25.0%	24.0%
GED/Alternative Credential	2.2%	2.3%	2.3%
Some College, No Degree	16.6%	17.9%	18.0%
Associate Degree	6.4%	8.0%	8.4%
Bachelor's Degree	10.1%	14.9%	16.5%
Graduate/Professional Degree	3.0%	5.5%	6.7%
Current Year Income and Households Summary			
Median Household Income	\$75,487	\$83,285	\$84,994
Average Household Income	\$92,549	\$106,081	\$109,691
Per Capita Income	\$22,376	\$29,122	\$31,322
Current Year Summary Business Data			
Total Businesses	2,048	5,090	8,671
Total Daytime Population	72,178	172,493	245,995
Daytime Population: Workers	19,411	59,670	105,337
Daytime Population: Residents	52,767	112,823	140,658

### Contact

**James Rodriguez** 

Sr. Vice President +1 213 532 3284 james.rodriguez@colliers.com

Michael Bohorquez

Vice President +1 213 532 3220 Sebastian Adrianza

Associate +1 213 532 3270 michael.bohorquez@colliers.com sebastian.adrianza@colliers.com

This document has been prepared by Colliers International for advertising and general information only. Colliers International makes no guarantees, representations or warranties of any kind, expressed or implied, regarding the information including, but not limited to, warranties of content, accuracy and reliability. Any interested party should undertake their own inquiries as to the accuracy of the information. Colliers International excludes unequivocally all inferred or implied terms, conditions and warranties arising out of this document and excludes all liability for loss and damages arising there from. This publication is the copyrighted property of Colliers International and/or its licensor(s). © 2023. All rights reserved.