

PRESENTED BY:

Andrew Whitby Senior Vice President M:305.608.1970 awhitby@lee-associates.com

Matthew Rotolante, SIOR, CCIM President M:305.490.6526 mrotolante@lee-associates.com

LEE & ASSOCIATES

COMMERCIAL REAL ESTATE SERVICES



PROPERTY SUMMARY

PROPERTY OVERVIEW

Lee & Associates presents a ground lease opportunity for this 1.82-acre (79,453 SF) parcel, offering a prime retail development site with frontage on SR 997 N Krome Ave and US-1 S Dixie Hwy. The entire parcel is available for lease at \$30,000 per month, with the option to lease separately: \$12,500 per month for the north parcel and \$17,500 per month for the south parcel. Popular retailers including Waffle House, Texas Roadhouse, and Aldi surround this high-traffic site positioned behind a busy parking lot adjacent to Harbor Freight. With excellent visibility and accessibility, the property benefits from its location across major retail destinations like The Home Depot, Bravo Supermarket, Krispy Kreme, and Walmart Supercenter, making it an ideal spot for a retail development that aims to capture consistent customer traffic in this thriving commercial corridor.

Located near Downtown Historic Homestead, this out parcel enjoys convenient access to major highways, including US-1 and Florida's Turnpike Extension, both serving as key routes to the Florida Keys. The surrounding area is anchored by big-box retailers such as Publix, Target, and Home Depot, ensuring sustained traffic and consumer interest. This parcel presents a premier opportunity for retail developers to capitalize on the area's robust retail activity and growing customer base.



For more information, please contact one of the following individuals:

MARKET ADVISORS

MATTHEW ROTOLANTE, SIOR, CCIM President 305.490.6526 mrotolante@lee-associates.com

ANDREW WHITBY

Senior Vice President 305.608.1970 awhitby@lee-associates.com

PROPERTY HIGHLIGHTS

- Surrounded by major retailers: Waffle House, Texas Roadhouse, Aldi, Harbor Freight
- Across from The Home Depot, Bravo Supermarket, Krispy Kreme, Walmart Supercenter
- High-traffic location with excellent visibility



Prime Developable Land: 1.82-acre (79,453 SF) Ground lease available for the entire parcel Option to lease separately: North

section & South section



Prime Location:

Frontage on SR 997 N Krome Ave, 1 block from US-1 S Dixie Hwy

LEASE OPTIONS

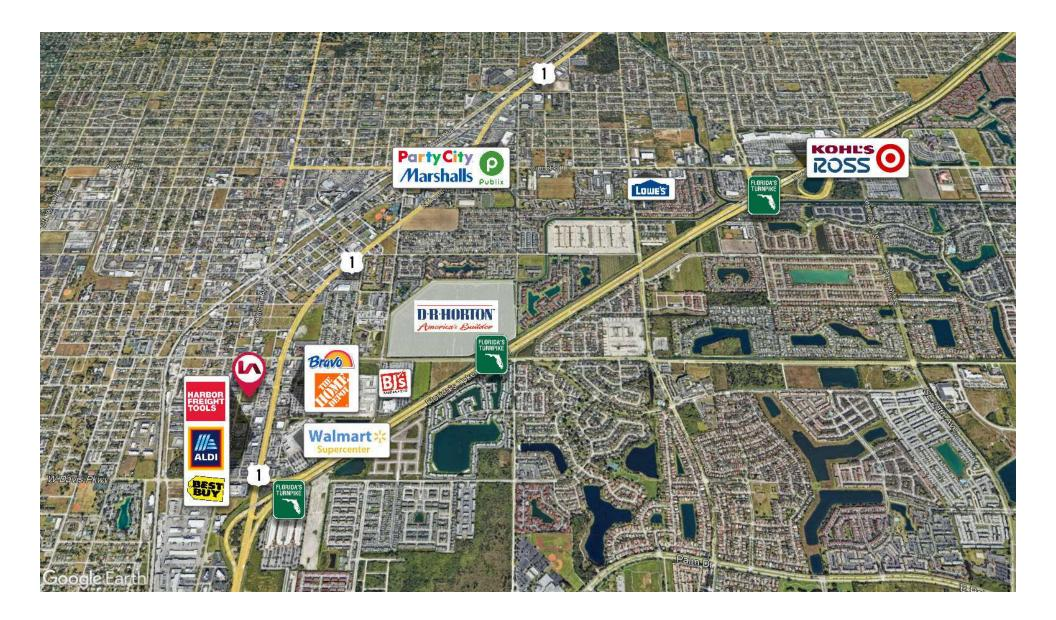


LEASE INFORMATION			
LEASE TYPE:	NNN	LEASE TERM:	Negotiable
TOTAL SPACE:	0.82 - 1.82 Acres	LEASE RATE:	\$12,500.00 - \$30,000.00 per month

AVAILABLE SPACES

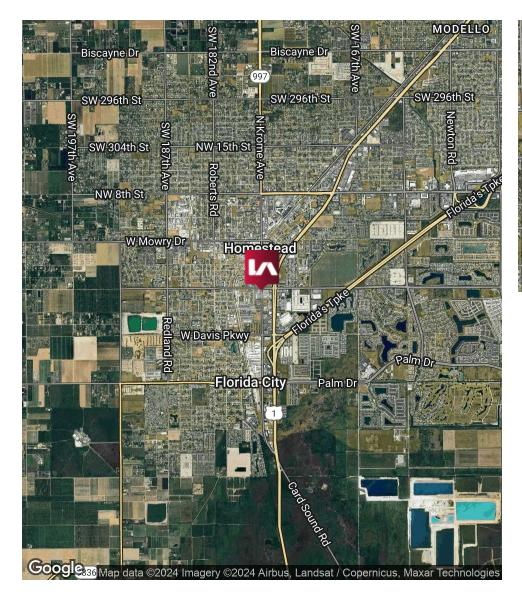
SUITE	TENANT	SIZE (SF)	LEASE TYPE	LEASE RATE
Entire Lot	Available	1.82 Acres	NNN	\$30,000 per month
South Section	Available	1 Acres	NNN	\$17,500 per month
North Section	Available	0.82 Acres	NNN	\$12,500 per month

AREA OVERVIEW



Δ

REGIONAL MAP





LOCATION OVERVIEW

Situated near Downtown Historic Homestead, this parcel offers direct access to US-1 and Florida's Turnpike, key routes to the Florida Keys. Surrounded by major retailers, it benefits from consistent traffic and strong customer appeal.

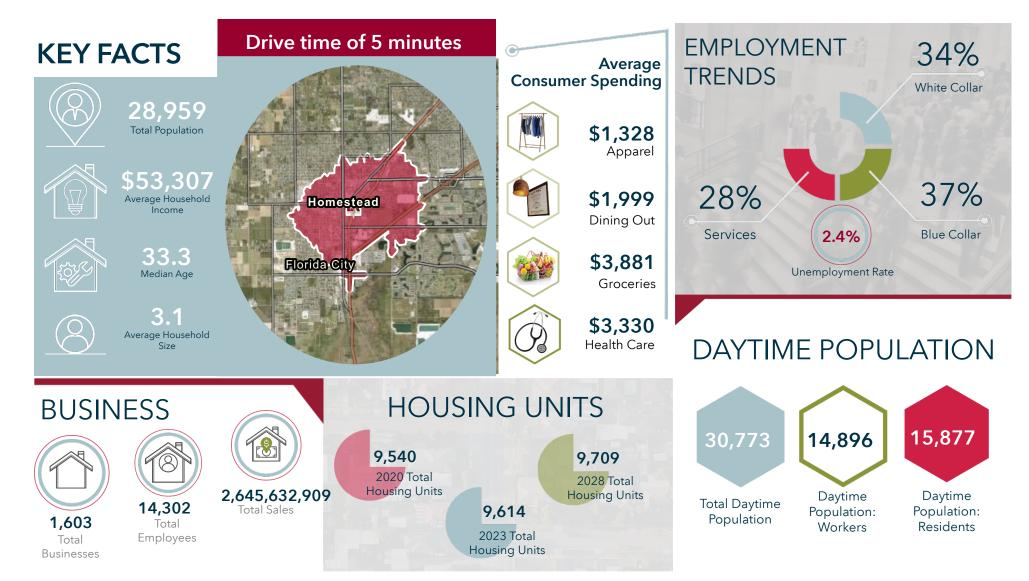
CITY INFORMATION

CITY:	Florida City
MARKET:	South Florida
CROSS STREETS:	US-1 S Dixie Hwy
NEAREST HIGHWAY:	US-1 & Florida's Turnpike

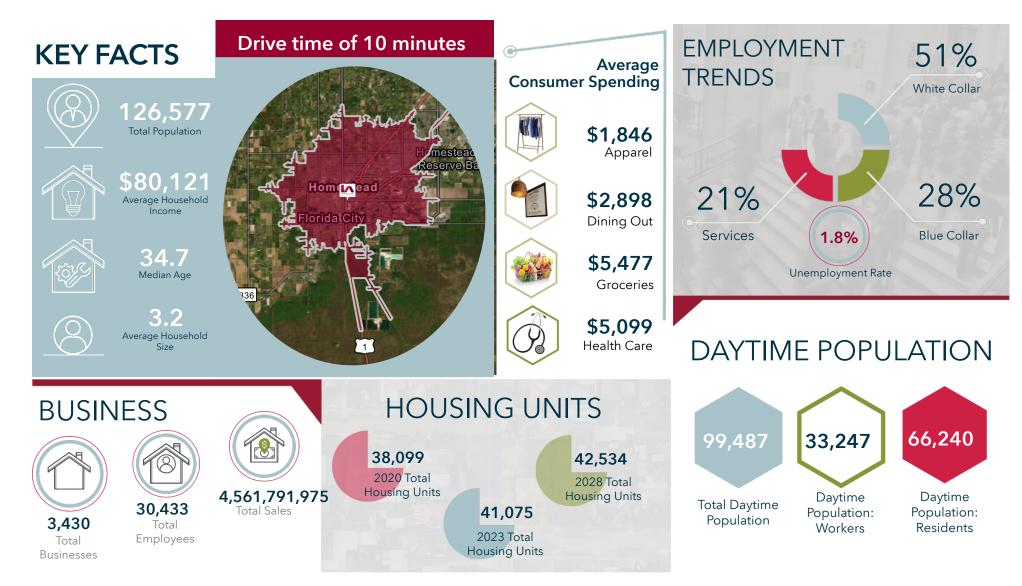
RETAILER MAP



DEMOGRAPHIC PROFILE



DEMOGRAPHIC PROFILE



LEE & ASSOCIATES

8

DEMOGRAPHIC PROFILE

