
FOR LEASE · BUILDING 250


301,098 SF • 5008-5050 Luce Ave & 5011-5029 Dudley Blvd, McClellan





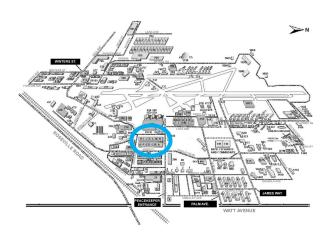






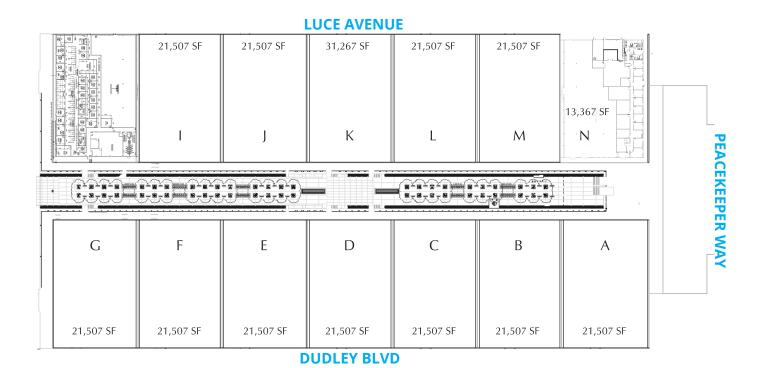
Office: 916 965-7100

Email: Leasing@McClellanPark.com



FOR LEASE · BUILDING 250

301,098 SF • 5008-5050 Luce Ave & 5011-5029 Dudley Blvd, McClellan



Building Features

Size: 301,098 SF

- ✓ Tenant improvements to suit
- Second generation space available
- Creative industrial features
- ✓ Ideal call-center / office
- Adjacent to courtyard space
- ✓ Fiber ready
- Building signage opportunity
- ✓ Ample parking: 4:1,000 SF

Services & Amenities

- Onsite full service hotel & conference center
- ✓ Onsite full service airport and FBO
- Onsite McClellan facility services (available for contract)
- Onsite restaurants
- Regional transit shuttle to lightrail
- ✓ Close proximity to Watt & I-80 Freeways
- 24/7/365 onsite security patrol
- Residential apartments & homes for rent
- ✓ Full broker cooperation