

RETAIL SPACE FOR LEASE

D'ANDREA MARKETPLACE

SEC OF VISTA BLVD & D'ANDREA PKWY, SPARKS, NV





D'Andrea Marketplace

SEC OF VISTA BLVD & D'ANDREA PKWY, SPARKS, NV







D'Andrea Marketplace

SEC OF VISTA BLVD & D'ANDREA PKWY, SPARKS, NV



TENANTS

2	Papa	Mur	phy	/s
---	------	-----	-----	----

3 Available - Former Salon

- 4 Royal Tea
- 5 Wingstop
- 6 JJ's Sushi
- **7** Pure Barre
- **8** My Favorite Muffin
- Well Groomed Pets
- Nail Club
- **11** CVS
- 12 Vino's Pizza & Italian Cuisine
- **13** Beauty Parlor
- 4 Mathnasium
- **15** Togo's
- 16 Bully's Sports Bar & Grill
- 17 Chase Intl. Real Estate
- 18 Keva Juice
- 19 Available
- **20** Bobby Page's
- 21* Available
- **22** Available 6/1/2023
- 23 Timberline Lounge
- 24 Renown
- 25 U.S. Bank

*can be consolidated with suite #22 for a total of 2,700 SF






D'Andrea Marketplace

SEC OF VISTA BLVD & D'ANDREA PKWY, SPARKS, NV

Suite 2838-110 | ±900 SF





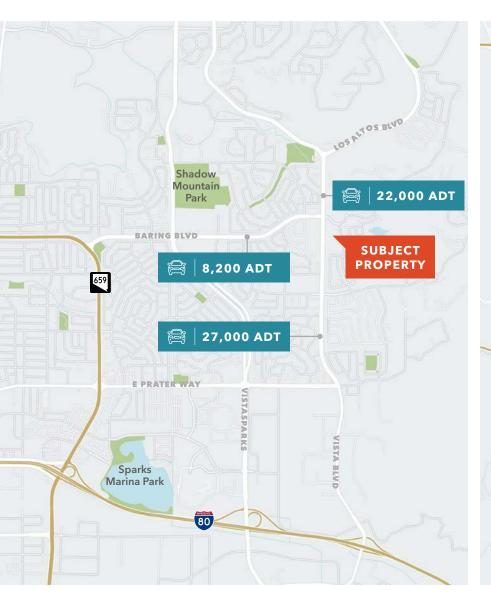


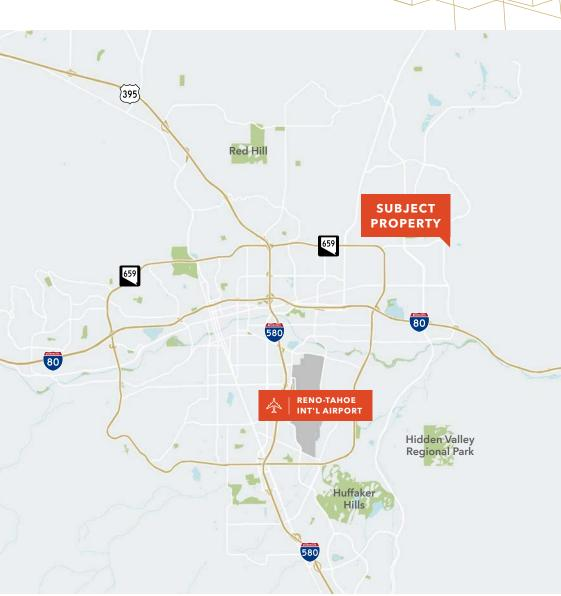




D'Andrea Marketplace

SEC OF VISTA BLVD & D'ANDREA PKWY, SPARKS, NV









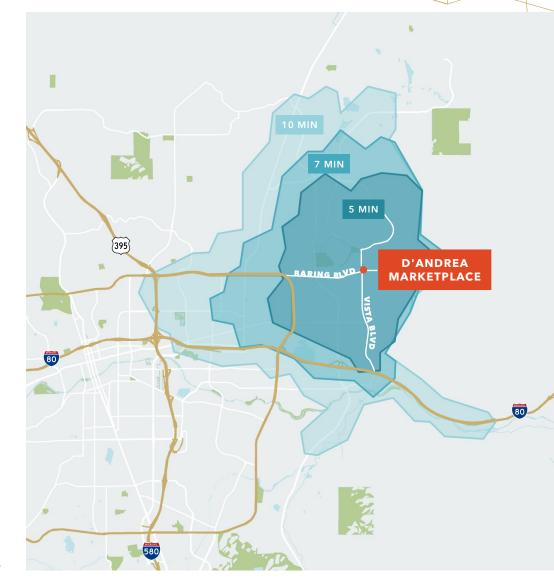
D'Andrea Marketplace

SEC OF VISTA BLVD & D'ANDREA PKWY, SPARKS, NV

Demographics

POPULATION	5 min	7 min	10 min
2024 Est. Population	27,707	47,543	73,821
2029 Proj. Population	26,277	45,539	72,052
2024 Med. Age	39.3	38.7	37.5
Daytime Population	14,806	23,957	38,308
HOUSEHOLDS	5 min	7 min	10 min
2024 Est. HH	11,293	19,193	29,584
2029 Proj. HH	10,886	18,766	29,247
Proj. Annual Growth (2024-2029)	-407	-428	-337
Avg. HH Size	2.4	2.5	2.5
INCOME	5 min	7 min	10 min
INCOME 2024 Est. Avg. HH Income	5 min \$114,586	7 min \$114,566	10 min \$111,366
2024 Est. Avg. HH Income	\$114,586	\$114,566	\$111,366
2024 Est. Avg. HH Income 2029 Proj. Avg. HH Income	\$114,586 \$119,172	\$114,566 \$119,291	\$111,366 \$116,732
2024 Est. Avg. HH Income 2029 Proj. Avg. HH Income 2024 Est. Med. HH Income	\$114,586 \$119,172 \$92,955	\$114,566 \$119,291 \$92,804	\$111,366 \$116,732 \$90,508
2024 Est. Avg. HH Income 2029 Proj. Avg. HH Income 2024 Est. Med. HH Income 2029 Proj. Med. HH Income	\$114,586 \$119,172 \$92,955 \$94,322	\$114,566 \$119,291 \$92,804 \$94,280	\$111,366 \$116,732 \$90,508 \$92,300
2024 Est. Avg. HH Income 2029 Proj. Avg. HH Income 2024 Est. Med. HH Income 2029 Proj. Med. HH Income	\$114,586 \$119,172 \$92,955 \$94,322	\$114,566 \$119,291 \$92,804 \$94,280	\$111,366 \$116,732 \$90,508 \$92,300
2024 Est. Avg. HH Income 2029 Proj. Avg. HH Income 2024 Est. Med. HH Income 2029 Proj. Med. HH Income 2024 Est. Per Capita Income	\$114,586 \$119,172 \$92,955 \$94,322 \$46,764	\$114,566 \$119,291 \$92,804 \$94,280 \$46,295	\$111,366 \$116,732 \$90,508 \$92,300 \$44,664
2024 Est. Avg. HH Income 2029 Proj. Avg. HH Income 2024 Est. Med. HH Income 2029 Proj. Med. HH Income 2024 Est. Per Capita Income CONSUMER EXPENDITURE	\$114,586 \$119,172 \$92,955 \$94,322 \$46,764	\$114,566 \$119,291 \$92,804 \$94,280 \$46,295	\$111,366 \$116,732 \$90,508 \$92,300 \$44,664
2024 Est. Avg. HH Income 2029 Proj. Avg. HH Income 2024 Est. Med. HH Income 2029 Proj. Med. HH Income 2024 Est. Per Capita Income CONSUMER EXPENDITURE Annual HH Expenditure	\$114,586 \$119,172 \$92,955 \$94,322 \$46,764 5 min \$886.56 M	\$114,566 \$119,291 \$92,804 \$94,280 \$46,295 7 min \$1.46 B	\$111,366 \$116,732 \$90,508 \$92,300 \$44,664 10 min \$2.17 B
2024 Est. Avg. HH Income 2029 Proj. Avg. HH Income 2024 Est. Med. HH Income 2029 Proj. Med. HH Income 2024 Est. Per Capita Income CONSUMER EXPENDITURE Annual HH Expenditure Annual Retail Expenditure	\$114,586 \$119,172 \$92,955 \$94,322 \$46,764 5 min \$886.56 M \$418.34 M	\$114,566 \$119,291 \$92,804 \$94,280 \$46,295 7 min \$1.46 B \$686.65 M	\$111,366 \$116,732 \$90,508 \$92,300 \$44,664 10 min \$2.17 B \$1.02 B

DATA SOURCE: SITES USA







D'Andrea Marketplace

SEC OF VISTA BLVD & D'ANDREA PKWY, SPARKS, NV

Reno-Sparks MSA Facts & Demographics 506,152 POPULATION

2.49
AVERAGE HH SIZE

\$80,339

38.4
AVERAGE AGE



38.0% RENTERS

54.7%

RACE & ETHNICITY

White 63.6%
Asian 6.0%
Native American 1.9%
Pacific Islander 0.7%
African-American 2.5%%
Hispanic 25.2%%
Two or More Races 13.4%



EDUCATION

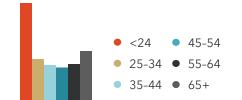
 $\begin{array}{ccc} 19.1\% & 22.2\% \\ \text{HS GRAD} & \text{SOME COLLEGE} \end{array}$

10.0% 21.0% associates bachelors



GENDER & AGE

254,724 251,428 WOMEN





EMPLOYMENT

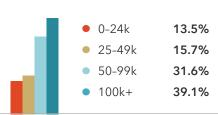


96.5%

3.5% UNEMPLOYED



INCOME BY HOUSEHOLD





HOUSEHOLD SPENDING

\$23.8K

FOOD

\$2.9K

\$3.7K
ENTERTAINMENT

\$10.9K

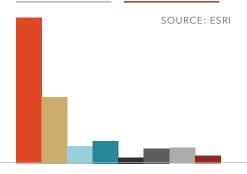
\$1.0K
PERSONAL CARE

\$2.5K

\$2.6K

\$1.3K

GAS & VEHICLE









D'Andrea Marketplace

SEC OF VISTA BLVD & D'ANDREA PKWY, SPARKS, NV















SHAWN SMITH 775.470.8878 shawn.smith@kidder.com

LIC N° BS.0046702

SEAN RETZLOFF 775.470.8879 **Sean.retzloff@kidder.com**

LIC N° S.0182046



