ODESSA MEDICAL CLINIC

For Sale or Lease



11,000 +/- Sq Ft Medical Office Building

316 W. Old 40 Highway, Odessa, Missouri



Estimated Population **7,904**

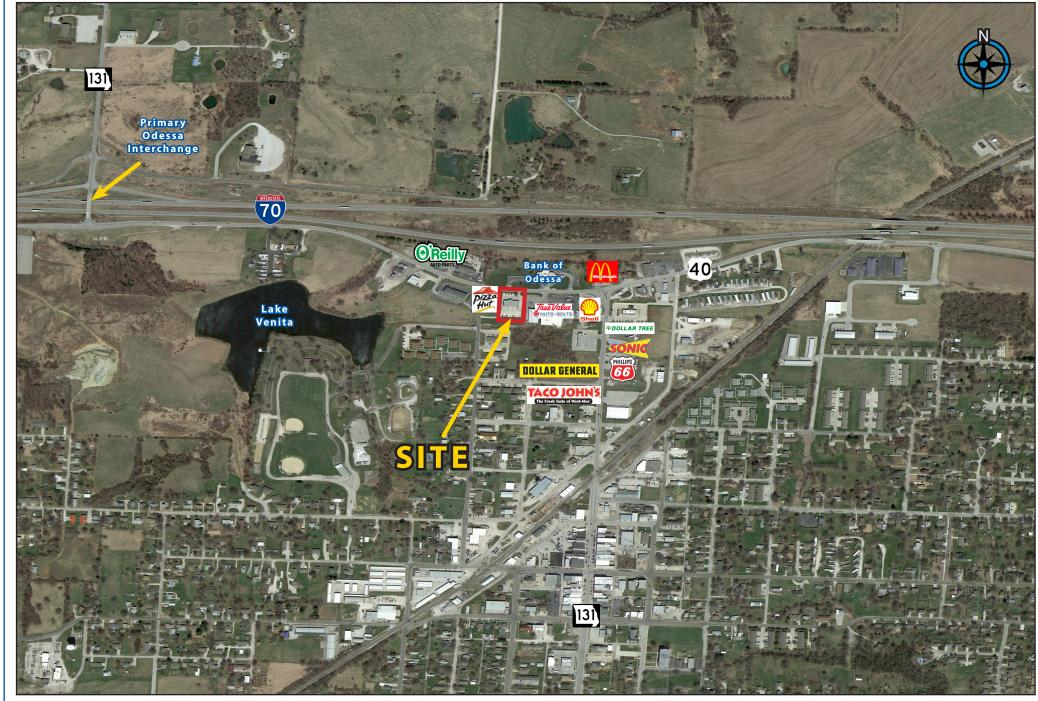
Average Household Income \$64,063

Five Mile Radius

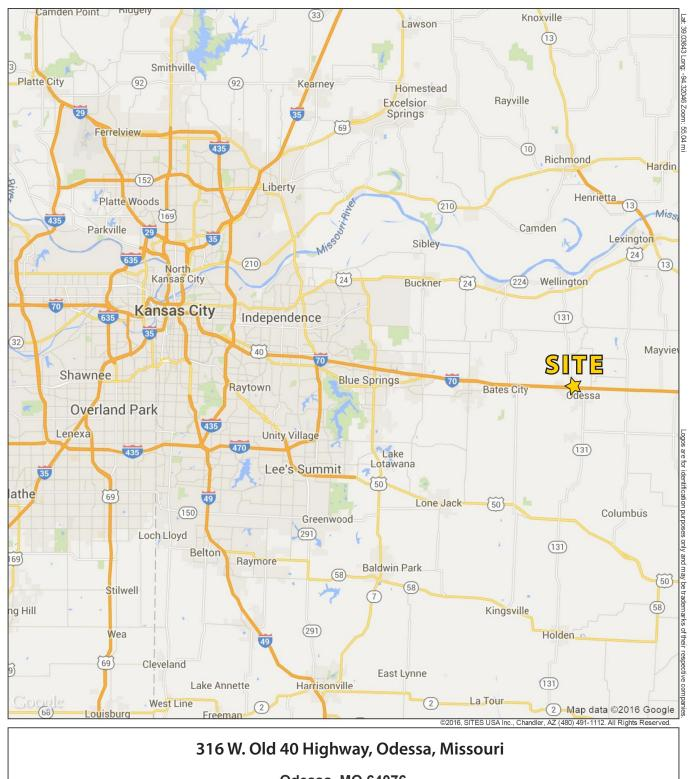
- Great visibility
- Easy ingress and egress
- All brick building
- Near Nuts and Bolts True Value Hardware, McDonald's, Dollar General, Bank of Odessa, Sonic and many more

For Information Contact:

316 W. Old 40 Highway, Odessa, Missouri

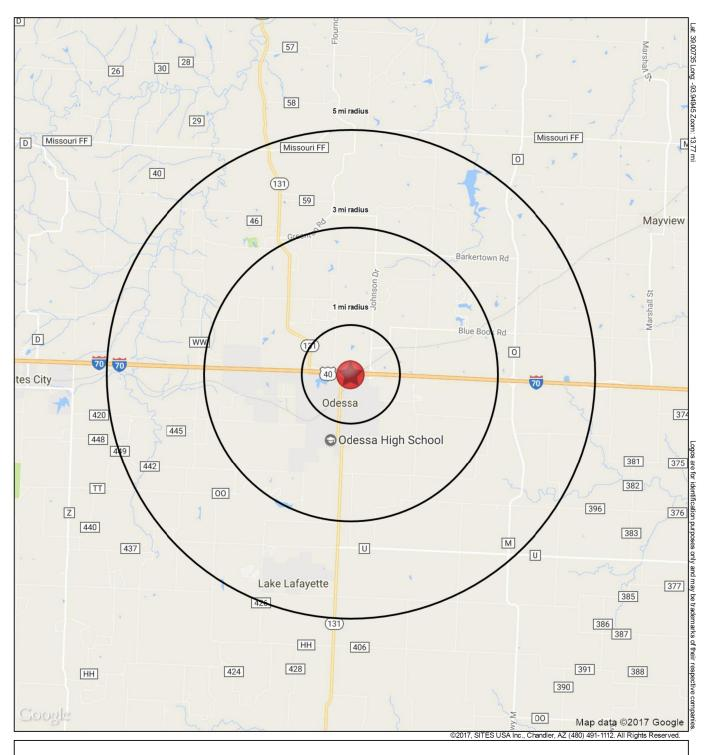


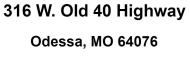




Odessa, MO 64076







March 2017

This map was produced using data from private and government sources deemed to be reliable. The information herein is provided without representation or warranty



SUMMARY PROFILE

2000-2010 Census, 2016 Estimates with 2021 Projections

Calculated using Weighted Block Centroid from Block Groups

Lat/Lon: 39.0074/-93.9495

316 E. Old 40 Highway 1 mi radius 3 mi radius 5 mi radius Odessa, MO 64076 2016 Estimated Population 3,167 6,193 7,904 8,060 2021 Projected Population 3,239 6,321 **POPULATION** 2010 Census Population 3,220 6,348 8,154 2000 Census Population 2,960 5,845 7,587 Projected Annual Growth 2016 to 2021 0.5% 0.4% 0.4% Historical Annual Growth 2000 to 2016 0.3% 0.4% 0.4% 36.4 37.7 2016 Median Age 34.2 2016 Estimated Households 1,338 2,493 3,153 HOUSEHOLDS 2021 Projected Households 1,400 2,605 3,292 2010 Census Households 1.311 2,463 3,136 2,868 2000 Census Households 1,203 2,249 0.9% Projected Annual Growth 2016 to 2021 0.9% 0.9% 0.6% Historical Annual Growth 2000 to 2016 0.7% 0.7% 94.5% 94.8% 2016 Estimated White 94.1% 1.4% RACE AND ETHNICITY 2016 Estimated Black or African American 1.8% 1.5% 2016 Estimated Asian or Pacific Islander 0.4% 0.4% 0.4% 2016 Estimated American Indian or Native Alaskan 0.4% 0.5% 0.5% 2016 Estimated Other Races 3.0% 3.3% 3.1% 2016 Estimated Hispanic 2.8% 2.5% 2.4% NCOME 2016 Estimated Average Household Income \$56,311 \$62,486 \$64,063 \$56,630 2016 Estimated Median Household Income \$48,934 \$55,808 2016 Estimated Per Capita Income \$23,814 \$25,194 \$25,589 2016 Estimated Elementary (Grade Level 0 to 8) 3.4% 2.8% 2.9% 2016 Estimated Some High School (Grade Level 9 to 11) 6.4% 5.7% 6.0% EDUCATION (AGE 25+) 2016 Estimated High School Graduate 46.2% 44.0% 43.0% 24.0% 2016 Estimated Some College 24.7% 26.8% 2016 Estimated Associates Degree Only 7.0% 8.1% 8.2% 2016 Estimated Bachelors Degree Only 9.1% 10.2% 6.8% 2016 Estimated Graduate Degree 4.1% 5.2% 5.4% 2016 Estimated Total Businesses 193 299 325 2016 Estimated Total Employees 1,807 1,923 1,140 2016 Estimated Employee Population per Business 5.9 6.0 5.9 2016 Estimated Residential Population per Business 16.4 20.7 24.3

©2017, Sites USA, Chandler, Arizona, 480-491-1112

page 1 of 1

All information furnished regarding property for sale or lease is from sources deemed reliable, but no warranty or representation is made as to the accuracy thereof and the same is subject to errors, omissions, changes of prices, rental or other conditions, prior sale or lease or withdrawal without notice

Demographic Source: Applied Geographic Solutions 10/2016, TIGER Geograph

