For Lease

DESCRIPTION

A Wal-Mart Neighborhood Market & Planet Fitness anchored shopping center located in the heart of Kissimmee.

PROPERTY OVERVIEW

SPACE AVAILABLE	4,820 SF
ASKING RATE	Call for Pricing
GLA	112,274 SF

HIGHLIGHTS

- There is a population of nearly 128,000 residents within a 15-minute drivetime
- Highly trafficked retail corridor with over 78,400 cars passing the site daily
- W Vine Street (US 192): 66,711 AADT
- Dyer Boulevard: 11,700 AADT



The information contained herein has been provided by sources believed to be reliable, however Atrium Commercial Real Estate makes no representation, expressed or implied, as to its accuracy and said information is subject to errors, ommissions, or changes.

FOR MORE INFORMATION, PLEASE CONTACT:

Rebekah Marrero 407.863.2968 Senior Associate Rebekah@AtriumCommercial.com JP Beaulieu, CCIM, CLS 407.863.2966 Principal JP@AtriumCommercial.com



SITE PLAN

ん



The information contained herein has been provided by sources believed to be reliable, however Atrium Commercial Real Estate makes no representation, expressed or implied, as to its accuracy and said information is subject to errors, ommissions, or changes.

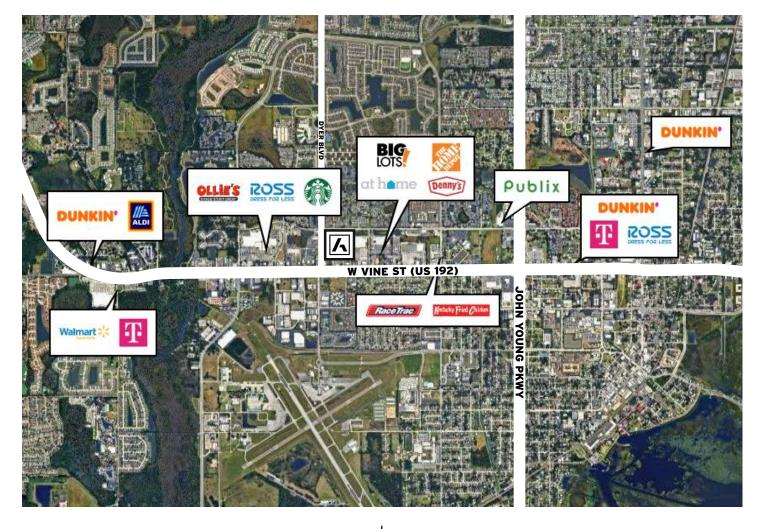
FOR MORE INFORMATION, PLEASE CONTACT:

Rebekah Marrero 407.863.2968 Senior Associate Rebekah@AtriumCommercial.com JP Beaulieu, CCIM, CLS 407.863.2966 Principal JP@AtriumCommercial.com

ATRIUM COMMERCIAL REAL ESTATE



KEY LOCATIONS



The information contained herein has been provided by sources believed to be reliable, however Atrium Commercial Real Estate makes no representation, expressed or implied, as to its accuracy and said information is subject to errors, ommissions, or changes.

66,711 AADT W Vine Street (US 192)

11,700 AADT Dyer Boulevard

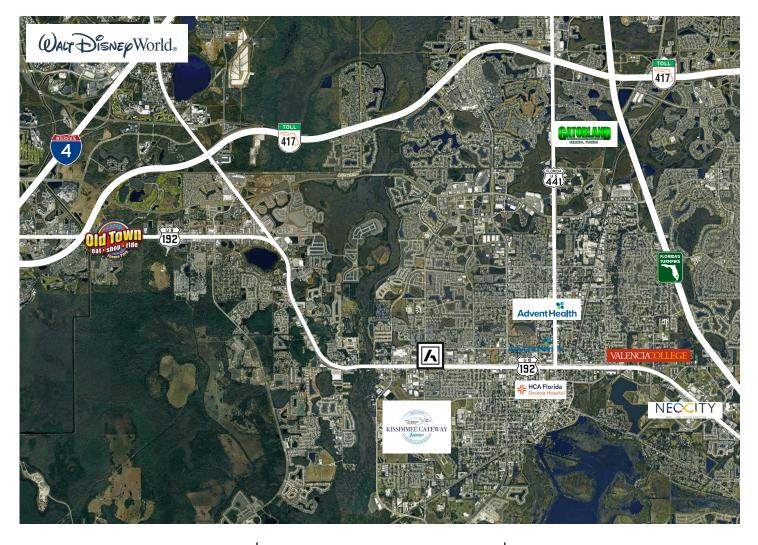
FOR MORE INFORMATION, PLEASE CONTACT:

Rebekah Marrero 407.863.2968 Senior Associate Rebekah@AtriumCommercial.com JP Beaulieu, CCIM, CLS 407.863.2966 Principal JP@AtriumCommercial.com





SUBMARKET MAP



1.9 miles to US 441 5.6 miles to Florida's Turnpike

The information contained herein has been provided by sources believed to be reliable, however Atrium Commercial Real Estate makes no representation, expressed or implied, as to its accuracy and said information is subject to errors, ommissions, or changes.

7.6 miles to Interstate 4

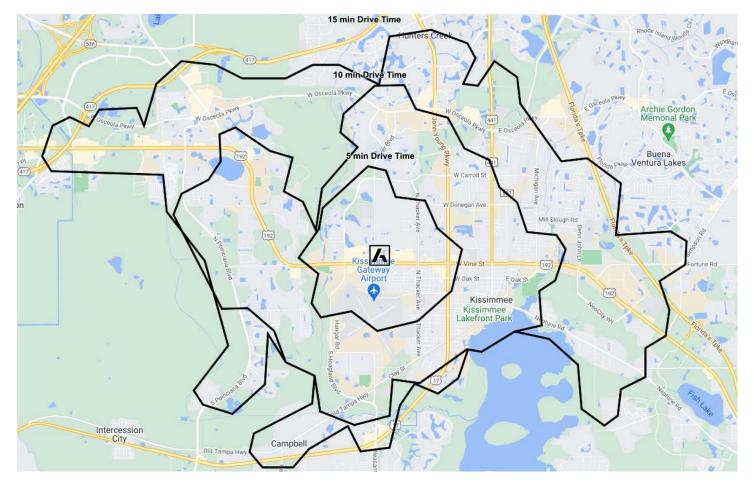
FOR MORE INFORMATION, PLEASE CONTACT:

Rebekah Marrero 407.863.2968 Senior Associate Rebekah@AtriumCommercial.com JP Beaulieu, CCIM, CLS 407.863.2966 Principal JP@AtriumCommercial.com



ん

DRIVE TIMES & DEMOGRAPHICS



5-MINUTE DRIVE TIME -



24,763 ESTIMATED POPULATION



8,487 HOUSEHOLDS



9,014 Total employees



\$63,784 average household income

10-MINUTE DRIVE TIME -



26,356

HOUSEHOLDS



[S]

\$62,420 average household income

The information contained herein has been provided by sources believed to be reliable, however Atrium Commercial Real Estate makes no representation, expressed or implied, as to its accuracy and said information is subject to errors, ommissions, or changes.

15-MINUTE DRIVE TIME -



127,922 ESTIMATED POPULATION



noosenoer



\$68,916



\$68,916 AVERAGE HOUSEHOLD INCOME

FOR MORE INFORMATION, PLEASE CONTACT:

Rebekah Marrero 407.863.2968 Senior Associate Rebekah@AtriumCommercial.com JP Beaulieu, CCIM, CLS 407.863.2966 Principal JP@AtriumCommercial.com

ATRIUM COMMERCIAL REAL ESTATE