
RETAIL SPACE



CONTACT EXCLUSIVE AGENTS

3rd Floor

201.777.2300

LISA RICCA

Iricca@ripconj.com 201.636.7449

FLORIAN SUSERMAN

fsuserman@ripconj.com 201.777.2301



611 River Drive Elmwood Park, NJ 07407

Please visit us at ripconj.com for more information

This information has been secured from sources we believe to be reliable, but we make no representations as to the accuracy of the information. References to square footage are approximate. Buyer must verify the information and bears all risk for any inaccuracies.

JERSEY CITY, NJ

JOURNAL SQUARE PLAZA

2 Journal Square

SIZE

3,065 SF (approx.)

ASKING RENT

Upon Request

SITE STATUS

Currently Vacant

CO-TENANTS

Englewood Hospital, Liberty Physical Therapy, Chase Bank, Chicago's Pizza With A Twist, Hummus Republic

NEIGHBORS

Starbucks, Stanley Theatre, Dunkin' Donuts, Duane Reade, McDonald's, 24-Hour Fitness, Blink Fitness, 7-Eleven, Sprint, City MD, Santander, Capital One and Chipotle Mexican Grill's

COMMENTS

- New Construction | 325,000-SF building being repositioned into a Class A office space with retail and restaurant opportunities as well as underground parking
- Outdoor seating available with great signage
- Ideal space for Retail, Restaurant or Cafe
- Across the street from the Journal Square PATH Station
- · Centrally located with many new residential developments surrounding the site
- Paid customer parking deck located below grade

MARKET AERIAL

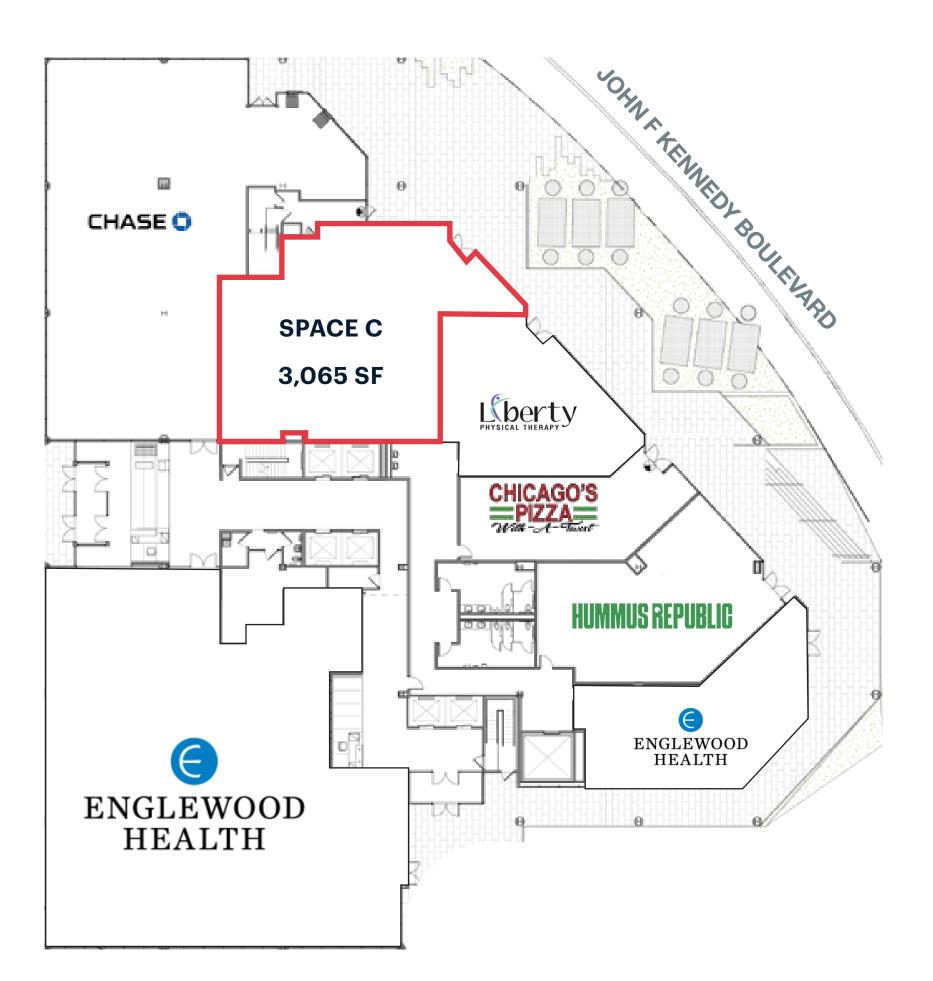


LOW LEVEL OBLIQUE AERIAL



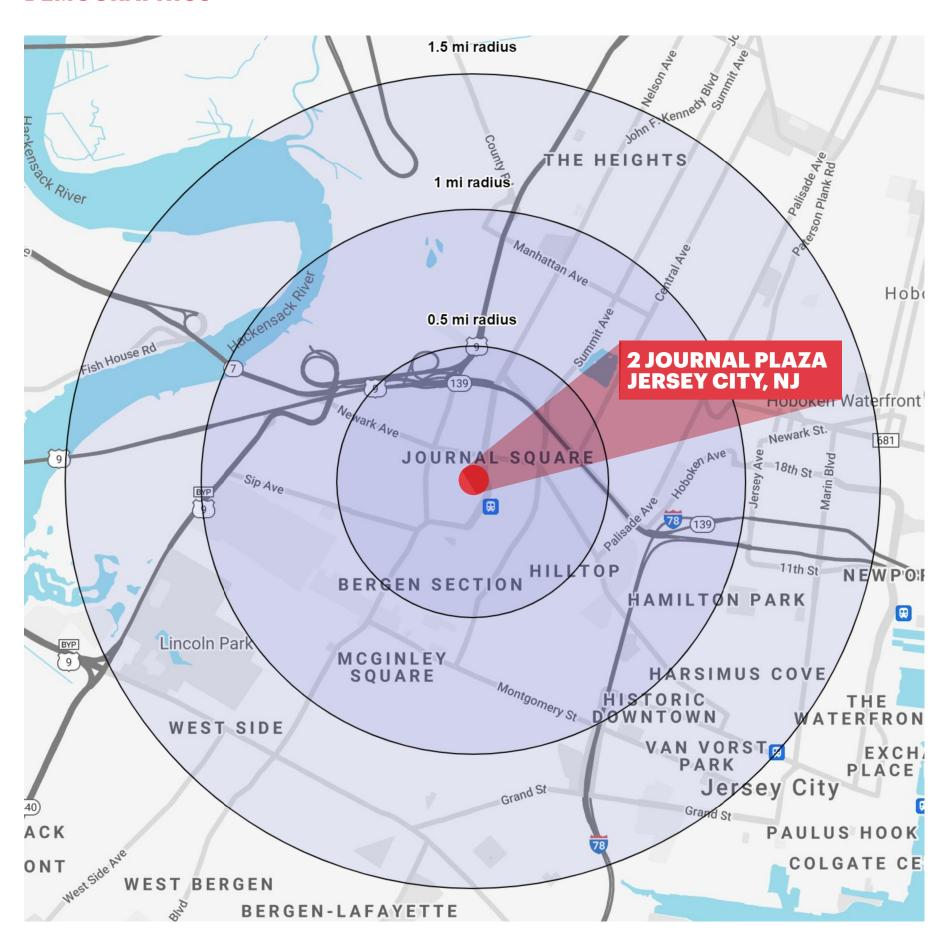
SPACE DETAILS

GROUND FLOOR





DEMOGRAPHICS



1/2 MILE RADIUS

POPULATION TOTAL BUSINESSES

29,218 1,176

HOUSEHOLDS TOTAL EMPLOYEES

12,517 12,786

MEDIAN AGE TOTAL DAYTIME POPULATION

37.1 29,226

COLLEGE GRADUATES (Bachelor's +) AVERAGE HOUSEHOLD INCOME

11,771 - 58.0% \$97,139

1 MILE RADIUS

POPULATION TOTAL BUSINESSES

85,182 2,162

HOUSEHOLDS TOTAL EMPLOYEES

35,017 29,805

MEDIAN AGE TOTAL DAYTIME POPULATION

36.6 77,436

COLLEGE GRADUATES (Bachelor's +) AVERAGE HOUSEHOLD INCOME

31,846 - 53.0% \$106,019

1 1/2 MILE RADIUS

POPULATION TOTAL BUSINESSES

167,770 4,487

HOUSEHOLDS TOTAL EMPLOYEES

69,950 64,221

MEDIAN AGE TOTAL DAYTIME POPULATION

35.9 153,643

COLLEGE GRADUATES (Bachelor's +) **AVERAGE HOUSEHOLD INCOME**

64,596 - 54.0% \$125,011

*2022 estimates

CONTACT EXCLUSIVE AGENTS

LISA RICCA

Iricca@ripconj.com 201.636.7449 **FLORIAN SUSERMAN**

fsuserman@ripconj.com 201.777.2301



611 River Drive 3rd Floor Elmwood Park, NJ 07407 201.777.2300

Please visit us at ripconj.com for more information

This information has been secured from sources we believe to be reliable, but we make no representations as to the accuracy of the information. References to square footage are approximate. Buyer must verify the information and bears all risk for any inaccuracies.