Industrial | For Lease



OFFERING SUMMARY

Lease Rate:	\$6.50/SF
Lease Type:	Modified Gross
Available SF:	13,864
Ceiling Height:	15 feet
Drive-In Doors:	6
Year Built:	1955

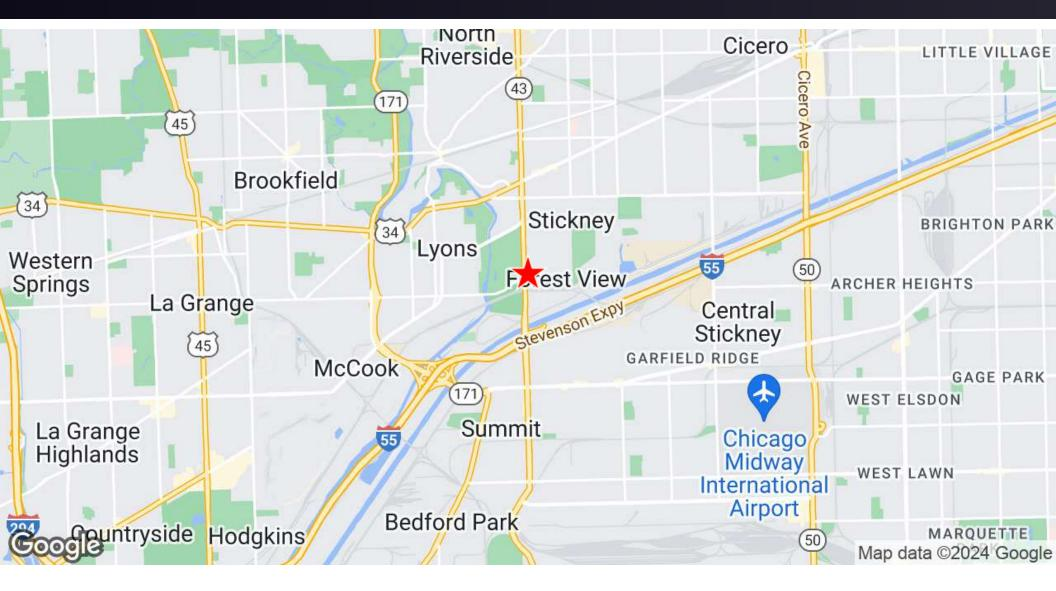
PROPERTY OVERVIEW

This 13,864 square foot Industrial/Warehouse building is immediately available for lease. This property has six drive-in doors, 15 foot high ceilings, ample off street parking, and is just minutes away from I-55-Stevenson Expressway.



RICH LARSON


Industrial | For Lease





RICH LARSON

Industrial | For Lease






RICH LARSON

Industrial | For Lease







RICH LARSON