OFFICE SUITES AT WEST WOODS COMPLEX

6810 New Tampa Hwy, Lakeland, FL 33815

Lauren Ralston Smith, CCIM, CPM Senior Advisor 877.518.5263 x428 863.873.1970 lauren@saundersrealestate.com FL #SL3235233







OFFERING SUMMARY

Lease Rate:	Negotiable
Estimated NNN:	\$4.00/SF
Office Complex Size:	84,200 SF
Available SF:	3,733 SF
Lot Size:	8.31± AC
Year Built:	6810-50: 1999 6790: 2007
Parking:	379 ± Spaces
Traffic Count:	10,900 Cars per Day
PIN:	23281900000023070, 232819000000023040

PROPERTY OVERVIEW

Office suites are available for lease within a well-maintained office complex nestled among large oak trees and comprised of four buildings. The property is easily accessible and has high visibility. With ample parking and quiet surroundings, it is a perfect place to work. Each suite in buildings 6810 and 6830 have their own entrance. Buildings 6850 and 6790 have common area lobbies with restrooms.

LOCATION OVERVIEW

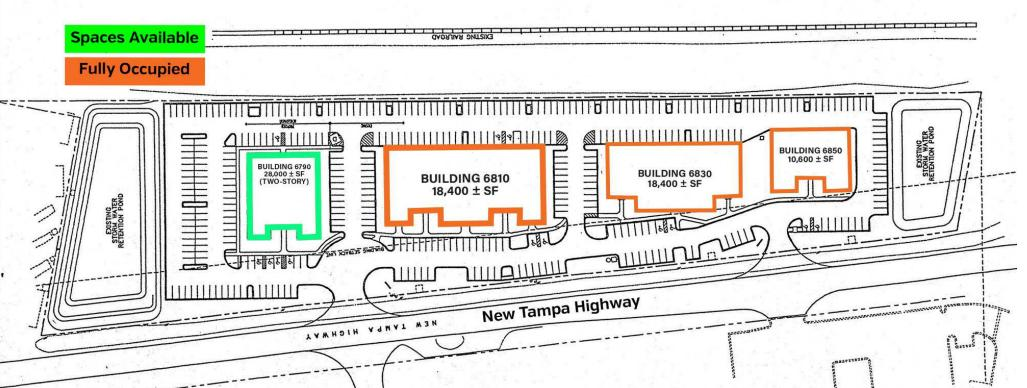
Conveniently located on the I-4 corridor between Tampa and Orlando, West Woods is the premier place to conduct business in the Central Florida area. Since Polk County is centrally located it has become one of the fastest-growing areas in the nation. At the Lakeland Airport, Amazon has planned to double its space and commercial flights are soon to follow. In addition, the trade area includes major national brands such as Publix, Ikea, and Advance Auto Parts. The local demographics allow for a wide range of potential employees to pull from for new hires.

WEST WOODS SITE PLAN









LEASE SPACES

LEASE INFORMATION

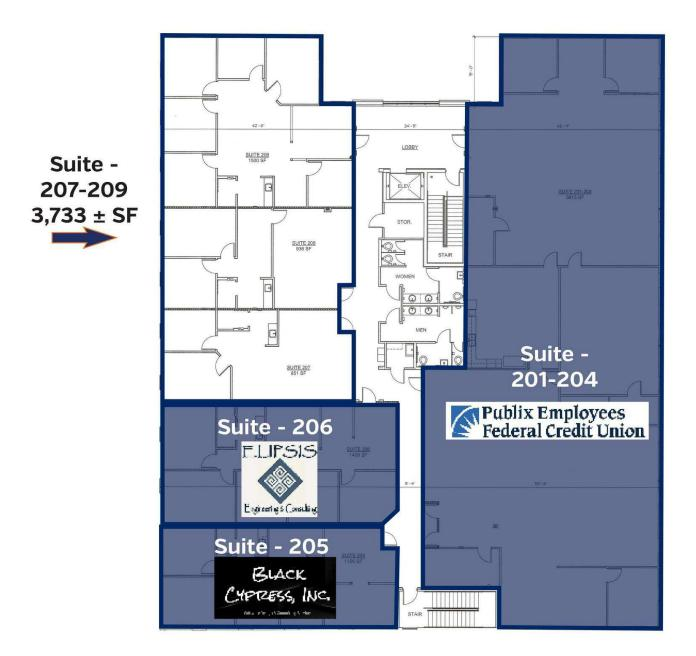
Lease Type:	NNN	Lease Term:	Negotiable
Total Space:	3,733 ± SF	Lease Rate:	Negotiable

AVAILABLE SPACES

SUITE	TENANT	SIZE (SF)	MATTERPORT
Bldg 6790 - Suite 207 New Tampa Hwy	Available	3,733 SF	<u>View Here</u>



BLDG. 6790 - AVAILABLE SPACES













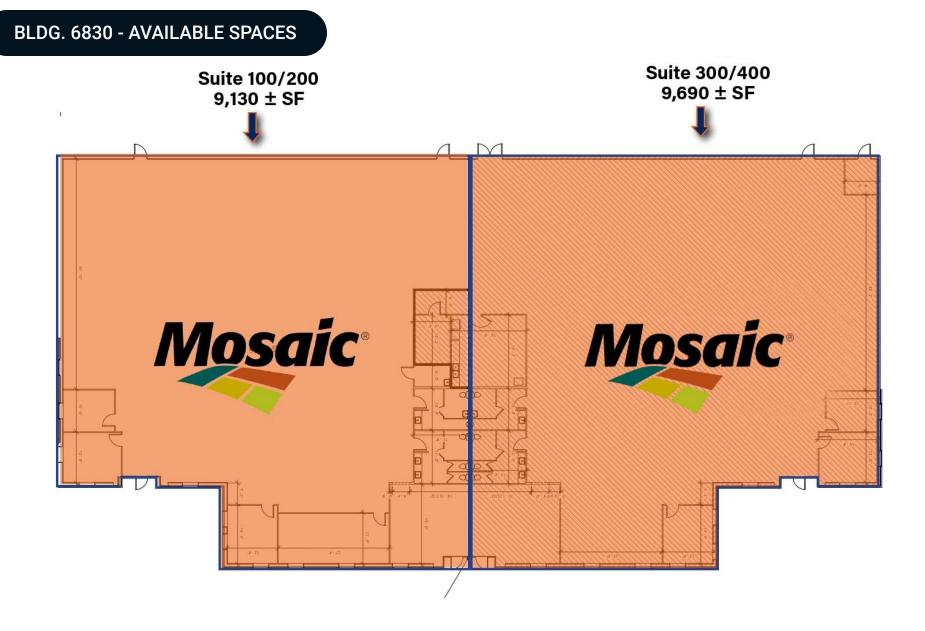




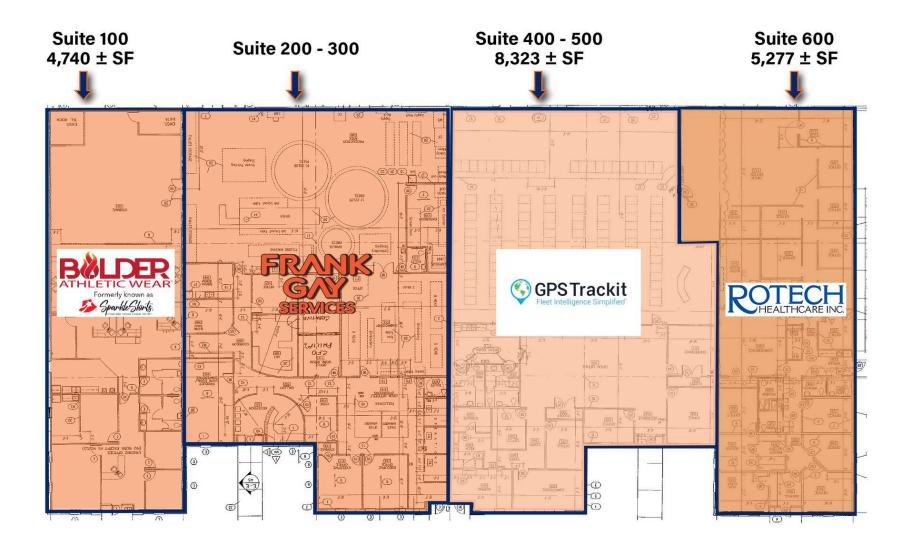


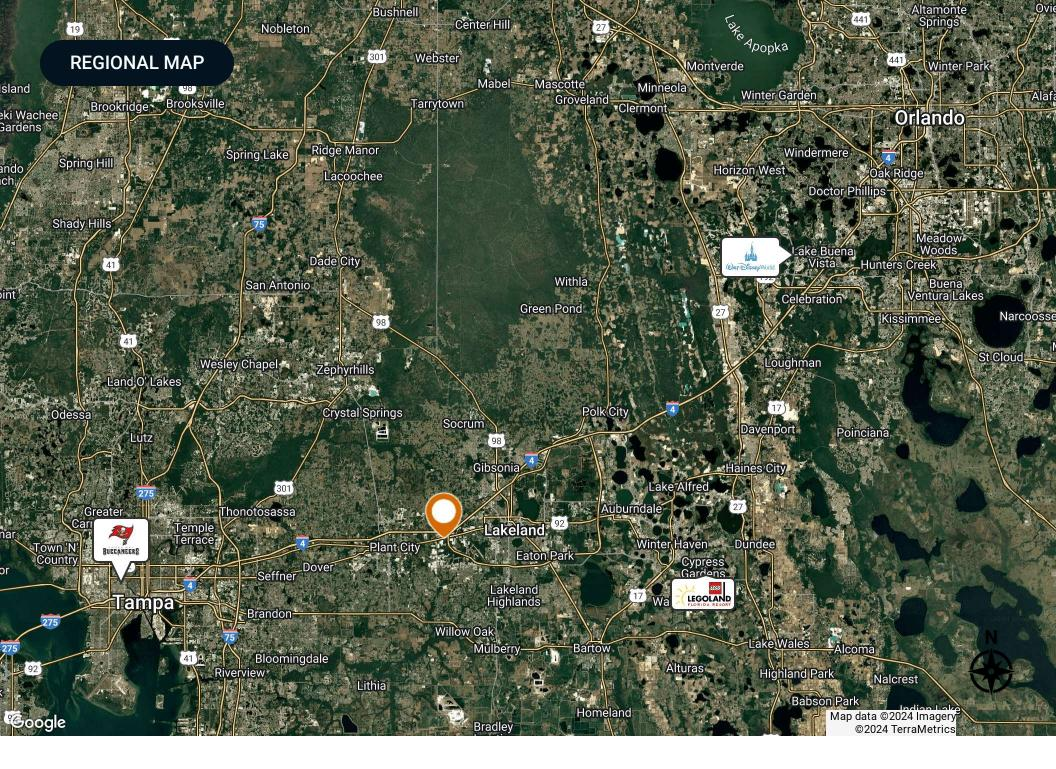


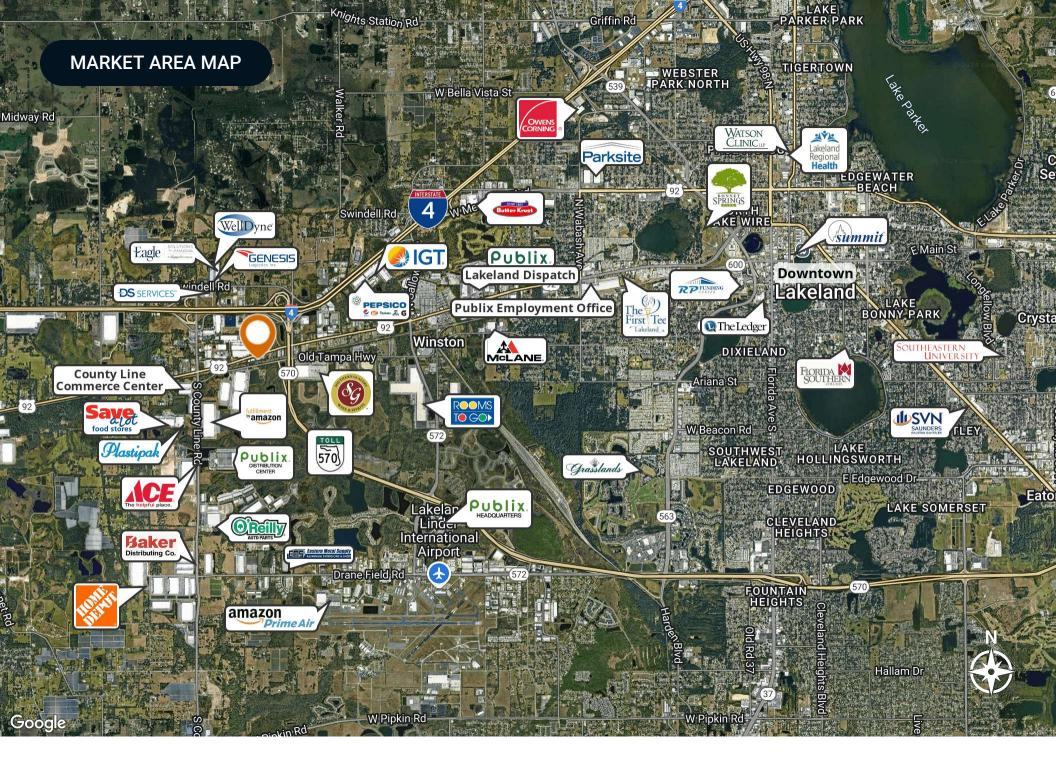






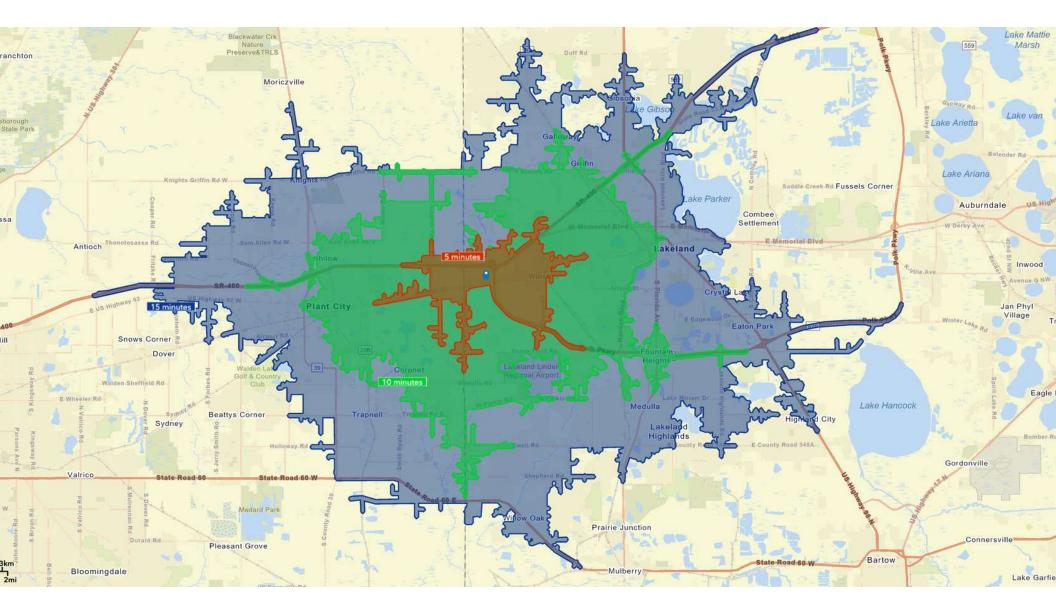








5,10,15 MINUTE DRIVE TIMES



Benchmark Demographics

	1 Mile	3 Miles	5 Miles	5 Mins	10 Mins	15 Mins	Lakeland	Polk County	FL	US	
Population	648	13,337	68,380	4,548	58,290	218,297	114,770	754,798	22,114,754	335,707,897	
Households	246	5,071	26,691	1,878	22,187	82,646	46,530	283,648	8,760,977	128,657,669	
Families	135	3,459	17,688	1,126	14,400	54,033	27,549	196,634	5,648,790	83,407,414	
Average Household Size	2.63	2.61	2.54	2.39	2.60	2.56	2.33	2.61	2.47	2.55	
Owner Occupied Housing Units	176	3,610	18,029	1,296	14,128	51,325	26,636	199,229	5,794,353	83,145,410	
Renter Occupied Housing Units	70	1,461	8,662	582	8,060	31,322	19,894	84,419	2,966,624	45,512,259	
Median Age	49.1	40.8	40.3	46.5	39.5	38.80	40.5	41.9	42.8	38.9	
Housing Unit/Household Ratio	1.27	1.17	1.18	1.27	1.18	1.16	1.19	1.23	1.20	1.13	
Adjusted Population	731	13,848	71,528	5,120	61,234	224,114	121,236	824,953	23,508,530		
Income											
Median Household Income	\$63,767	\$53,685	\$52,221	\$51,183	\$50,562	\$55,565	\$53,162	\$57,063	\$65,438	\$72,414	
Average Household Income	\$86,078	\$74,961	\$73,515	\$72,634	\$70,317	\$78,181	\$75,181	\$78,175	\$96,086	\$105,029	
Per Capita Income	\$36,425	\$28,173	\$28,552	\$30,037	\$26,946	\$29,889	\$30,647	\$29,438	\$38,149	\$40,363	
Trends: 2022 - 2027 Annual Growth Rate											
Population	1.35%	1.47%	1.91%	1.02%	1.12%	1.14%	0.78%	1.23%	0.61%	0.25%	
Households	1.35%	1.35%	1.88%	0.99%	1.08%	1.16%	0.83%	1.23%	0.62%	0.31%	
Families	1.30%	1.31%	1.86%	0.98%	1.04%	1.10%	0.74%	1.19%	0.59%	0.28%	
Owner HHs	1.54%	1.64%	2.57%	1.25%	1.57%	1.61%	1.09%	1.43%	0.83%	0.53%	
Median Household Income	2.59%	3.44%	3.33%	4.50%	2.81%	3.55%	3.18%	3.27%	3.75%	3.12%	

ver 218,000 people with a median age of 38.80 within a 15-minute drive from the property.



edian household income of over \$63,000 within a 1-mile radius from the property.

Benchmark Demographics

Hispanic Origin (Any Race)

33.20%

28.10%

27.70%

30.20%

29.90%

26.10%

20.90%

27.10%

26.70%

19.00%

	1 Mile	3 Miles	5 Miles	5 Mins	10 Mins	15 Mins	Lakeland	Polk County	FL	US	
Households by Income											
<\$15,000	6.90%	9.30%	11.00%	10.60%	12.20%	9.60%	10.70%	8.90%	8.30%	8.50%	
\$15,000 - \$24,999	9.80%	10.30%	10.70%	11.50%	11.20%	9.70%	11.20%	9.60%	7.60%	7.20%	
\$25,000 - \$34,999	6.90%	8.80%	10.80%	10.50%	11.10%	10.40%	10.80%	10.00%	8.40%	7.50%	
\$35,000 - \$49,999	15.40%	17.20%	14.60%	15.90%	14.80%	14.00%	13.60%	13.60%	12.60%	11.10%	
\$50,000 - \$74,999	17.50%	20.40%	21.40%	19.40%	20.50%	20.50%	20.00%	21.00%	18.70%	16.90%	
\$75,000 - \$99,999	17.10%	14.00%	12.80%	14.40%	13.00%	13.70%	13.30%	14.90%	13.80%	13.20%	
\$100,000 - \$149,999	11.40%	11.40%	10.90%	8.50%	10.40%	13.20%	12.10%	13.50%	15.90%	17.20%	
\$150,000 - \$199,999	11.40%	5.00%	3.60%	5.40%	3.10%	4.50%	4.00%	4.50%	6.70%	8.40%	
\$200,000+	4.10%	3.60%	4.20%	3.70%	3.60%	4.50%	4.20%	4.00%	7.90%	9.90%	
	Population by Age										
0 - 4	5.90%	6.40%	6.60%	5.80%	6.80%	6.20%	5.50%	5.70%	5.10%	5.80%	
5 - 9	4.60%	6.40%	6.60%	5.50%	6.80%	6.20%	5.40%	5.90%	5.30%	6.10%	
10 - 14	4.60%	6.40%	6.30%	5.40%	6.40%	6.10%	5.20%	5.90%	5.50%	6.20%	
15 - 19	3.90%	5.20%	5.60%	4.40%	5.70%	6.50%	7.10%	5.90%	5.50%	6.30%	
20 - 24	4.30%	5.00%	5.30%	4.50%	5.40%	6.40%	7.10%	5.60%	5.90%	6.50%	
25 - 34	11.70%	13.50%	13.20%	12.10%	13.30%	13.80%	13.30%	12.90%	13.30%	14.00%	
35 - 44	10.80%	11.70%	11.70%	10.70%	11.70%	11.80%	11.00%	11.60%	11.90%	12.80%	
45 - 54	11.40%	11.30%	10.70%	10.80%	10.60%	10.90%	10.30%	11.20%	11.90%	12.00%	
55 - 64	17.10%	13.20%	12.10%	13.90%	11.90%	12.00%	11.80%	12.80%	13.40%	12.80%	
65 - 74	17.40%	12.10%	12.00%	14.70%	11.60%	10.70%	11.60%	12.60%	12.20%	10.20%	
75 - 84	7.10%	6.90%	7.40%	9.30%	7.20%	6.50%	7.80%	7.40%	7.10%	5.20%	
85+	1.10%	1.90%	2.70%	2.80%	2.60%	2.80%	3.90%	2.50%	2.80%	2.10%	
Race and Ethnicity											
White Alone	60.20%	62.10%	57.70%	63.10%	53.80%	59.20%	59.10%	59.50%	56.70%	61.00%	
Black Alone	6.50%	10.90%	16.20%	8.10%	18.50%	14.90%	18.50%	14.60%	14.90%	12.40%	
American Indian Alone	0.80%	0.80%	0.70%	0.80%	0.70%	0.60%	0.50%	0.50%	0.40%	1.10%	
Asian Alone	0.90%	1.00%	1.20%	1.00%	1.10%	1.70%	2.10%	1.90%	3.00%	6.10%	
Pacific Islander Alone	0.00%	0.00%	0.10%	0.00%	0.10%	0.10%	0.10%	0.10%	0.10%	0.20%	
Some Other Race Alone	11.70%	10.60%	10.10%	11.20%	11.10%	9.50%	7.60%	9.80%	7.50%	8.60%	
Two or More Races	19.90%	14.60%	14.10%	15.80%	14.80%	14.00%	12.10%	13.70%	17.40%	10.60%	

RANKINGS







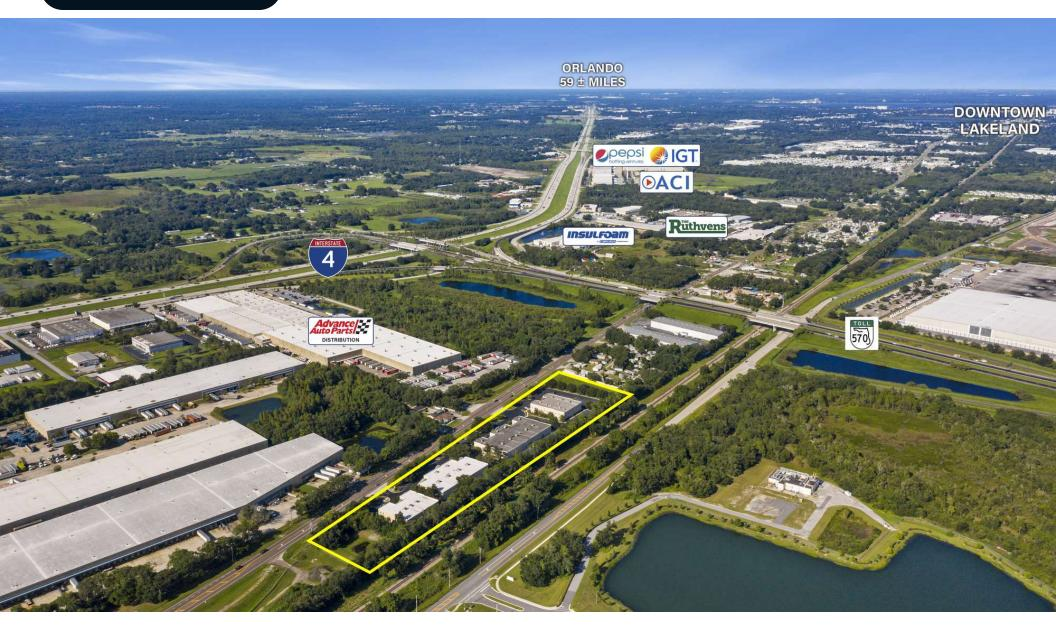


Lakeland is a vibrant community conveniently located along I-4 between Tampa and Orlando. With a population of just over 100,000, the city limits cover 74.4 square miles. Lakeland has many lakes that are community focal points, providing scenic areas for recreation. Much of Lakeland's culture and iconic neighborhoods are built around the 38 named lakes found in the community.

The City embraces its past, and that is evident strolling the tree-lined brick streets in the historic neighborhoods found throughout Lakeland. The area is home to Southeastern University, Florida Polytechnic University, Polk State College's Lakeland campus, and Florida Southern College, which hosts Frank Lloyd Wright architecture's most extensive on-site collection.

















ADVISOR BIOGRAPHY



LAUREN RALSTON SMITH, CCIM, CPM

Senior Advisor

lauren@saundersrealestate.com Direct: 877.518.5263 x428 | Cell: 863.873.1970

FL #SL3235233

PROFESSIONAL BACKGROUND

Lauren Gengler, CCIM, CPM, is an Asset Manager & Senior Advisor at Saunders Real Estate in Lakeland, Florida.

Lauren works with clients to increase the value and performance of their real estate investments. She believes that by evaluating each property carefully to determine its strengths and weaknesses, it allows for maximum efficiency and profitability.

Lauren has worked in the real estate industry for over 10 years, handling every aspect, such as sales, leasing, property management & development. She is a member of International Council of Shopping Centers (ICSC) and Certified Property Manager (CPM) through the Institute of Real Estate Management (IREM).

Disciplines:

- Sales
- Leasing
- Property management
- Development



For more information visit www.saundersrealestate.com

HEADQUARTERS

1723 Bartow Road Lakeland, FL 33801 863.648.1528 ORLANDO

605 E Robinson Street Suite 410 Orlando, FL 32801 407.516.4300 NORTH FLORIDA

356 NW Lake City Avenue Lake City, FL 32055 352.364.0070 GEORGIA

203 E Monroe Street Thomasville, GA 31792 229.299.8600

ARKANSAS

112 W Center St, Suite 501 Fayetteville, AR 72701 479.582.4113

