Currently Under Renovations!

## Property Highlights

Space Available: 680 SF - 11,468 SF

### Lakewood Shopping Center

### Windsor, CA | Sonoma County

#### John Schaefer

Executive Vice President Real Estate CA License #01251740 T +1 415 2996855 M +1 415 2358115 john.schaefer@am.jll.com

#### JLL

Jones Lang LaSalle Brokerage, Inc. 1000 Fourth Street Suite 400 San Rafael, CA 94901

- Junior Anchor Opportunity with ample parking- 11,468 SF
- Center is anchored by Raley's along with a great mix of national and local tenants
- Located in downtown Windsor right off of HWY 101 and situated at the entrance of a private residential community – Lakewood Hills
- Shopping center is located less than a mile from Windsor Middle School and SMART Train Station



TENA

#### DISCLAIMER

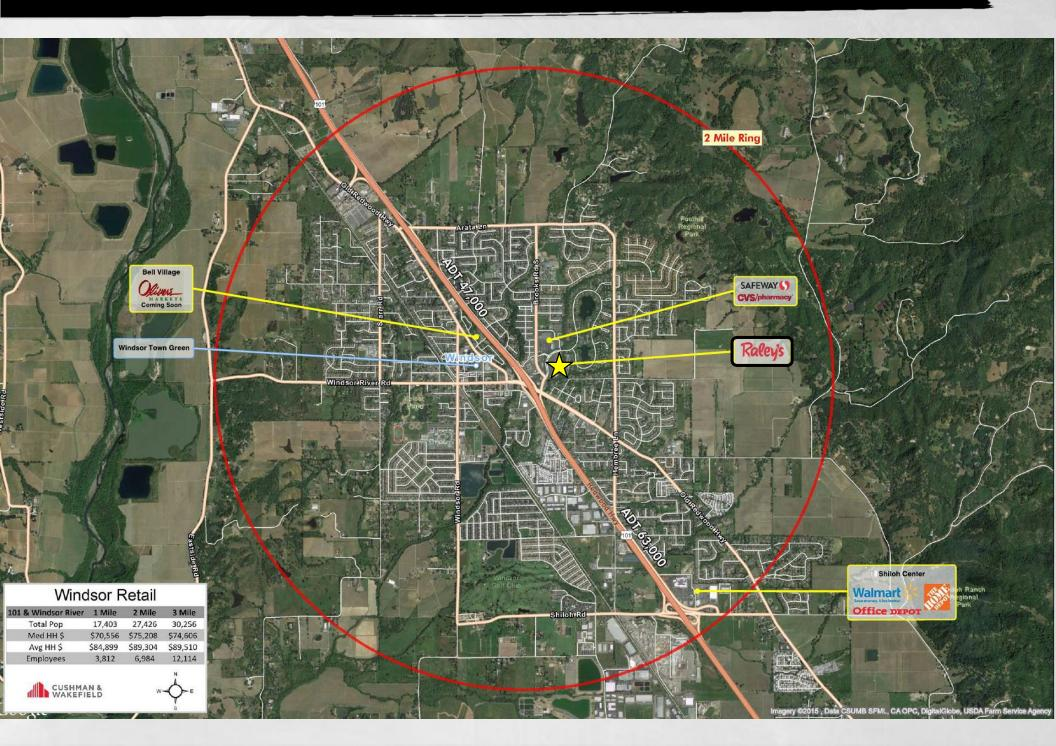
Jones Lang LaSalle Brokerage, Inc. Real Estate License #: 01856260. Although information has been obtained from sources deemed reliable, neither Owner nor JLL makes any guarantees, warranties or representations, express or implied, as to the completeness or accuracy as to the information contained herein. Any projections, opinions, assumptions or estimates used are for example only. There may be differences between projected and actual results, and those differences may be material. The Property may be withdrawn without notice. Neither Owner nor JLL accepts any liability for any loss or damage suffered by any party resulting from reliance on this information. If the recipient of this information has signed a confidentiality agreement regarding this matter, this information is subject to the terms of that agreement. ©2017 Jones Lang LaSalle IP. Inc. All reliables evend.

## orte plan | LAKEWOOD SHOPPING CENTER

| Suite     | Tenant                     | SF<br>11,468 |  |
|-----------|----------------------------|--------------|--|
| 8928      | DiamondStrong              |              |  |
| 8908      | Available                  | 1,905        |  |
| 8900      | Available                  | 680<br>1,370 |  |
| 8896      | Lakewood Wash'nDry         |              |  |
| 8890      | Available                  | 1,366        |  |
| 8888      | WindsorOaksVet             | 1,500        |  |
| 8886      | Joyce Chang, DDS           | 1,230        |  |
| 8884-8866 | KellyMoore                 | 5,372        |  |
| 8852      | Raley's                    | 56,477       |  |
| 8848      | WindsorBeautySalon         | 825          |  |
| 8844      | Available                  | 2,246        |  |
| 8840      | Yinkeng Chinese Restaurant | 1,525        |  |
| 8836      | Little Caesars             | 1,301        |  |
| 8832      | Mi Pueblo                  | 2,272        |  |
| 8828      | BlueMoonSpa                | 820          |  |
| 8824      | Passion Nails              | 820          |  |
| 8800      | U.S. Postal Service        | 8,483        |  |
| 8796      | Vintage Jewelers           | 1,560        |  |
| 8794      | Papa Murphy's              | 979          |  |
| 8790      | Available                  | 1,300        |  |
| 8786      | NoQuarter Brewery          | 1,300        |  |
| 8787      | Tickled Pink Gift Shop     | 900          |  |
| 8778      | Lakewood Dry Cleaners      | 1,000        |  |
| 8774      | SkilletsCafe               | 1,200        |  |
|           | Total                      | 107,769      |  |

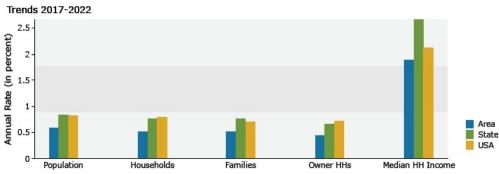


# windoor trade map | LAKEWOOD SHOPPING CENTER



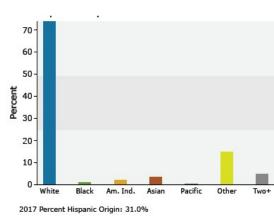
## demographics | LAKEWOOD SHOPPING CENTER

|                               | 1 mile    | 3 miles   | 5 mile   |
|-------------------------------|-----------|-----------|--|
| Census 2010 Summary           |           |           |  |
| Population                    | 16,725    | 30,479    | 42,005   |
| Households                    | 5,692     | 10,350    | 14,885   |
| Families                      | 4,084     | 7,565     | 10,609   |
| Average Household Size        | 2.93      | 2.92      | 2.79   |
| Owner Occupied Housing Units  | 4,225     | 7,758     | 10,583   |
| Renter Occupied Housing Units | 1,467     | 2,592     | 4,302  |
| Median Age                    | 37.8      | 38.0      | 38.6   |
|                               |           |           | 14,885<br>10,605<br>2,75<br>10,585<br>4,307<br>38.6<br>4,307<br>38.6 |
| 2017 Summary                  |           |           |  |
| Population                    | 17,380    | 31,783    | 43,711   |
| Households                    | 5,854     | 10,676    | 15,334   |
| Families                      | 4,197     | 7,798     | 10,92€   |
| Average Household Size        | 2.97      | 2.95      | 2.82   |
| Owner Occupied Housing Units  | 4,267     | 7,873     | 10,72:   |
| Renter Occupied Housing Units | 1,587     | 2,803     | 4,611  |
| Median Age                    | 38.6      | 38.9      | 39.9   |
| Median Household Income       | \$81,106  | \$81,406  | \$79,344   |
| Average Household Income      | \$102,801 | \$104,096 | \$101,930  |
|                               |           |           |  |
| 2022 Summary                  |           |           |  |
| Population                    | 17,892    | 32,756    | 45,01  |
| Households                    | 6,002     | 10,958    | 15,73  |
| Families                      | 4,299     | 8,001     | 11,20  |
| Average Household Size        | 2.98      | 2.96      | 2.8  |
| Owner Occupied Housing Units  | 4,345     | 8,038     | 10,96  |
| Renter Occupied Housing Units | 1,656     | 2,921     | 4,76   |
| Median Age                    | 38.9      | 39.1      | 40.  |
| Median Household Income       | \$88,211  | \$89,379  | \$87,12  |
| Average Household Income      | \$116,460 | \$118,252 | \$115,31 \$7   |
|                               |           |           | **   |
| Trends: 2017-2022 Annual Rate |           |           |  |
| Population                    | 0.58%     | 0.60%     | 0.59%  |
| Households                    | 0.50%     | 0.52%     | 0.51%  |
| Families                      | 0.48%     | 0.52%     | 0.51%  |
| Owner Households              | 0.36%     | 0.42%     | 0.44%  |
| Median Household Income       | 1.69%     | 1.89%     | 1.89%  |



Population by Age





| Data for all businesses in area                           | 1 mile | 3 miles | 5 miles |
|---|--------|---------|---------|
| Fotal Businesses:   | 475    | 1,201   | 1,740   |
| Total Employees:  | 3,749  | 13,102  | 18,874  |
| Total Residential Population:                             | 17,380 | 31,783  | 43,711  |
| Employee/Residential Population Ratio (per 100 Residents) | 22     | 41      | 43      |