
The Courts NWI - Sports Complex 127 E Hwy 6, VALPARAISO, INDIANA

60,000 SF Facility 22 Acres



Brian Coleman Commercial Broker 219 210 2493 bcoleman@cbcregroup.com



Summary

Property Description

- High-quality built Sports + Training Complex for basketball, gymnastics, pickleball and other activities situated on 22 acres at the junction of E US Hwy 6 and N St Rd 49 (dual lanes) between Valparaiso and Chesterton in Northwest Indiana.
- 60,000 SF steel frame building with 32' ceilings including 4 regulation size basketball courts, large gymnastics and cheerleading training area, 3,740 SF offices, restrooms, concession area and pro-shop.
- Opportunity for conversion to 14+ pickleball courts.
- Outdoor area includes 80,000 SF grass playing field and lighted parking lots for 275 vehicles.
- 12 AC surplus land for additional development.
- Zoning CH High Intensity Commercial District allows for many commercial, industrial and institution uses.
- · Ideal for re-purposing.

Offering Summary

Asking Price: \$6,000,000
Building Size: 60,000 SF
Lot Size: 22.4 Acres
Zoning: CH High Intensity
Commercial

Recent Financial Performance

• 2023 Revenue: \$997,400

Location Overview

- At NE junction E US Hwy 6 & N St Rd 49, Northwest Indiana
- Directly across from Northwest Health Hospital
- Nearby connections to I-90, I-94 and I-65
- Chesterton 5 miles
- Valparaiso University 6.5 miles
- Chicago (Downtown) 48 miles
- · South Bend 42 miles
- Indianapolis 100 miles





Location – 127 E Hwy 6, Valparaiso, IN



Brian Coleman

Rick Lahey

Sports Facility - 60,000 SF



Brian Coleman Commercial Broker 219 210 2493 bcoleman@cbcregroup.com

Northwest Indiana





Brian Coleman Commercial Broker 219 210 2493 bcoleman@cbcregroup.com













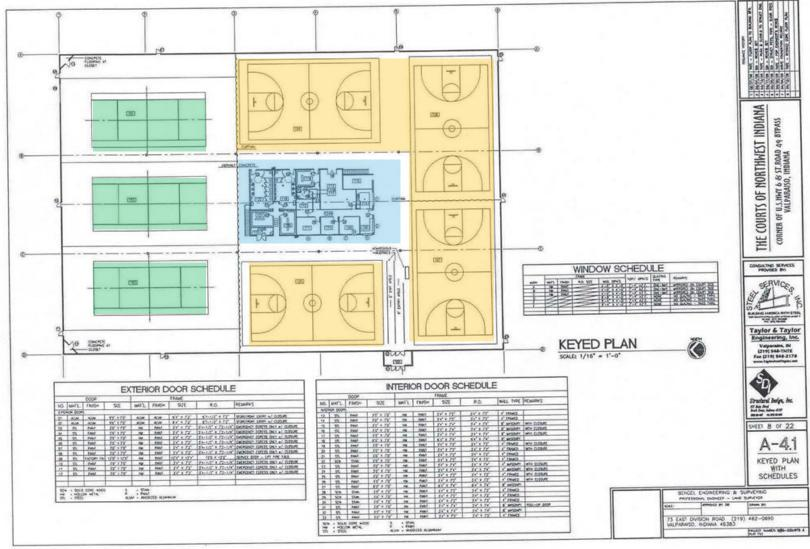








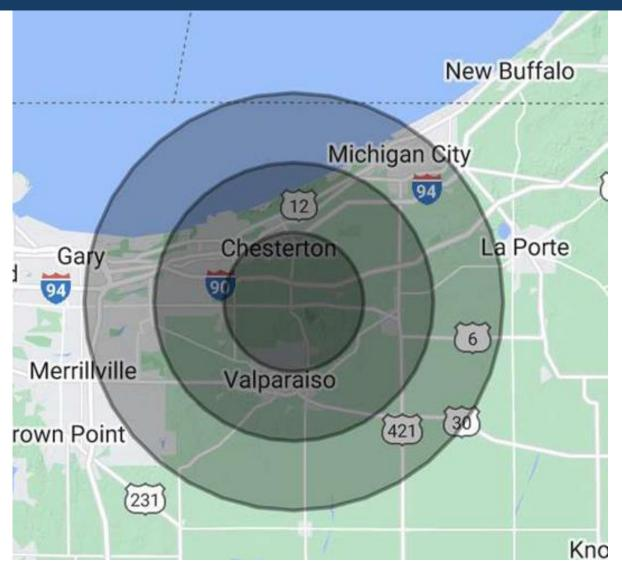
Floorplans – 60,000 SF Building



Brian Coleman Commercial Broker 219 210 2493 bcoleman@cbcregroup.com



Demographics



POPULATION	5 Miles	10 Miles	15 Miles
Total Population	54,954 42	164,208 41	314,134 41
Average Age Average Age Male	41	40	40
Average Age Female	43	42	42
HOUSEHOLDS & INCOME	5 Miles	10 Miles	15 Miles
Total Households	21,859	63,719	122,638

Brian Coleman Commercial Broker 219 210 2493 bcoleman@cbcregroup.com



Indiana Business Climate

INCOME TAX: 4.9 %

Indiana's corporate adjusted gross income tax is calculated at a flat percentage of the company's adjusted gross income attributable to the company's Indiana sales.

To determine Indiana's share of an interstate or international corporation's taxable income, a company's adjusted gross income is apportioned based upon a single sales factor with Indiana's portion based solely on the portion of the company's sales in Indiana.

MI: 6% OH: N/A KY: 5% IL: 9.5%

COMPETITIVE TAX RATES

Tax rates and exemptions vary among local jurisdictions, but real and personal property tax rates are constitutionally capped at 3% in Indiana.

Individual Income Tax Rate: 3.05%

MI: 4.25% | OH: 3.5% | KY: 4% | IL: 4.95% | IN: 3.05%



Michigan: AA+ Ohio: AAA Kentucky: AA Illinois: A-(Fitch, 2024)

UNEMPLOYMENT 1NSURANCE RATE: 2.5%

Indiana's applied rate for new employers (less than 36 months) is 2.5%, except NAICS code 23 is 3.23% or government rate is 1.6%. Premiums are based on the first \$9,500 of wages.

Employers that no longer hold new employer status and are not subject to the penalty rate qualify for an experience-based merit rate.

UI Tax for New Employers: \$238

WORKER'S COMPENSATION PREMIUM RATE RANK: 4th

Indiana offers a competitive environment for business, with less red tape and higher rankings to impact your bottom line.

MI: 14th OH: 5th KY: 6th IL: 33rd

RIGHT TO WORK: YES

Indiana is a right to work state with a business-friendly environment.

MI: NO OH: NO KY: YES IL: NO

Indiana Business Climate America's Top State

