SILVERADO RANCH PLAZA

SWC Silverado Ranch & Eastern 9701 S. Eastern Ave. Las Vegas, NV 89183





£ 702.740.0046

Michaels

- 702.343.0904
- LICENSE # BS.0146680.LLC

% 702.740.0048

- 702.325.7990
- cory@dunbarcommercial.com LICENSE# S.0179995





five BEL°W Marshalls

LAST UPDATED: 10/9/2024



- ✓ Sizes: 1,000 SF 15,560 SF
- Lease Rate: Contact Broker
- ✓ NNNs: Contact Broker
- ✓ Availability: Immediate

▽ FEATURES

- □ Join Target, Marshalls, Nike, Five Below,
- Ulta Beauty, Petsmart, Michaels, & more
- Centrally located between residential MP

Silverado Ranch, Anthem & Inspirada

*(Placer.AI)



SILVERADO RANCH PLAZA

SWC Silverado Ranch & Eastern 9701 S. Eastern Ave. Las Vegas, NV

Jeanene McClenahan-Maxson

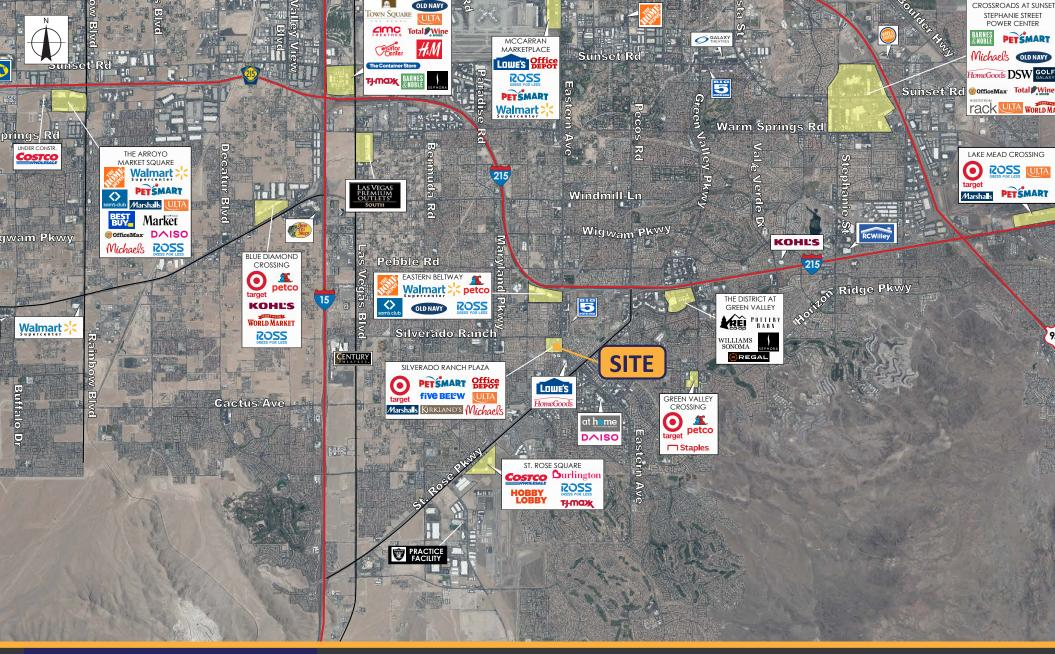
- £ 702.740.0046
- 702.343.0904

Cory Argubright

- £ 702.740.0048
- 702.325.7990







SILVERADO RANCH PLAZA

SWC Silverado Ranch & Eastern 9701 S. Eastern Ave. Las Vegas, NV

Jeanene McClenahan-Maxson

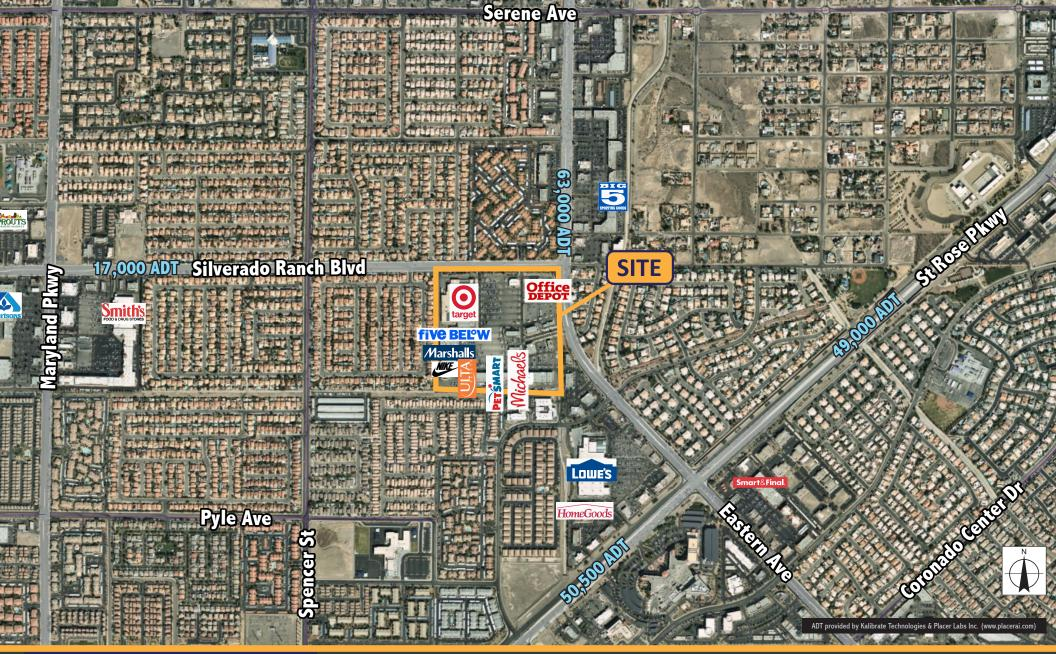
- £ 702.740.0046
- 702.343.0904

Cory Argubright

- **%** 702.740.0048
- 702.325.7990







SILVERADO RANCH PLAZA

SWC Silverado Ranch & Eastern 9701 S. Eastern Ave. Las Vegas, NV

Jeanene McClenahan-Maxson

- **6** 702.740.0046
- 702.343.0904

Cory Argubright

- **%** 702.740.0048
- 702.325.7990





3 MILE DEMOGRAPHICS

2024 Population



165,681

2024 Average Household Income



\$120,459

2024 Households

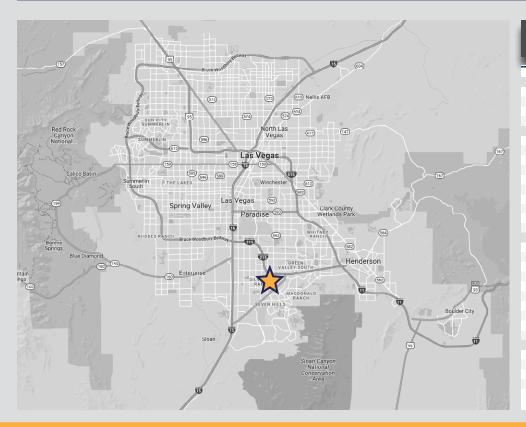


67,268

5-Year Projected Population Growth



4.1%



DEMOGRAPHIC REPORT

	1 mile	3 miles	5 miles
Census 2020 Summary			
Population	20,077	159,172	299,504
Households	8,164	63,855	121,966
Average Household Size	2.46	2.49	2.45
2024 Summary			
Population	20,825	165,681	318,784
Households	8,575	67,268	130,472
Families	5,007	41,904	81,270
Average Household Size	2.43	2.46	2.44
Owner Occupied Housing Units	4,142	40,694	79,447
Renter Occupied Housing Units	4,433	26,574	51,025
Median Age	36.8	41.4	41.8
Median Household Income	\$77,666	\$89,116	\$90,991
Average Household Income	\$102,783	\$120,459	\$123,384
2029 Summary			
Population	21,982	172,551	334,431
Households	9,185	70,891	138,164
Families	5,334	44,071	85,990
Average Household Size	2.39	2.43	2.42
Owner Occupied Housing Units	4,558	43,615	84,964
Renter Occupied Housing Units	4,627	27,277	53,201
Median Age	38.4	42.5	42.9
Median Household Income	\$88,107	\$104,231	\$105,852
Average Household Income	\$118,514	\$139,137	\$142,847
Trends: 2024-2029 Annual Rate			
Population	1.09%	0.82%	0.96%
Households	1.38%	1.05%	1.15%
Families	1.27%	1.01%	1.14%
Owner Households	1.93%	1.40%	1.35%
Median Household Income	2.55%	3.18%	3.07%

SILVERADO RANCH PLAZA

SWC Silverado Ranch & Eastern 9701 S. Eastern Ave. Las Vegas, NV

Jeanene McClenahan-Maxson

% 702.740.0046

702.343.0904

Cory Argubright

% 702.740.0048

702.325.7990



