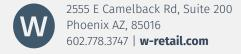


BRYAN LEDBETTER

602.795.8670 bledbetter@w-retail.com KATIE WEEKS

602.368.1372 kweeks@w-retail.com



SWC Loop 101 & Ray Road | Chandler, AZ





LOCATION DESCRIPTION

SWC Loop 101 & Ray Rd - Chandler

PROPERTY HIGHLIGHTS

- Beautiful Architecture Detailing in a Park-Like Setting
- 1,109 SF former Poke Restaurant Space Available
- 1/4 mile West of the Loop 101 and less than 2 miles North of the Loop 202 along Ray Rd
- High Traffic & Employment Corridor
- Surrounded by Over 500K SF of Office Space
- 251 Apartment Complexes within a 5-mile radius and an additional 2,084 units Under Construction/Planned

AREA CO-TENANTS



















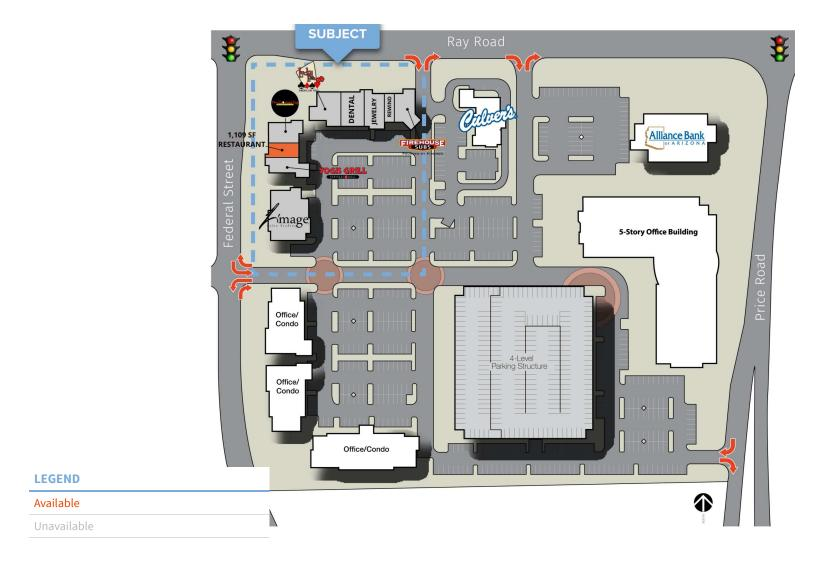








SWC Loop 101 & Ray Road | Chandler, AZ





SWC Loop 101 & Ray Road | Chandler, AZ

LEASE INFORMATION

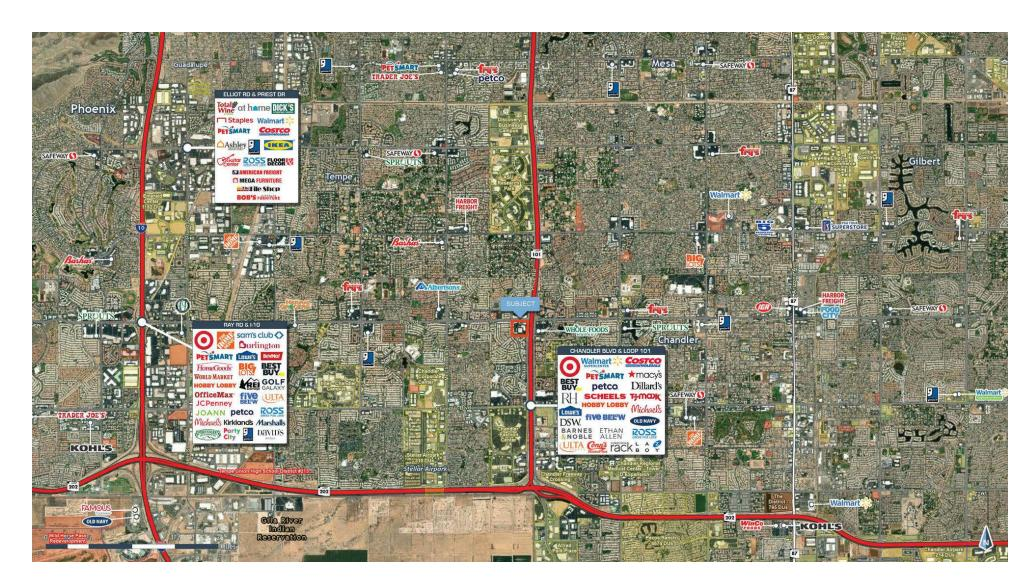
Lease Type:	NNN	Lease Term:	Negotiable
Total Space:	1,109 SF	Lease Rate:	CONTACT FOR PRICING

AVAILABLE SPACES

TENANT	SIZE	DESCRIPTION	VIDEO
FIREHOUSE SUBS	1,800 SF	-	-
REWIND CRAFT SOFT SERVE + TEA	1,109 SF	-	-
CHRISTOPHER'S FINE DIAMONDS	2,285 SF	-	-
JOHN PATTERSON DENTAL	1,107 SF	-	-
LUCKY LOU'S GRILL	3,221 SF	-	-
THE CROWNED EGG	2,089 SF	-	-
Available	1,109 SF	RESTAURANT SPACE	<u>View Here</u>
YOGI'S GRILL	1,980 SF	-	-
L'MAGE SALON STUDIOS	5,188 SF	-	-
	FIREHOUSE SUBS REWIND CRAFT SOFT SERVE + TEA CHRISTOPHER'S FINE DIAMONDS JOHN PATTERSON DENTAL LUCKY LOU'S GRILL THE CROWNED EGG Available YOGI'S GRILL	FIREHOUSE SUBS REWIND CRAFT SOFT SERVE + TEA 1,109 SF CHRISTOPHER'S FINE DIAMONDS 2,285 SF JOHN PATTERSON DENTAL 1,107 SF LUCKY LOU'S GRILL 3,221 SF THE CROWNED EGG 2,089 SF Available 1,109 SF YOGI'S GRILL 1,980 SF	FIREHOUSE SUBS REWIND CRAFT SOFT SERVE + TEA 1,109 SF CHRISTOPHER'S FINE DIAMONDS 2,285 SF JOHN PATTERSON DENTAL 1,107 SF LUCKY LOU'S GRILL 3,221 SF THE CROWNED EGG 2,089 SF Available 1,109 SF RESTAURANT SPACE YOGI'S GRILL 1,980 SF -



SWC Loop 101 & Ray Road | Chandler, AZ



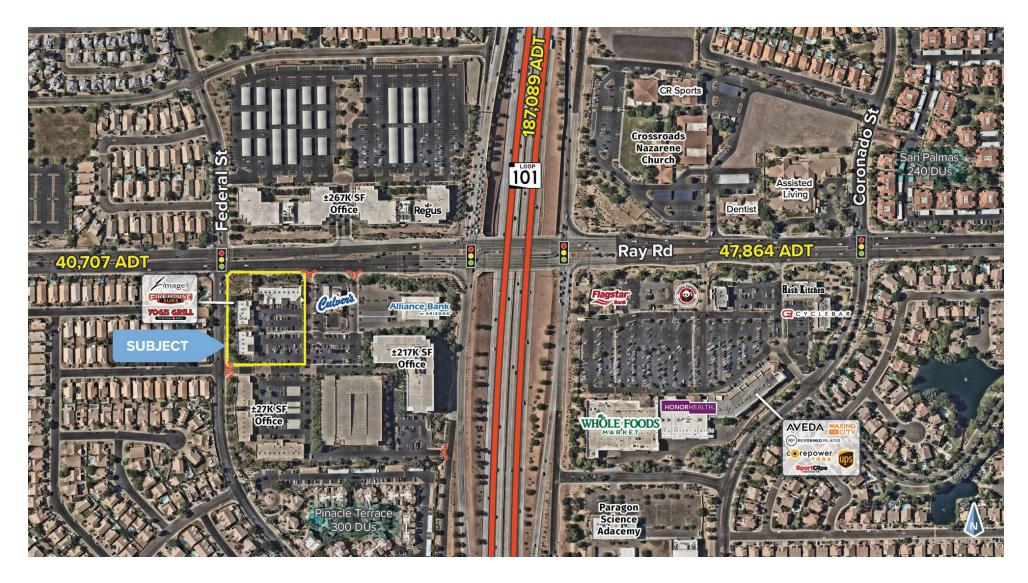


SWC Loop 101 & Ray Road | Chandler, AZ





SWC Loop 101 & Ray Road | Chandler, AZ





SWC Loop 101 & Ray Road | Chandler, AZ

POPULATION			HOUSEHOLD INCOME			5	DAYTIME WORKFORCE				
	1 MILE	3 MILES	5 MILES		1 MILE	3 MILES	5 MILES		1 MILE	3 MILES	5 MILES
Area Total	17,960	119,718	305,206	Median	\$109,117	\$104,601	\$95,914	Total Businesses	612	4,175	12,462
Median Age	37.3	39.0	37.1	Average	\$146,351	\$134,981	\$124,164	Employees	9,167	64,579	190,540
								Daytime Population	18,827	128,530	355,623
	EDUCAT	ION		EMPLOYMENT			HOUSEHOLD STATISTICS				
	1 MILE	3 MILES	5 MILES		1 MILE	3 MILES	5 MILES		1 MILE	3 MILES	5 MILES
Percentage with Degrees	64.5%	60.5%	57.5%	White Collar	75.9%	74.3%	72.3%	Households	7,239	49,624	128,416
205.000				Services	8.8%	11.9%	13.3%	Median Home Value	\$487,202	\$476,855	\$467,647
				Blue Collar	15.4%	13.8%	14.4%	Trome value			



^{*2024} Demographic data derived from ESRI