





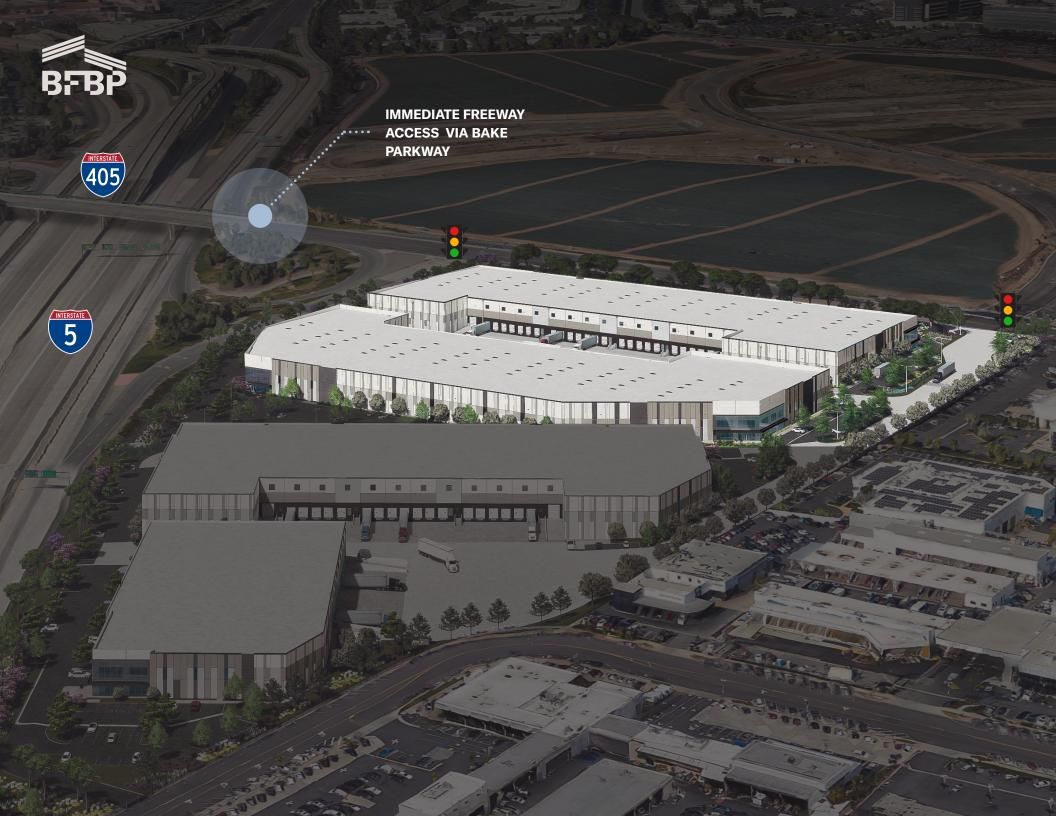
Property Features BAKE FREEWAY BUSINESS PARK

15700 BAKE PARKWAY

Lot Size:411,213 SF (±9.5 Acres)
Building Size: 176,337 SF
Warehouse: 158,169 SF
Office: 18,168 SF
Dock High Doors:
Ground Level Doors:
Parking Stalls: 186 (1.1:1,000)
Clear Height: 36'
Column Spacing: 54'x50' Typical

15800 BAKE PARKWAY

Lot Size: 431,982 SF (±10 Acres)
Building Size:
Warehouse:
Office:
Dock High Doors:
Ground Level Doors:
Parking Stalls:
Clear Height:
Column Spacing: 54'x50' Typical





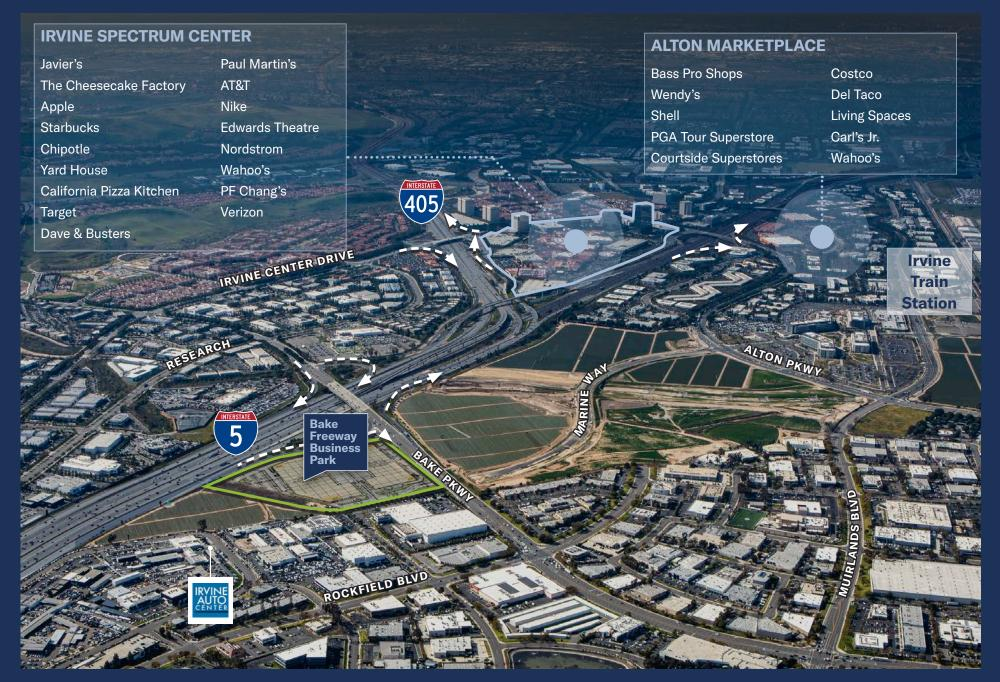
Building 1 & Building 2 - Phase 1

BAKE FREEWAY BUSINESS PARK





Prime Irvine Location





Proximity to Airports & Ports

BAKE FREEWAY BUSINESS PARK

±9.7 MI

JOHN WAYNE AIRPORT (SNA)

±33.9 MI

LONG BEACH AIRPORT (LGB)

±40.7 MI

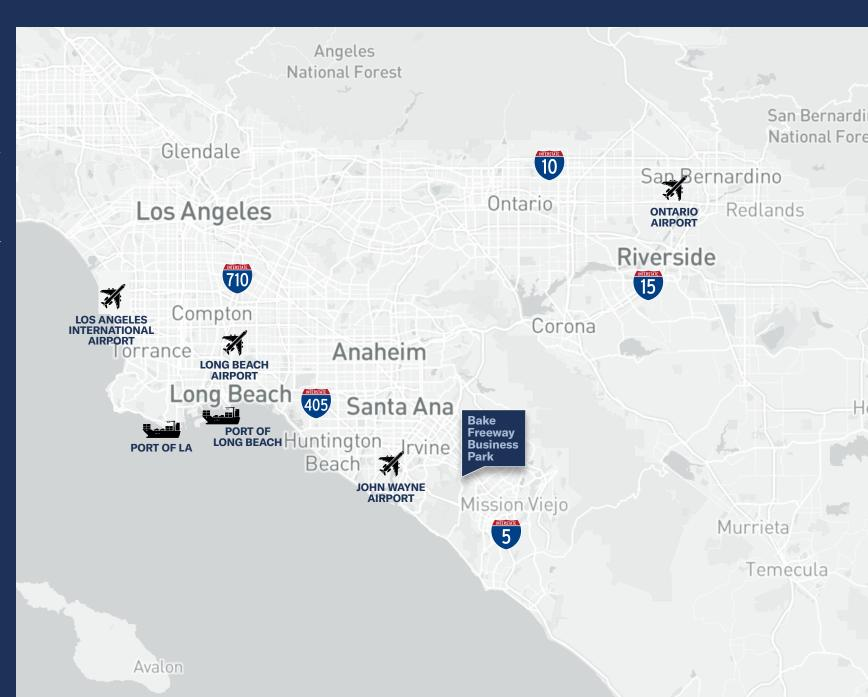
PORT OF LONG BEACH/LA

±42.9 MI

ONTARIO INT'L AIRPORT (ONT)

±48.9 MI

LA INT'L AIRPORT (LAX)





Area Demographics

BAKE FREEWAY BUSINESS PARK

Demographic Brief

Population: Current Year Estimate

1 Miles	3 Miles	5 Miles
2,105	105,840	345,260

Households: Current Year Estimate

1 Miles	3 Miles	5 Miles
890	45,113	132,192

Household Income: Average Household Income

1 Miles	3 Miles	5 Miles
\$115,291	\$148,756	\$169,038

Projected Household Income: 2028

1 Miles	3 Miles	5 Miles
\$137,668	\$171,365	\$194,085

Education: Bachelor's Degree or Higher

1 Miles	3 Miles	5 Miles
738	46,016	151,367

Place of Work: Employees

1 Miles	3 Miles	5 Miles
29,161	134,193	228,872







BAKE FREEWAY BUSINESS PARK

15700 & 15800 BAKE PARKWAY IRVINE, CALIFORNIA



For more information, please contact:

Gregg Haly

Executive Vice President Lic. 00937913 +1 949 725 8632 gregg.haly@cbre.com

Jeff Carr

Senior Vice President Lic. 0109600 +1 949 725 8631 jeff.carr@cbre.com

Lic. 01417664 +1 949 725 8474 allison.kelly@cbre.com Senior Vice President Lic. 01099644 +1 949 725 8545 carol.trapani@cbre.com

© 2024 CBRE, Inc. All rights reserved. This information has been obtained from reliable sources but has not been verified for accuracy or completeness. CBRE, Inc. makes no guarantee, representation, or warranty and accepts no responsibility or liability for the accuracy, completeness, or reliability of the information contained herein. You should conduct a careful, independent investigation of the property and verify all information. Any reliance on this information is solely at your own risk. CBRE and the CBRE logo are service marks of CBRE, Inc. All other marks displayed on this document are the property of their respective owners, and the use of such marks does not imply any affiliation with or endorsement of CBRE. Photos herein are the property of their respective owners. Use of these images without the express written consent of the owner is prohibited.



