241& 251 KING ST.

1

FOR LEASE IN BARRIE

25



JOHN MESSINA, FRI Broker Tel: 416-452-2430 johnmessina@rogers.com

24

SILVIA DI MONTE, Broker of Record Tel: 416-805-9957 realteam@realinvest.ca

REALINVEST CANADA INC., BROKERAGE

29 Marble Bridge Drive Richmond Hill, ON L4E4K5 T: 416-636-2228 www.realinvest.ca

ALL INFORMATION FURNISHED REGARDING PROPERTY FOR SALE OR LEASE IS FROM SOURCES DEEMED RELIABLE; BUT NO WARRANTY OR REPRESENTATION IS MADE AS TO THE ACCURACY THEREOF AND THE SAME IS SUBMITTED SUBJECT TO

ERRORS, OMISSIONS, CHANGE OF PRICE, RENTAL OR OTHER CONDITIONS, PRIOR TO SALE OR LEASE OR WITHDRAWAL NOTICE.

Property Details:

The City of BARRIE

Address: 241 & 251 King St., Barrie

Location: Mapleview Drive W and Reid Drive, Barrie

Description: Two New Multi Unit Industrial Buildings with a total of 12 units ranging in size from 2594 sq.ft

Finished office Space: As per Plan Clear Height: 21 Feet

Drive In doors: 14 x 14 feet

Power: 60 amp 600 Volts (Speak to L.A. for power requirements)

Warehouse Heating: 2 Gas Fired Unit Heaters

Office HVAC: Heated and Cooled by Mitsubishi Ductless Unit; Baseboard Heaters in Vestibule

Zoning : LI- Light Industrial

Lease Rates: \$15.00 - \$16.00/ sq.ft. net

TMI: \$5.50 / sq.ft. Est: 2023

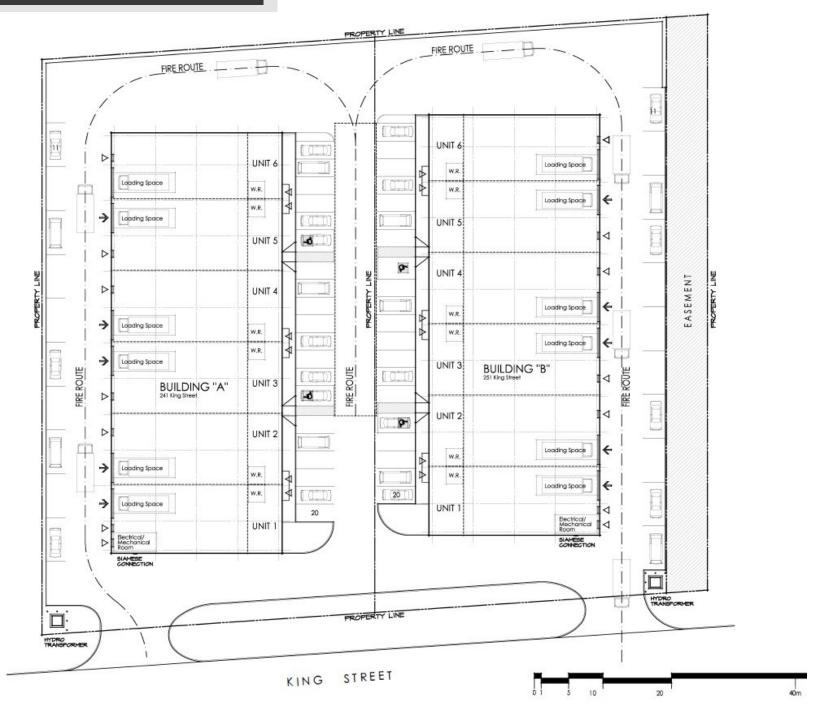
Possession: Immediate

<u>HIGHLIGHTS</u>

- Located in the Highly Coveted South Barrie Business Park
- Easy Access to Hwy 400 via Mapleview Inter change,
- Close proximity to Highway 400
- Mapleview Drive West Transit to Go Station
- The area is home to numerous restaurants and shops.
 - Barrie is a growing city with a booming economy that presents numerous opportunities for businesses of all sizes.



BUILDING PLAN























		241 King Street			
Unit #	Total Floor Area	Office Area	Industrial Area	Common Area	Gross Leasable Area (GLA)
1	Leased				
2	Leased				
3	Leased				
4	Leased				
5	Leased				
6	2,703.89	471.14	2,232.75	37.14	2,741.03
Total	16,984.25	3,064.81	13,919.44	222.84	17,207.09

		251 King Street			
Unit #	Total Floor Area	Office Area	Industrial Area	Common Area	Gross Leasable Area (GLA)
1	2,594.64	491.27	2,103.37	37.14	2,631.78
2	Leased				
3	Leased				
4	2,921.43	525.60	2,395.83	37.14	2,958.57
5	2,921.43	525.60	2,395.83	37.14	2,958.57
6	Leased				
Total	16,984.25	3,064.81	13,919.44	222.84	17,207.09

ALL INFORMATION FURNISHED REGARDING PROPERTY FOR SALE OR LEASE IS FROM SOURCES DEEMED RELIABLE; BUT NO WARRANTY OR REPRESENTATION IS MADE AS TO THE ACCURACY THEREOF AND THE SAME IS SUBMITTED SUBJECT TO ERRORS, OMISSIONS, CHANGE OF PRICE, RENTAL OR OTHER CONDITIONS, PRIOR TO SALE OR LEASE OR WITHDRAWAL NOTICE.

ZONING PROVISIONS

		Table 7.2				
	Zones					
Uses	Business Park (BP) (Formerly EM1- Business Park)	Light Industrial (LI) (Formerly EM1- Business Park and EM3- Service Industrial Zones)	Highway Industrial (HI) (Formerly EM2- Highway 400 Industrial)	General Industrial (GI) (Formerly EM4- General Industrial)	Restricted Industrial (RI) (Formerly EM5- Restricted Industrial)	
Industrial Uses				4		
Abattoir					X	
Animal Shelter		X		X		
Bakery		х	Х	Х		
Concrete Product Manufacturing				x		
Concrete Ready Mix Plant					X	
Excavation and Processing of Mineral Aggregate Resources					x	
Foundry				X	X	
Manufacturing and Processing in Wholly Enclosed Buildings	x	х	x	x	x	
Manufacturing, Refining, or Rendering of Noxious Products					x	
Material Recovery Facility				X(1)	X ⁽¹⁾	
Medical Marihuana Production Facility				x		
Outdoor Storage		X	X	X	X	
Outdoor Storage of Sand, Gravel, Stone, Soil or Salt					x	
Printing and Publishing	X	X	X	X		
Rail Transfer Facility		X	X	X		
Recyclable Materials Transfer Station				X ⁽¹⁾	X ⁽¹⁾	

ZONING PROVISIONS

		Table 7.2				
	Zones					
Uses	Business Park (BP) (Formerly EM1- Business Park)	Light Industrial (LI) (Formerly EM1- Business Park and EM3- Service Industrial Zones)	Highway Industrial (HI) (Formerly EM2- Highway 400 Industrial)	General Industrial (GI) (Formerly EM4- General Industrial)	Restricted Industrial (RI) (Formerly EM5- Restricted Industrial)	
Recycling Facility Concrete					x	
And/Or Asphalt					~	
Rental Store Excluding Video and Electronic Rentals		×		×		
Research/Development Facility	X	×	×	X		
Self Storage		×		X		
Truck Terminal				X		
Warehousing in wholly enclosed buildings excluding self storage	×	×	×	×		
Wholesale Establishment		×	X	X		
Commercial Uses						
Accessory Employee Use	x	x	X	x	X	
Accessory Retail	X	X	X	X		
Adult Entertainment Parlour				X		
Assembly Hall	X	x	X			
Automotive Repair						
Establishment		×		×		
Bank	×	×	X (As part of a multi- tenant building)			
Building Supply Centre (2)		×	X ⁽²⁾ (As part of a multi- tenant building)	×		
Car Wash		x		X		
Conference Centre	X	×	X			
Custom Workshop		X		x		
Data Processing Centre	×	X	x	x		
Drive Through Facility	×	x	X	x		
Dry Cleaning Establishment		x		X		
Fitness or Health Club	×	×				
Golf Driving Range (outdoor)				x		
Hotel, Motel	X	x	x			
Miniature Golf (outdoor)		×				

ZONING PROVISIONS

		Table 7.2				
	Zones					
Uses	Business Park (BP) (Formerly EM1- Business Park)	Light Industrial (LI) (Formerly EM1- Business Park and EM3- Service Industrial Zones)	Highway Industrial (HI) (Formerly EM2- Highway 400 Industrial)	General Industrial (GI) (Formerly EM4- General Industrial)	Restricted Industrial (RI) (Formerly EM5- Restricted Industrial)	
Nursery or Garden Supply Centre		x		×		
Office	X	X	X	X		
Office, Medical	X	X	X			
Outdoor Display and Sales Area		x		x		
Photography Studio	X	X				
Private Club		X				
Recreational Establishment		X				
Restaurant as part of multi- tenant building	×	×	x	x		
Service Store	X	X		X		
Trade Centre		X	Х			
Transmission Establishment, Cellular and Electronic				x	x	
Veterinary Clinic	X	X	X	X		
Agricultural Uses						
Heavy Equipment Dealer				X		
Kennel				X		
Kennel in wholly enclosed buildings		x				
Institutional Uses						
Child Care	X	X	I			
Commercial School	X	X	x			
Industrial School		X	X	x		
Place of Worship		X				
Funeral Service Provider		X				