



### 11 E Park Avenue Long Beach, NY

Available for Lease: 3,035 square foot pad opportunity



11 East Park Avenue Long Beach, NY



# EXCITING PAD OPPORTUNITY AT ONLY GROCERY ANCHORED SHOPPING CENTER IN LONG BEACH AVAILABLE | FOR LEASE

ADDRESS: 11 E Park Avenue

#### **SPACE AVAILABLE:**

3,035 square foot pad opportunity

**ASKING RENT: Negotiable** 

#### **CO-TENANTS:**

Stop & Shop, Cold Stone Creamery,

Subway, Dunkin' Donuts and

more

#### AREA RETAIL:

Starbucks, La Bottega, Bank of America, USPS, Citibank, AT&T and more

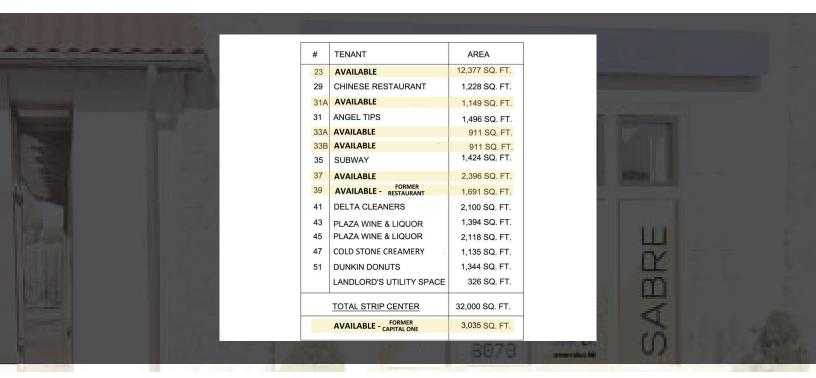
Demographics	1 mile	3 miles	5 miles
Population	24,461	42,550	55,900
Median HHI	\$81,590	\$87,167	\$94,428
Daytime Population	7,624	11,811	17,086

- Stop and Shop only large grocery anchor in Long Beach
- Located next to the LIRR Long Beach train station with 8,721 riders daily
- · Ample parking

11 East Park Avenue Long Beach, NY


#### SITE PLAN





11 East Park Avenue Long Beach, NY


### WELCOME TO LONG BEACH



Surfing, volleyball, free concerts, and food trucks are just some of the entertainment you'll find on Long Beach's iconic boardwalk




features a wide array of restaurants, bars and coffee shops.



11 East Park Avenue Long Beach, NY

#### **AREA GENERATORS**



William Diakakis diakakis@sabre.life | T 516 874 8070 x 1521

SABRE Real Estate Group, LLC | 500 Old Country Road Garden City NY 11530

sabre.life

© SABRE Real Estate Group, LLC. This information has been obtained from sources believed reliable. We have not verified it and make no guarantee, warranty or representation about it. Any projections, opinions, assumptions or estimates used are for example only and do not represent the current or future performance of the property. You and your advisors should conduct a careful, independent investigation of the property to determine to your satisfaction the suitability of the property for your needs.