

## FOR LEASE

# Civic Center -1548 Building

1548 Poole Blvd Yuba City, CA 95993

LEASE RATE: \$1.25 SF/MONTH (NNN)



#### Jeffrey Helm

Broker CalDRE #01428618 949.624.0630 jeff@helmre.com

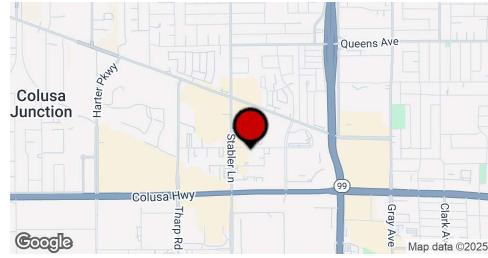
## **Executive Summary**

### Civic Center - 1548 Building

1548 Poole Blvd, Yuba City, CA 95993







#### **OFFERING SUMMARY**

| Lease Rate:      | \$1.25 SF/month (NNN)    |
|------------------|--------------------------|
| Building Size:   | 8,006 SF                 |
| Available SF:    | 1,792 - 3,584 SF         |
| Lot Size:        | 19,852 SF                |
| Number of Units: | 4                        |
| Year Built:      | 1986                     |
| Renovated:       | 2024                     |
| Zoning:          | Zoned C2 - Click For Use |



Broker CalDRF #01428618 949.624.0630 jeff@helmre.com

#### )6 SF 84 SF 2 SF 4 986 2024



#### **PROPERTY OVERVIEW**

Introducing 1548 Poole Blvd, Yuba City, CA, 95993 - a prime commercial property available for lease. This modern space boasts ample square footage, ideal for accommodating diverse business needs. With its strategic location, high visibility, and easy access, it offers an unparalleled opportunity for businesses to thrive. The property features customizable layouts, expansive parking, and top-notch amenities, ensuring a comfortable and efficient working environment. Whether for retail, office, or other commercial endeavors, this versatile property presents an exceptional canvas for creating a successful business venture. Don't miss the chance to elevate your business with this remarkable lease opportunity.

#### **PROPERTY HIGHLIGHTS**

- Modern and spacious commercial property
- Strategic location with high visibility and easy access
- Customizable layouts to suit diverse business needs
- Expansive parking for employees and customers

## **Lease Spaces**

## Civic Center - 1548 Building

1548 Poole Blvd, Yuba City, CA 95993





#### **LEASE INFORMATION**

| Lease Type:  | NNN              | Lease Term: | Negotiable      |
|--------------|------------------|-------------|-----------------|
| Total Space: | 1,792 - 3,584 SF | Lease Rate: | \$1.25 SF/month |

#### **AVAILABLE SPACES**

| SUITE          | TENANT    | SIZE (SF)        | LEASE TYPE | LEASE RATE      |
|----------------|-----------|------------------|------------|-----------------|
| 1548 - STE C-D | Available | 1,792 - 3,584 SF | NNN        | \$1.25 SF/month |

#### **Jeffrey Helm**

Broker CalDRE #01428618 949.624.0630 jeff@helmre.com

## **Site Plans**

## Civic Center - 1548 Building

1548 Poole Blvd, Yuba City, CA 95993





#### **Jeffrey Helm**

Broker CalDRE #01428618 949.624.0630 jeff@helmre.com

## **Floor Plans**

## Civic Center - 1548 Building

1548 Poole Blvd, Yuba City, CA 95993





SIZES AND DIMENSIONS ARE APPROXIMATE, ACTUAL MAY VARY.

#### **Jeffrey Helm**

Broker CalDRE #01428618 949.624.0630 jeff@helmre.com

## **Additional Photos**

## Civic Center - 1548 Building

1548 Poole Blvd, Yuba City, CA 95993





#### **Jeffrey Helm**

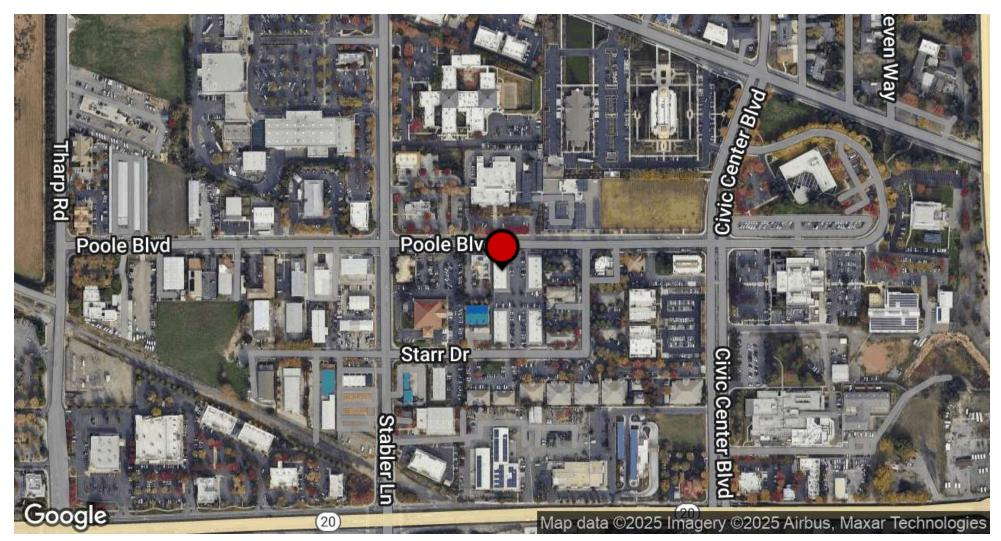
Broker CalDRE #01428618 949.624.0630 jeff@helmre.com

## **Location Map**

### Civic Center - 1548 Building

1548 Poole Blvd, Yuba City, CA 95993





#### **Jeffrey Helm**

Broker CalDRE #01428618 949.624.0630 jeff@helmre.com

## Civic Center - 1548 Building

1548 Poole Blvd, Yuba City, CA 95993

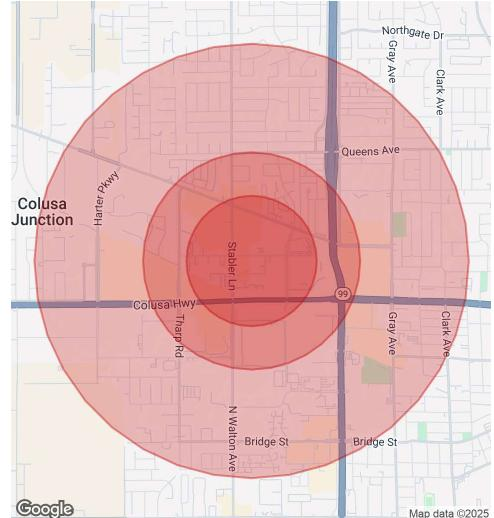


| POPULATION           | 0.3 MILES | 0.5 MILES | 1 MILE |
|----------------------|-----------|-----------|--------|
| Total Population     | 215       | 1,396     | 11,534 |
| Average Age          | 39        | 41        | 40     |
| Average Age (Male)   | 0         | 0         | 0      |
| Average Age (Female) | 0         | 0         | 0      |

| HOUSEHOLDS & INCOME | 0.3 MILES | 0.5 MILES | 1 MILE    |
|---------------------|-----------|-----------|-----------|
| Total Households    | 68        | 475       | 4,159     |
| # of Persons per HH | 3.2       | 2.9       | 2.8       |
| Average HH Income   | \$103,192 | \$85,336  | \$79,274  |
| Average House Value | \$493,897 | \$441,220 | \$427,300 |

| RACE              | 0.3 MILES | 0.5 MILES | 1 MILE |
|-------------------|-----------|-----------|--------|
| % White           | 33.0%     | 36.1%     | 40.9%  |
| % Black           | 1.4%      | 1.9%      | 2.5%   |
| % Asian           | 44.2%     | 36.9%     | 23.4%  |
| % Hawaiian        | 0.0%      | 0.1%      | 0.2%   |
| % American Indian | 0.9%      | 1.5%      | 2.7%   |
| % Other           | 9.8%      | 11.8%     | 17.1%  |

Demographics data derived from AlphaMap



#### **Jeffrey Helm**

Broker CalDRE #01428618 949.624.0630 jeff@helmre.com