
## RETAIL / FOOD SPACE FOR LEASE

HEART OF PICO & ROBERTSON

### 8946 W PICO BLVD, LOS ANGELES, CA




NEAL GOLUB
Vice President

Lic. 01023733 +1 310 550 2667 neal.golub@cbre.com **RYAN GURMAN** 

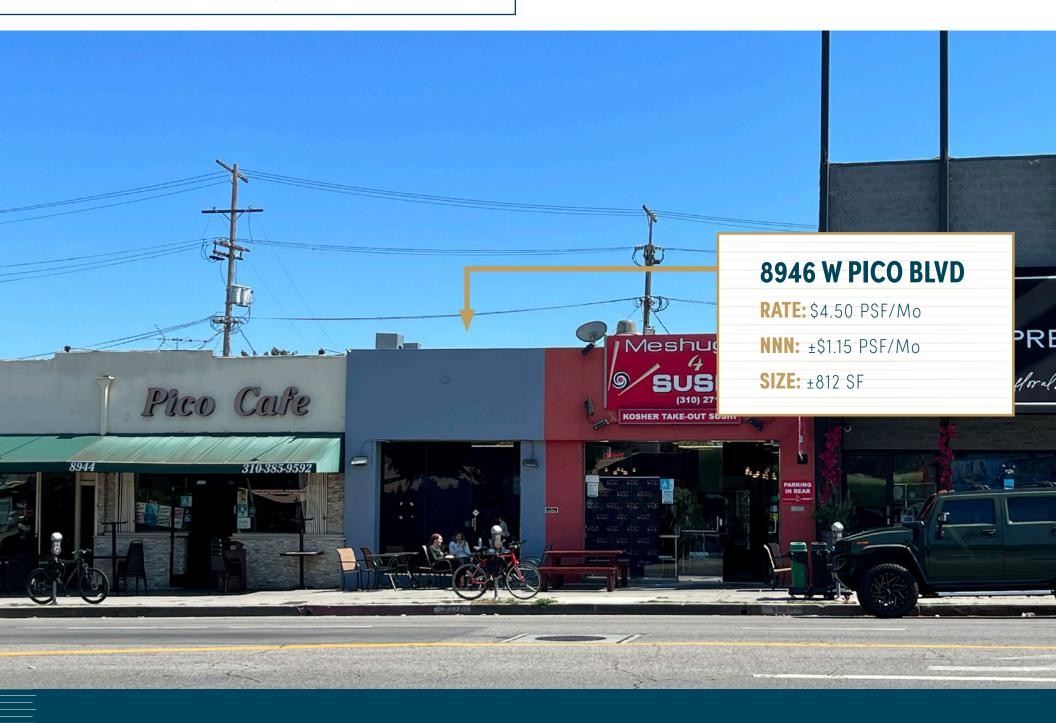
Vice President

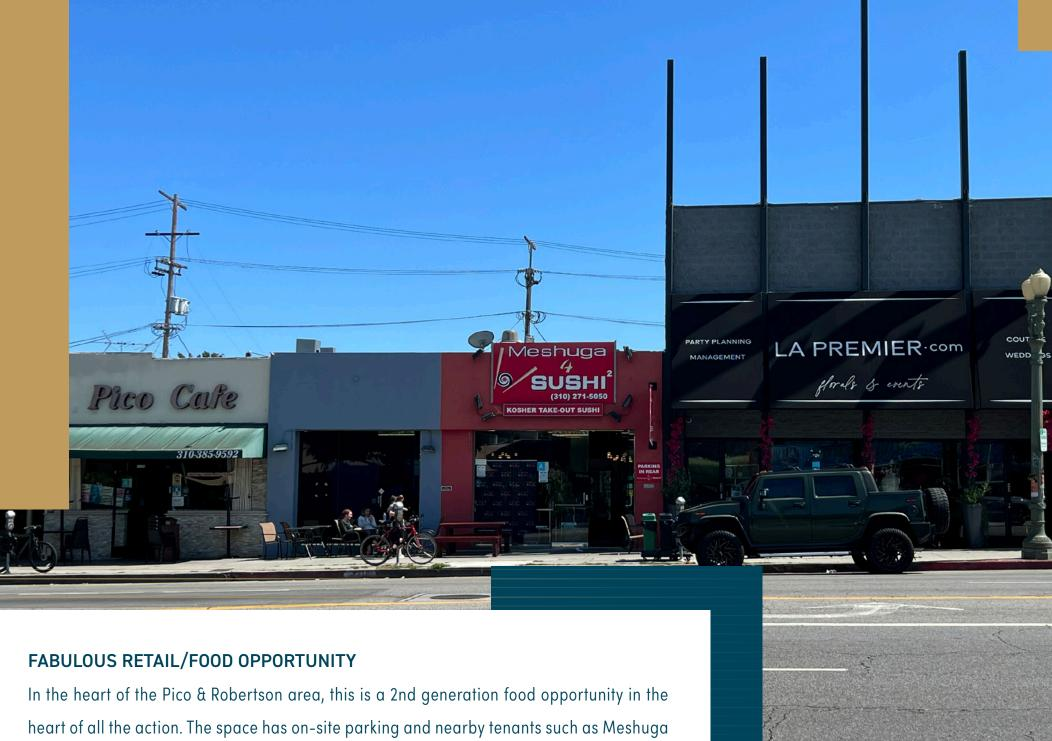
Lic. 01972081 +1 310 650 7545 ryan.gurman@cbre.com





# RETAIL/FOOD SPACE





Sushi, Schwartz Bakery, Lenny's Casita, Pizzeria Sei, Elat Market, Glatt Mart, and much more!

# **HIGHLIGHTS**



#### 8946 W PICO BLVD

Rate: \$4.50 PSF/Mo NNN: ±\$1.15 PSF/Mo Size: ±812 SF





Large Glass Storefront





Direct Deal Through Landlord



Outdoor Seating




Some Kitchen
Infrastructure (multiple sinks, floor drains, grease interceptor)





# PARKING



### LOS ANGELES

\$734BN
IN ECONOMIC OUTPUT

\$257BN IN SALARY + WAGES

\$318MM
IN CONSUMER
EXPENDITURES

4th

AMONG INTERNATIONAL CITIES
IN TOTAL BILLIONAIRES

Top 10
INTERNATIONAL CITY
FOR LUXURY HOME SALES

\$4.6MM
MEDIAN LUXURY HOME VALUE

\$1BN+
HOME FURNISHINGS SALES


## **DEMOGRAPHICS**

	1 MILE	2 MILES	3 MILES				1 MILE	1 MILE 2 MILES
POPULATION								
2022 Population - Current Year Estimate	43,923	135,556	328,622			• 1	• ( )	
2027 Population - Five Year Projection	43,974	136,153	334,327					
2022-2027 Annual Population Growth Rate	0.02%	0.09%	0.34%			HS and Associates Degrees	HS and Associates Degrees 9,260	HS and Associates Degrees 9,260 29,657
						Bachelor's Degree or Higher	Bachelor's Degree or Higher 21,026	Bachelor's Degree or Higher 21,026 66,119
HOUSEHOLDS								
2022 Households - Current Year Estimate	18,701	61,426	154,677					
2027 Households - Five Year Projection	18,850	62,118	158,307			· ·		
2022-2027 Annual Household Growth Rate	0.16%	0.22%	0.47%			2022 Vacant Housing Units	2022 Vacant Housing Units 1,707	2022 Vacant Housing Units 1,707 6,068
2022 Average Household Size	2.34	2.18	2.10			2022 Occupied Housing Units	2022 Occupied Housing Units 18,701	<b>2022 Occupied Housing Units</b> 18,701 61,426
						2022 Owner Occupied Housing Units	<b>2022 Owner Occupied Housing Units</b> 5,666	<b>2022 Owner Occupied Housing Units</b> 5,666 22,119
HOUSING INCOME						2022 Renter Occupied Housing Units	<b>2022 Renter Occupied Housing Units</b> 13,035	<b>2022 Renter Occupied Housing Units</b> 13,035 39,307
2022 Average Household Income	\$159,296	\$166,612	\$152,006					
2027 Average Household Income	\$183,933	\$191,033	\$175,780			PLACE OF WORK	PLACE OF WORK	PLACE OF WORK
2022 Median Household Income	\$103,795	\$107,549	\$99,142		ना ।	2022 Businesses	<b>2022 Businesses</b> 6,235	<b>2022 Businesses</b> 6,235 23,264
2027 Median Household Income	\$119,864	\$123,711	\$113,835			2022 Employees	<b>2022 Employees</b> 32,762	<b>2022 Employees</b> 32,762 189,854
2022 Per Capita Income	\$68,325	\$75,700	\$71,499					
	2022 Population - Current Year Estimate 2027 Population - Five Year Projection 2022-2027 Annual Population Growth Rate  HOUSEHOLDS 2022 Households - Current Year Estimate 2027 Households - Five Year Projection 2022-2027 Annual Household Growth Rate 2022 Average Household Size  HOUSING INCOME 2022 Average Household Income 2027 Average Household Income 2027 Median Household Income 2027 Median Household Income	POPULATION  2022 Population - Current Year Estimate 43,923  2027 Population - Five Year Projection 43,974  2022-2027 Annual Population Growth Rate 0.02%  HOUSEHOLDS  2022 Households - Current Year Estimate 18,701  2027 Households - Five Year Projection 18,850  2022-2027 Annual Household Growth Rate 0.16%  2022 Average Household Size 2.34  HOUSING INCOME  2022 Average Household Income \$159,296  2027 Average Household Income \$183,933  2022 Median Household Income \$103,795  2027 Median Household Income \$119,864  2022 Per Capita Income \$68,325	POPULATION           2022 Population - Current Year Estimate         43,923         135,556           2027 Population - Five Year Projection         43,974         136,153           2022-2027 Annual Population Growth Rate         0.02%         0.09%           HOUSEHOLDS           2022 Households - Current Year Estimate         18,701         61,426           2027 Households - Five Year Projection         18,850         62,118           2022-2027 Annual Household Growth Rate         0.16%         0.22%           2022 Average Household Size         2.34         2.18           HOUSING INCOME           2022 Average Household Income         \$159,296         \$166,612           2027 Average Household Income         \$183,933         \$191,033           2022 Median Household Income         \$103,795         \$107,549           2027 Median Household Income         \$119,864         \$123,711           2022 Per Capita Income         \$68,325         \$75,700	POPULATION           2022 Population - Current Year Estimate         43,923         135,556         328,622           2027 Population - Five Year Projection         43,974         136,153         334,327           2022-2027 Annual Population Growth Rate         0.02%         0.09%         0.34%           HOUSEHOLDS           2022 Households - Current Year Estimate         18,701         61,426         154,677           2027 Households - Five Year Projection         18,850         62,118         158,307           2022-2027 Annual Household Growth Rate         0.16%         0.22%         0.47%           2022 Average Household Size         2.34         2.18         2.10           HOUSING INCOME           2022 Average Household Income         \$159,296         \$166,612         \$152,006           2027 Average Household Income         \$183,933         \$191,033         \$175,780           2022 Median Household Income         \$103,795         \$107,549         \$99,142           2027 Median Household Income         \$119,864         \$123,711         \$113,835	POPULATION  2022 Population - Current Year Estimate	## POPULATION  2022 Population - Current Year Estimate	POPULATION   2022 Population - Current Year Estimate   43,923   135,556   328,622   2027 Population - Five Year Projection   43,974   136,153   334,327   HS and Associates Degrees   9,260   Bachelor's Degree or Higher   21,026	POPULATION   2022 Population - Current Year Estimate   43,923   135,556   328,622   2027 Population - Five Year Projection   43,974   136,153   334,327   10,813   2022 Population - Five Year Projection   43,974   136,153   334,327   10,2813   120,222 Population - Five Year Projection   43,974   136,153   334,327   10,2813   120,222 Population 25 and Over   31,787   101,813   120,222 Population 25 and Over   11,825   120,222 Population 25 and Over   120,222 Population 25 and O

### RETAIL / FOOD SPACE FOR LEASE

HEART OF PICO & ROBERTSON

#### 8946 W PICO BLVD, LOS ANGELES, CA



**NEAL GOLUB** 

Lic. 01023733 +1 310 550 2667 Vice President neal.golub@cbre.com RYAN GURMAN

Vice President

Lic 01972081 +1 310 650 7545 ryan.gurman@cbre.com

© 2023 CBRE, Inc. All rights reserved. This information has been obtained from reliable sources but has not been verified for accuracy or completeness. CBRE, Inc. makes no guarantee, representation, or warranty and accepts no responsibility or liability for the accuracy, completeness, or reliability of the information contained herein. You should conduct a careful, independent investigation of the property and verify all information. Any reliance on this information is solely at your own risk. CBRE and the CBRE logo are service marks of CBRE, Inc. All other marks displayed on this document are the property of their respective owners, and the use of such marks does not imply any affiliation with or endorsement of CBRE. Photos herein are the property of their respective owners. Use of these images without the express written consent of the owner is prohibited.

