

113 S DuPont Highway New Castle, DE 19720

FOR LEASE



PROPERTY DESCRIPTION

20,000sf proposed retail development located on the busiest non-interstate intersection in the state of Delaware, Hares Corner & Route 273!

PROPERTY DETAILS

Available: Up to 20,000sf

Lease Rate: Upon Request

• Lot Size: +/-3.50 acres

• **Frontage:** 400' (Route 273)

• Combined traffic counts: 109,313 (Route 273 & Route 13)

Zoning: CR (Commercial Regional) & I (Industrial)

Signalized intersection

Multi-tenant building in the heart of the retail corridor

Multiple access points

Highly populated area with strong demographics

• Nearby retailers include Starbucks, Wawa, Panda Express, Chipotle, Chick-fil-A and many more!

DEMOGRAPHICS (ESRI 2020)	1 MILE	3 MILES	5 MILES
Population	1,972	52,839	142,955
Households	722	20,207	54,061
Families	498	13,309	34,661
Average Household Income	\$68,281	\$76,409	\$76,097
Median Age	38.6	38.1	37.8





113 S DuPont Highway New Castle, DE 19720

13

RETAIL PROPERTY



Up to 20,000sf new retail development; +/-3.5 acres

3,311,000+sf industrial space

Single industrial user– approved 1,000,000sf; +/-56 acres

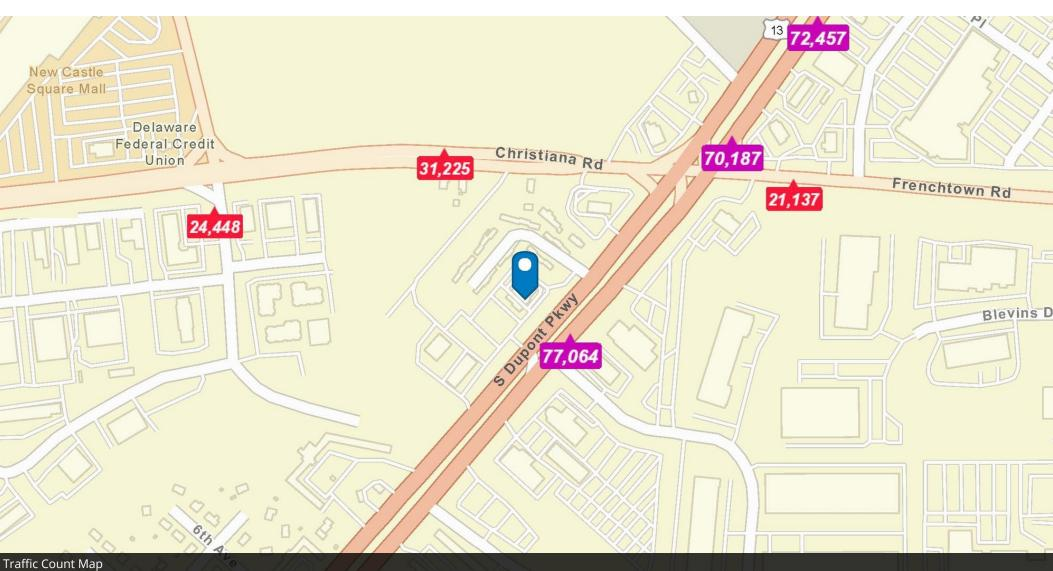




113 S DuPont Highway New Castle, DE 19720

FOR LEASE





For More Information, Contact:

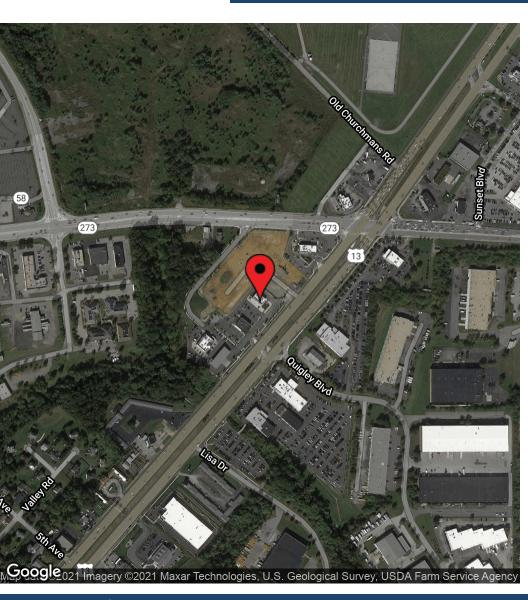
Dan Wham dwham@dsmre.com 302.283.1800 Office 302.249.9744 Cell DSM Commercial

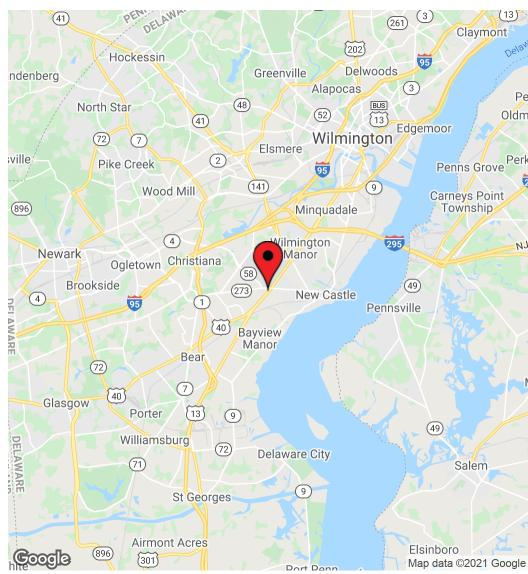
Real Estate Services 3304 Old Capitol Trail Wilmington, DE 19808 dsmre.com



113 S DuPont Highway New Castle, DE 19720







For More Information, Contact:

Dan Wham dwham@dsmre.com 302.283.1800 Office 302.249.9744 Cell

DSM Commercial Real Estate Services 3304 Old Capitol Trail Wilmington, DE 19808

dsmre.com