



AVAILABLE NOW

LEASE RATE Call Ray! He returns phone calls!

NNN

\$13.56

RAY ROSADO, CCIM

Principal 720.209.5546 rrosado@lee-associates.com


PROPERTY DETAILS

- 334 S Broadway has a total of ±3,144 RSF.
- Exceptional visibility with Broadway facing signage.
- Centrally located with easy access to I-25, Santa Fe and Broadway/Alameda Light Rail Station.
- Close proximity to Baker, Wash Park and Platt Park neighborhoods.
- Common area restrooms.
- Private, secured tenant entrance located in back.
- Ample street parking and dedicated offstreet parking available.
- Across the street from 75 Acre Broadway Park development project.





334 SOUTH BROADWAY ±3,144 SF



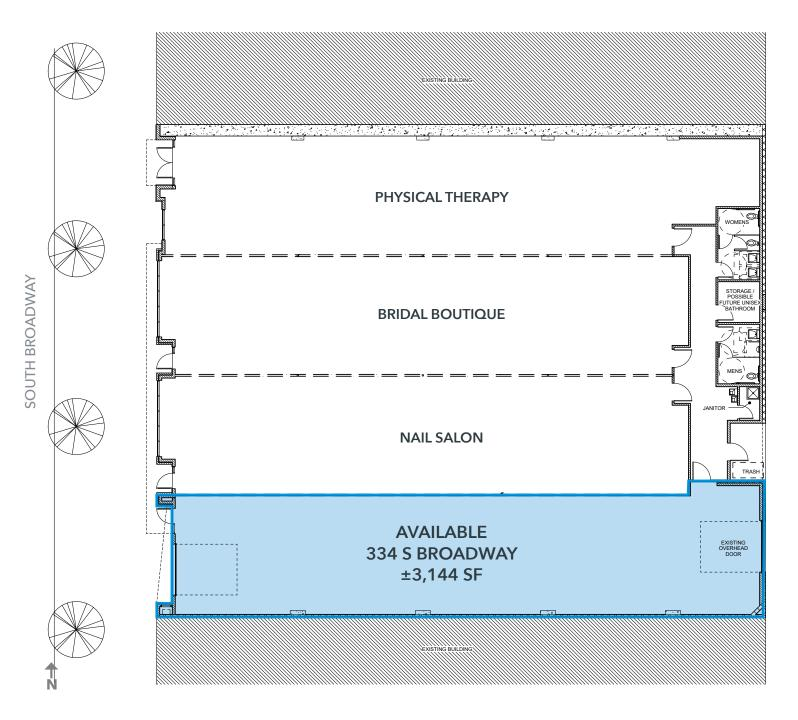
PROPERTY DETAILS

- Dance studio buildout with small reception area and two (2) separate studio rooms.
- Current tenant is still operating so please call broker to set up a showing.
- With overhead door, an outside front patio would be possible.
- Hardwood dance floor and mirrors can remain if preferred.
- Panoramic skylights throughout.
- Rear access to common area restrooms.
- Direct access to the alley with a rear overhead door.

RAY ROSADO, CCIM Principal 720.209.5546 rrosado@lee-associates.com



FLOOR PLAN

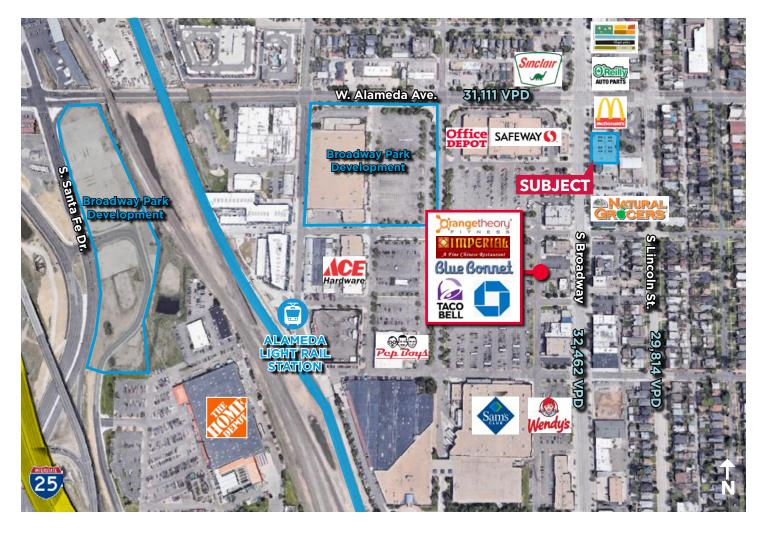


RAY ROSADO, CCIM

Principal 720.209.5546 rrosado@lee-associates.com



AERIAL



| Walk Score | 94 | | |
|----------------|------------|--|--|
| Transit Score | 77 | | |
| Bike Score | 96 | | |
| TRAFFIC COUNTS | | | |
| Along Broadway | 32,462 VPD | | |
| Along Lincoln | 29,814 VPD | | |

RAY ROSADO, CCIM Principal 720.209.5546 rrosado@lee-associates.com

| DEMOGRAPHICS | 2 MILES | 5 MILES | 10 MILES |
|-------------------|-----------|-----------|-----------|
| POPULATION | 78,807 | 470,599 | 1,307,361 |
| AVERAGE HH INCOME | \$106,113 | \$105,630 | \$101,747 |

